
# Northern District Fair 4-H Rabbit Senior Project Record

Project Year
Check those that apply:  Rabbit
Market Rabbit





· · · · · · · · · · · · · · · · · · ·
Rabbit
urrent year:
Record Closed:

\*\*RECORD BOOKS ARE DUE THE FIRST DAY OF FAIR\*\*

#### **OBJECTIVES OF THE RABBIT PROJECT**

- 1. To develop a love for animals and a humane attitude toward them, while experiencing the pride and responsibility of ownership of an animal.
- 2. To gain skills and knowledge in management of a market project.
- 3. To help the Youth member acquire and maintain accurate information on all aspects of the Rabbit Feeding Project, and to record in a timely and organized manner.
- 4. To encourage integrity, honesty, sportsmanship, cooperation, communication, and record keeping throughout the project duration.
- 5. To learn the specifics of breeding, raising, and selecting a market pen from rabbits bred by the member.
- 6. To let the member learn the possibilities of marketing rabbits or cavies for breeding stock, and or contribute to the family table with rabbit meat.

#### **4-H Rabbit Project Guidelines**

- 1. Members should enroll in the fall, even though they may not yet have animals. This will enable members to be well prepared to receive their animals.
- 2. Project records must be started and kept until the end of the project year. The latest date for starting records and for ownership of project animals is May 1 of the current 4-H year. The latest date for ending records is Thursday after Auction.
- 3. Members are encouraged to exhibit their animals at least once during the project year, such as the county fair, area rabbit shows and the state 4-H rabbit show.

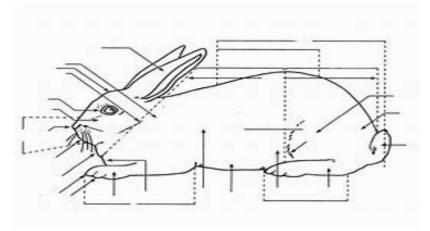
#### 4-H Rabbit Project Showmanship

- 1. All members are strongly encouraged to participate in the showmanship division of the 4-H Rabbit Project.
- 2. Members participating in the market project area are required to participate in Showmanship.
- 3. Exhibitors to be appropriately and neatly groomed/dressed in a long sleeved white shirt or lab coat and black pants.

Page 2 Rev. 3/27/2022

## **All Rabbit Project Members Complete**

Parts of a Rabbit:




1. Ear	6.Nose	11. Rear Leg	16. Mouth
2. Flank	7. Tail	12. Dewlap	17. Chest
3. Hip	8. Foreleg	13. Belly	18. Check
4. Hock	9. Loin	14. Shoulder	19. Rump
5. Neck	10. Foot	15. Rib	20. Eye

### **Market Rabbit Project & Breeding**

Breed of Buck:	Breed of Doe:
Date Bred:	Date Kindled:
How many Kindled:	How many Lived:
Variety (color) of Kits:	

#### **Weight Records Beginning at 3 Weeks of Age**

Date Weighed	Kit #1	Kit #2	Kit #3	Kit #4	Kit #5	Kit #6	Kit #7	Kit #8



Page 3 Rev. 3/27/2022

#### **Beginning Inventory**

An inventory at the start and the close of your rabbit project is a necessary part of your rabbit record. The beginning inventory lists all items on hand at the start of the project (animals and equipment) with their value. Inventory items brought after the project starts will be entered as expenses to the project and in the closing inventory. Beginning inventory values are either (1) the amount paid or (2) the estimated market value in those cases where stock or feed was not purchased but was already on hand.

	Beginning		,	20	_	
Classes	Breed	Varie	ety	Numb	er Avg. \$ Value eac	\$ Total
Sr. Buck						
Sr. Doe						
Int. Buck						
Int. Doe						
Jr. Bucks						
Jr. Doe						
Pre Jr. Kits						
		То	tal value	of anii	mals \$	
<b>Equipment and Faci</b>	ities Inventory					
Kind	List items or	describe	describe Number		\$ Value each	\$ Total
Buildings						
Hutches or holes						
Feeders						
Waterers						
Nest Boxes						
Show Table						
Carriers						
Show supplies						
Other equipment						
Other						
	To	otal value of	equipme	ent and	facilities \$	
Feed Inventory						
Kind	Description	on	Numbe bag		\$ Value each	\$ Total
Ration						
Other/supplements						
		-	T	otal val	ue feed \$	
			Total	invento	ry value \$	

Page 4 Rev. 3/27/2022

#### **Closing Inventory**

An inventory at the start and the close of your rabbit project is necessary part of your rabbit record. The closing inventory lists items on hand at the close3 of the project together with their value. Inventory items bought after the start of the project should be entered in the closing inventory. The closing inventory value is the estimated market value.

	Beginning			_, 20	_		
Classes	Breed	Vari	ety	Num	ber	Avg. \$ Value each	\$ Tota
Sr. Buck							
Sr. Doe							
Int. Buck							
Int. Doe							
Jr. Bucks							
Jr. Doe							
Pre Jr. Kits							
,		To	otal val	ue of an	imal	s \$	
<b>Equipment and Facilit</b>	ies Inventory						
Kind	List items or describe			Number		\$ Value each	\$ Total
Buildings							
Hutches or holes							
Feeders							
Waterers							
Nest Boxes							
Show Table							
Carriers							
Show supplies							
Other equipment							
Other							
	To	otal value o	equip	ment an	d fac	cilities \$	
Feed Inventory							
Kind	Description	on		ber of	\$ V	alue each	\$ Total
Ration							
Other/supplements							
	•			Total va	lue	feed \$	

Page 5 Rev. 3/27/2022

Total inventory value \$\_

#### **Operating Expenses**

#### **Description of Expenses:**

- Feed Account for all feed used in the project
- Supplies Account for all supplies, equipment, building rental, repairs, etc., used with project.
- Veterinary supplies Include any medicines used for control or prevention of disease and services. beginning inventory.
- Miscellaneous expense Include such costs as registration fees, electricity, water, show supplies, and equipment, etc.

Labor expense – Include time spent caring for your 4-H rabbits/cavies, (figure by multiplying the hours you have spent caring for your rabbits from acquisition to fair by the minimum wage)

Date Purchased	Item Purchased	Quantity	Price per Unit	<b>Total Cost</b>
			\$	\$
			\$	\$
			\$	\$
			\$	\$
			\$	\$
			\$	\$
			\$	\$
			\$	\$
			\$	\$
			\$	\$
			\$	\$
			\$	\$
			\$	\$
			\$	\$
			\$	\$
			\$	\$
			\$	\$
			\$	\$
			\$	\$
			\$	\$
			\$	\$
			\$	\$
			\$	\$
			\$	\$
			\$	\$
			\$	\$

If necessary, carry your balance to extra sheets

Total Operating Expenses \$
-----------------------------


Page 6 Rev. 3/27/2022

# **Project Questions**

1.	Name three rabbit condition:	diseases; what part of the body is affected and how to treat each							
	Disease:	Affected part:							
	Treatment:								
	Disease:	Affected part:							
	Treatment:								
	Disease:	Affected part:							
	Treatment:								
2.	How many eyelids	does a rabbit have per eye?							
3.	What are shadow b	What are shadow bars?							
		ed breeds are there?							
5.	How many semi ar	ch breeds are there?							
6.	Are rabbits rodents	? If not, then what are they?							
7.	Are rabbits and har	es different species?							
8.	How many degrees	s of vision does a rabbit have?							
9.	List 3 permanent d	List 3 permanent disqualifications?							
	1								
10		her breeds besides your own?							
11	Who developed yo	ur breed of rabbit?							
		weights for your breed?							
		r weights for your breed?							
		trio?							
		make good meat rabbits, why or why not?							



# Diseases & Conditions Word Search



Abscesses
Broken back
Coccidiosis
Conjunctivitis
Dead tail
Ear canker
Ear mites
Enteritis

Fur mites
Hairballs
Mastitis
Orchitis
Pasteurella
Ring worm
Screw tail
Snuffles

Vent disease Vitamin deficiency Weepy eye Wolf teeth Wry neck Wry tail

Rabbit Tutor®



#### **PROJECT STORY**

Tell us about your project. It could be something funny that happened, an interesting experience, or anything you want to tell us about your rabbit project this year.

#### **PROJECT PICTURES**

Include at least one picture from the START of your project and one from the END of your project. You may attach ONE additional page for pictures if you want.

Page 10 Rev. 3/27/2022

Page	Description	Point Possible	Your Points
Front	Cover Sheet	5	
	All Information is neat and complete; Youth and Adult signatures are complete		
3	Parts of a Rabbit	5	
	All Information is neat and complete		
3	Market Rabbit Project and Breeding	10	
	Record is neat and complete		
3	Weight records	10	
	Record is neat and complete		
4	Beginning Inventory	5	
	All questions answered neatly and completely with totals		
5	Closing Inventory	5	
	All questions answered neatly and completely with totals		
6	Operating Expenses		
	All questions answered neatly and completely with totals		
7	Diseases and Conditions		
	All questions answered neatly and completely		
8	Project Questions		
	All questions answered neatly and completely		
9	Project Story and Pictures	10	
	Answers to questions are neat, correct, and written in complete sentences		
	****Addendum Page****	10	
	Will be given at fair for auction and due Noon on Thursday		
ALL	Quality		
	Records are in appropriate binding, in good condition, and answers are neatly written in ink in complete sentences.		
TOTAL		100	

Comments	<u>Total Points</u>
	A – 90 100
	B – 70 89
Record Book Judge:	C – 10 69