To Do To Go: Kids

Try a new To Do To Go activity each month!



Make a Rock Sculpture!

sno-isle.org/kids

Let your imagination go wild with this unique activity.

- 1. Find a rock explore the outdoors and find a rock that will fit in your hand.
- 2. Wrap one end of the pipe cleaners around your rock so that the other end stands up and away from the rock.
- 3. Wrap beads, buttons, feathers and whatever else you find to the pipe cleaners.
- 4. Get creative! Wrap other wire or string around the rock. Add other items that you find.

NOV.2020

Your sculpture can change over time! Take apart the pieces and recreate a new design.


We've provided pipe cleaners and beads – you provide your imagination and extras!

READ MORE about it and check out the awesome books on the back!


SNO-ISLE LIBRARIES




Look! Look! Look! at Sculpture by Nancy Elizabeth Wallace




The Jumbo Book of Outdoor Art by Irene Luxbacher




Sandy's Circus: A Story About Alexander Calder by Tanya Lee Stone




The Art Book for Children by Amanda Renshaw




Scribble Stones by Diane Alber



Science and Craft Projects With Rocks and Soil by Ruth Owen



Cool Outdoor Arts & Crafts: Great Things to Do in the Great Outdoors by Alex Kuskowski



Art and How It Works: An Introduction to Art for Children by Ann Kay



Rockin' Crafts: Everything You Need to Become a Rockpainting Craft Star! by Diana Fisher



Now Make This: 24 DIY Projects by Designers for Kids