


High Precision Surface and Form Grinders

FSG Series

Precise. Dependable. Affordable.

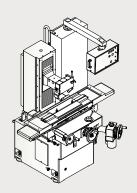




We shape your ideas.™

Precise. Dependable. Affordable.

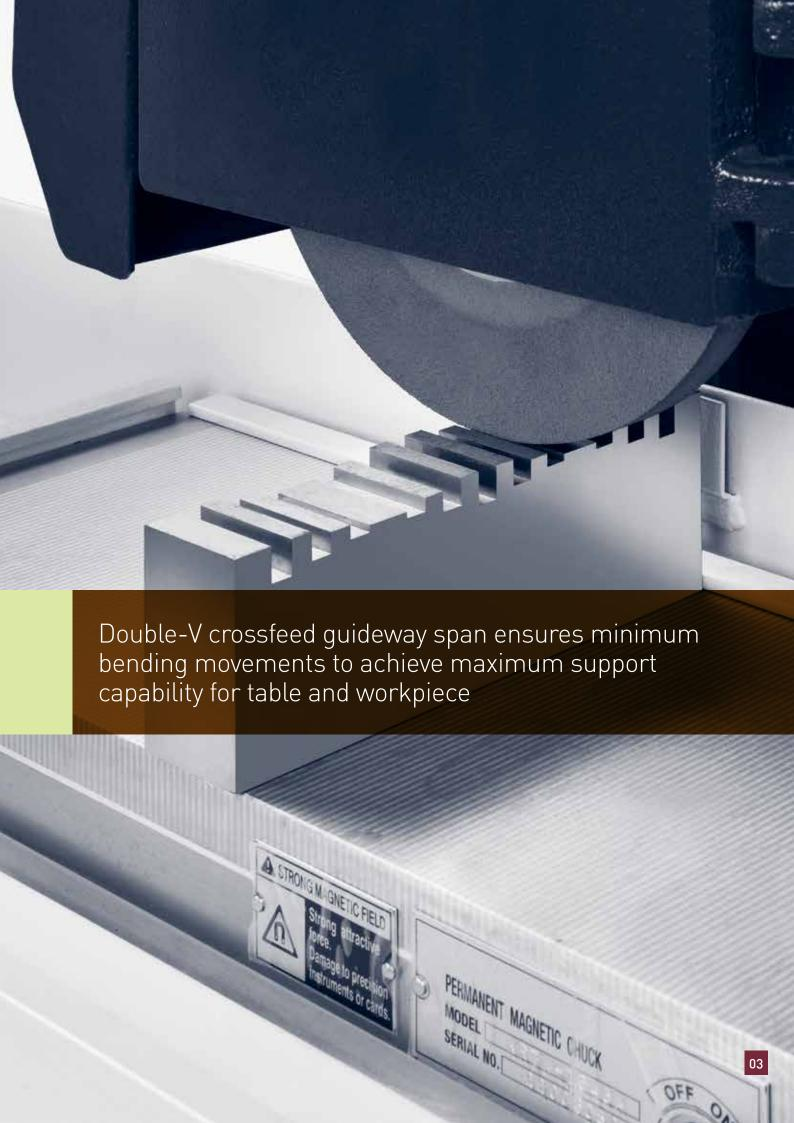
These words describe the core benefits behind the design of our FSG Series of manual surface and form grinding machines. They set the standards required by the automotive, mining, aerospace and job shop industries in order to meet current and future market needs.



This series is built for ease of operation and provides long-lasting, dependable performance requiring little to no service. The series is capable of producing "mirror" finishes on highly accurate workpieces due to machine construction features and the specially designed spindle directly coupled with a V3 motor. The machine's assembly, comprised of heavy-duty slide rails, single-piece base casting and hardened wheel-head guideways, results in a solid, rigid structure that minimizes vibration, movement and displacement.

Chevalier's user-friendly grinding machines come with a wide range of optional accessories that are available for various types of grinding requirements. And to ensure the affordable and reliable FSG-Series machines continue to operate efficiently for years to come, we back them with our no-nonsense standards and legendary service for reliable performance.





FSG-612SP / FSG-618SP / FSG-818SP Manual Grinders

Key features and benefits

- For this high-precision series, table traverses on linear ball bearings and D2 (SKD11) hardened ground guideways.
- Machine-base slideways are laminated with Turcite-B coating and are hand-scraped along with an automatic intermittent lubrication system ensuring high accuracy and longer life of slideways.
- Ergonomically designed vertical handwheel is at waist level.
- Spindle is supported by four Class 7 (P4) super-precision angular contact ball bearings, that are preloaded and assembled ensuring superior water resistance, grinding accuracy and surface finish.
- Low-friction slideways incorporated with an automatic intermittent lubrication system ensure high accuracy and longer life of slideways.

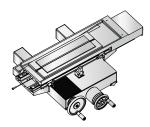


The FSG-818SP is shown with optional accessories.

Machine Construction

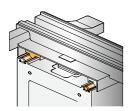
Table quideways


Table is driven by steel wire and traverses on hardened and ground guideways with steel ball bearings that have been accurately sieved. This provides smooth, accurate and efficient table movement.



Durable slideways

Machine-base slideways are laminated with a Turcite-B coating and are precisely hand-scraped. Low-friction slideways feature an automatic intermittent lubrication system to ensure high accuracy and longer life of slideways.

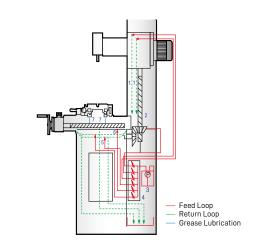




Automatic lubrication system

Provides lube oil to saddle, column ways, crossfeed and elevating leadscrews. The system minimizes the wear caused by negligent operations, ensuring the machine's accuracy and extending its life (3 cc/30 min).

- 1. Column slideways
- 2. Elevating leadscrew
- 3. Lubricator
- 4. Oil distributor
- 5. Machine base double-V slideways
- 6. Crossfeed leadscrew
- 7. Table guideways with ball bearings lubricated by grease



High-precision, cartridge-type spindle

Supported by four Class 7 (P4) super-precision angular-contact ball bearings, which are accurately measured, selected, preloaded and assembled to ensure superior water resistance, longevity grinding accuracy and surface finish. The labyrinth seal-type structure is designed to offer better water-resistance.



Wheelhead and column

The column casting is cross-ribbed for extra rigidity. The elevating guideways of the wheelhead and column are hardened/ground. The sliding surfaces of the wheelhead are laminated with Turcite-B, providing accuracy of downfeed and machine longevity.



Indexing table handwheel

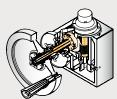
Can be indexed to a comfortable position to enhance the ease of table traverse.



Elevating micro-feed device

Utilizes a worm and worm gear for vertical feeds in increments of 0.001 mm (0.00005"). The micro-feed device is engaged by turning the lever clockwise, which also locks the handwheel to prevent any danger caused by accidentally touching the handwheel.





Accuracy

Parallelism of upper and lower sides of the workpiece within 0.002 mm (0.0001")

- Material: SAE1045 (S45C), HRC45
- Workpiece size: Ø25.4 x 25.4 mm (Ø1"x1")
- Dressing depth: 0.01 ~ 0.02 mm (0.0004" ~ 0.00079")
- Grinding depth per stroke: 0.001 ~ 0.005 mm (0.00005" ~ 0.0002")
- Room temperature: 20 ~ 25°C (68~77°F)
- Grinding wheel: KINIK PSA 46H (or same spec.)
- Grinding wheel size: Ø205 x 12.7 x Ø31.75 mm (Ø8" x 0.5" x Ø1.3")



Surface finish better than or equal to Rmax 0.3S (3 micro inch AA)

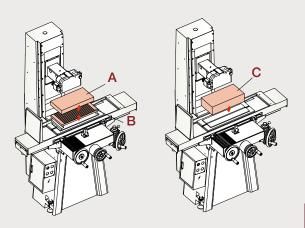
- Material: D2 (SKD11), HRC60
- Workpiece size:100 x 100 mm (3.9" x 3.9")
- Dressing depth: 0.01 mm (0.0004")
- Grinding depth per stroke: 0.001 mm (0.00005")
- Room temperature: 20 ~ 25°C (68~77°F)
- Grinding wheel: ELBE 89A60-2I11V26
- Grinding wheel size: Ø205 x 12.7 x Ø31.75 mm (Ø8" x 0.5" x Ø1.3")



Loading capacity

Item	FSG-612SP	FSG-618SP	FSG-818SP
A	130 kg	180 kg	215 kg
	(286 lbs.)	(396 lbs.)	(473 lbs.)
В	20 kg	30 kg	35 kg
	(44 lbs.)	(66 lbs.)	(77 lbs.)
С	150 kg	210kg	250 kg
	(330 lbs.)	(462 lbs.)	(551 lbs.)

Suggested maximum table loads: A = Workpiece B = Chuck C = A+B



FSG-618M Manual Grinder FSG-2A618 Semi Automatic Grinder

Key features and benefits

- This high-precision surface grinder has been specially developed to help manufactures with a wide range of needs.
- The tool cabinet in the machine base is specially designed for operator's convenience (618M).
- The interlock between electrical cabinet door and power supply is established to ensure safe operation.
- The maximum distance from the table surface to the spindle centerline is 450 mm (17.7"), which provides more clearance for grinding.
- The manual grinders feature spring-loaded-type table travel stops that dampen the over-travel caused by abnormal operations (618M).
- The optimum span of double-V crossfeed guideways is designed based on bending movement, kinematics and supporting force.
- All essential castings are high-grade cast iron, stress-relieved by annealing, to eliminate internal stress. With the impressive stiffness and stability of its castings, this machine is suitable for both precision surface grinding and form grinding.



The FSG-2A618 is shown with optional accessories.

Machine Construction

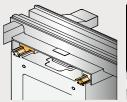
High-precision, cartridge-type spindle


Supported by four Class 7 (P4) super-precision angular-contact ball bearings, which are accurately measured, selected, pre-loaded and assembled in a temperature-controlled room to ensure superior grinding accuracy and surface finish. The labyrinth seal-type structure is designed to offer better water resistance, enhancing the longevity of the spindle bearings.



Durable slideways

Machine-base slideways are laminated with a Turcite-B coating and precisely hand scraped. The low-friction slideways, incorporated with an automatic forced lubrication system, ensure high-accuracy and longer way life.

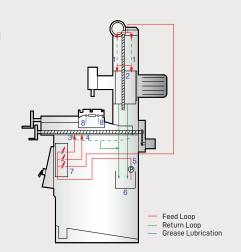




Automatic lubrication system

Provides lube oil to saddle, column ways, crossfeed and elevating leadscrews. And also minimizes the wear caused by negligent operations, ensuring the machine's accuracy and extending its life (3 cc/30 min).

- 1. Column slideways
- 2. Elevating leadscrew
- 3. Crossfeed leadscrew
- 4. Machine base double-V slideways
- 5. Pump
- 6. Lubricator
- 7. Oil distributor
- 8. Table guideways with grease-lubricated ball bearings



Indexing table handwheel

Can be adjusted to a comfortable position to enhance the ease of table traverse.

Table reversing mechanism

The high-precision guideway includes accurately-chosen steel balls for quick and smooth movement. The 2A618 machines are driven by a specially designed hydraulic system; the table's transmission mechanism achieves high accuracy and high efficiency.

Travel-ends limit switch (FSG-618M)

Continuous-loop, wire-reinforced cog timing belt drives the table. Operator obtains higher grinding efficiency with an easily set table stroke for each workpiece, which has been accurately sieved for smooth, efficient table movement. This results in less grinding time and higher- grinding efficiency.

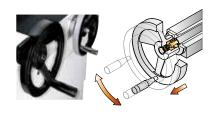
Electronic non-contact table reverser (FSG-2A618)

Operator easily sets table stroke for each workpiece, which has been accurately sieved for smooth, efficient table movement. This results in less grinding time and higher grinding efficiency.

Loading capacity

Item	FSG-618M	FSG-2A618
A	180 kg (396 lbs.)
В	30 kg (66 lbs.)
С	210 kg (462 lbs.)


Suggested maximum table loads: A = Workpiece B = Chuck C = A+B

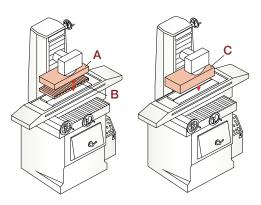












Series is capable of producing "mirror" finishes on highly accurate workpieces due to machine construction features and the specially designed spindle



FSG-2A818 Semi Automatic Grinder FSG-3A818 Automatic Grinder

Key features and benefits

- This series has been specially developed and improved to continuously offer reliable high-performance precision surface grinding.
- An interlock is placed between the electrical cabinet door and the power supply as an added safety feature.
- The maximum distance from table surface to spindle centerline is 450 mm (17.7"), which provides more clearance for grinding.
- The Double-V crossfeed guideway span has been designed by applying kinematics to calibrate for minimum bending moments, thus achieving maximum support capability for table and workpiece.
- All essential castings are made of a high-grade cast iron that is stress relieved by annealing, ensuring the greatest stability and rigidity with low stress.



with optional accessories.

With the electronic non-contact reverser, operator can easily set suitable table stroke for each workpiece to save grinding time and obtain higher grinding efficiency

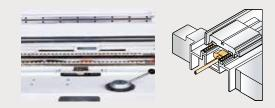
High-precision, cartridge-type spindle

Supported by four Class 7 (P4) super-precision angular-contact ball bearings, which have been accurately measured, selected, pre-loaded and assembled in a temperature-controlled room to ensure better grinding accuracy and surface finish. The labyrinth seal-type structure is designed to offer better water resistance, enhancing the longevity of the spindle bearings.



Table reversing mechanism

The high-precision guideway includes accurately chosen steel balls for quick and smooth movement. The machine is driven by a specially designed hydraulic system; the table's transmission mechanism achieves high accuracy and high efficiency.



Travel-ends limit switch

With the electronic non-contact reverser, operator can easily set suitable table stroke for each workpiece to save grinding time and obtain higher grinding efficiency, providing smooth, accurate and efficient table movement.



Durable slideways

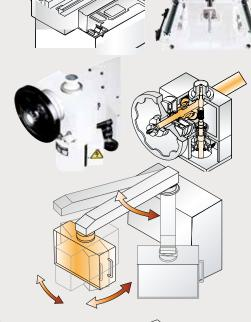
Machine base slideways are laminated with Turcite-B coating and precisely hand scraped. The low-friction slideways, featuring an automatic forced lubrication system, ensure high-accuracy and longer way life.

Elevating micro-feed device (FSG-3A818)

The elevating system is equipped with a precision micro-feed device for precise positioning of the Y-axis, and this device consists a worm and worm gear. The minimum automatic downfeed increment can be selected as 0.002 mm (0.0001") or 0.004 mm (0.0002").



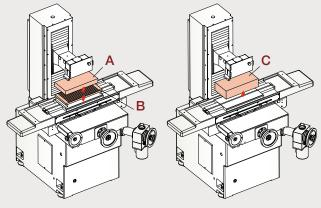
Can be adjusted to a comfortable position for operator. All switches, indicators, lamps, LEDs and displays are ergonomically designed for easy operation.



Loading capacity

Item	FSG-2A818	FSG-3A818
A	215 kg l	[473 lbs.]
В	35 kg l	[77 lbs.]
С	250 kg l	[551 lbs.]

Suggested maximum table loads: A = Workpiece B = Chuck C = A+B



FSG-2A1224 Semi Automatic Grinder FSG-3A1224 Automatic Grinder

Key features and benefits

- This series has been specially developed and improved in order to continuously offer reliable high-performance precision surface grinding.
- The Double-V crossfeed guideway span has been designed applying kinematics to calibrate minimum bending movements to achieve maximum support for table and workpiece.
- All high-grade cast iron is stress-relieved by annealing to ensure superior stability and rigidity and high-precision surface grinding.
- The table travel for each workpiece can be easily set by using the electronic non-contact reverser, which saves grinding time and delivers higher grinding efficiency.



The FSG-3A1224 is shown with optional accessories.



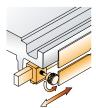
High-precision, cartridge-type spindle

Supported by four Class 7 (P4) super-precision angular-contact ball bearings, which have been accurately measured, selected and pre-loaded and assembled in a temperature-controlled room to ensure better grinding accuracy and surface finish. The labyrinth seal type structure is designed to offer better water resistance, enhancing the longevity of the spindle bearings.



Travel-ends limit switch

Using the electronic non-contact reverser, operator can easily set suitable table stroke for each workpiece to save grinding time and obtain higher grinding efficiency. The proximity switches are properly covered for operator's safety.




Durable slideways

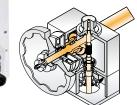
Machine base slideways are laminated with a Turcite-B coating and precisely hand scraped. The low-friction slideways feature an automatic forced lubrication system, ensures high-accuracy and longer way life.



Elevating micro-feed device (FSG-3A1224)

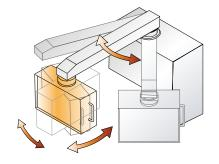
The elevating system is equipped with a precision micro-feed device for precise positioning of the Y-axis, and this device consists a worm and worm gear. The minimum automatic downfeed increment can be selected as 0.002 mm (0.0001") or 0.004 mm (0.0002").





Control station (FSG-3A1224)

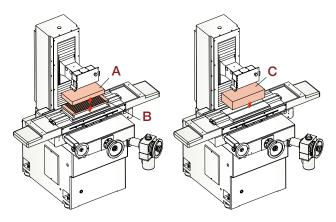
Can be adjusted to a comfortable position for operator. All switches, indicators, lamps, LEDs and displays are ergonomically designed for easy operation.



Loading capacity

Item	FSG-2A1224	FSG-3A1224
Α	314 kg l	(692 lbs.)
В	106 kg l	[233 lbs.]
С	420 kg l	[925 lbs.]

Suggested maximum table loads: A = Workpiece B = Chuck C = A+B

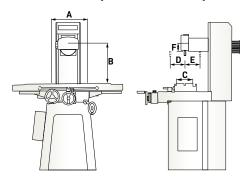


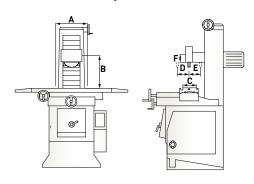
Max. Working Space

Units: mm (")

FSG-612SP / FSG-618SP / FSG-818SP

FSG-618M / FSG-2A618

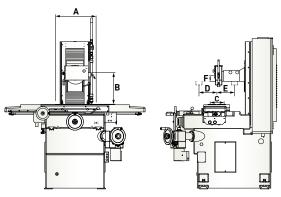




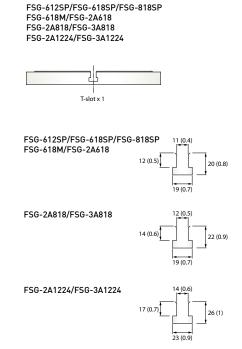
Item	Α	В	С	D	Ε	F
FSG-612SP	330 (13.0)	500 (19.7)	150 (6.0)	95 (3.7)	85 (3.3)	50 (2.0)
FSG-618SP	480 (18.9)	500 (19.7)	150 (6.0)	95 (3.7)	85 (3.3)	50 (2.0)
FSG-818SP	480 (18.9)	500 (19.7)	200 (8.0)	110 (4.3)	110 (4.3)	50 (2.0)
FSG-618M	460 (18.1)	450 (17.7)	150 (6.0)	95 (3.7)	85 (3.3)	50 (2.0)
FSG-2A618	460 (18.1)	450 (17.7)	150 (6.0)	95 (3.7)	85 (3.3)	50 (2.0)

FSG-2A818 / FSG-3A818 / FSG-2A1224 / FSG-3A1224

Table and T-slots Dimension

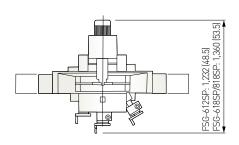


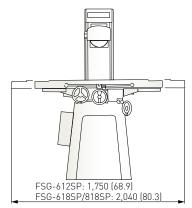
Item	FSG-2A818 FSG-3A818	FSG-2A1224 FSG-3A1224
А	460 (18.1)	610 (24.0)
В	450 (17.7)	600 (23.6)
С	200 (8.0)	305 (12.0)
D	115 (4.5)	178 (7.0)
Е	110 (4.3)	177 (7.0)
F	54 (2.1)	83 (3.3)



Machine Dimensions

FSG-612SP/FSG-618SP/ FSG-818SP



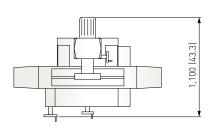


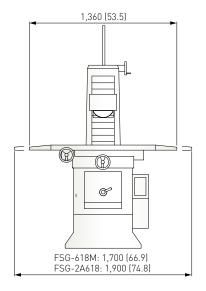


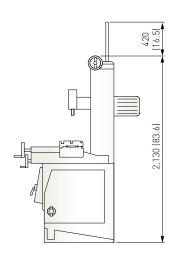
Machine Dimensions

Units: mm (")

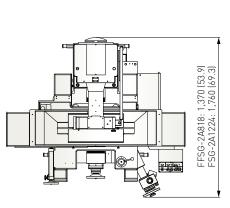
FSG-618M / FSG-2A618

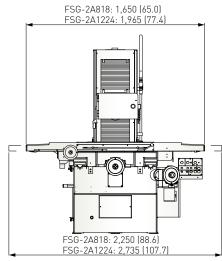


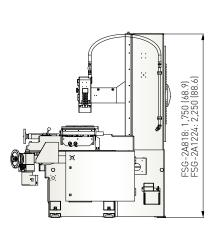




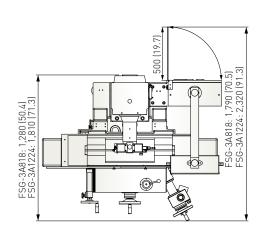
FSG-2A818 / FSG-2A1224

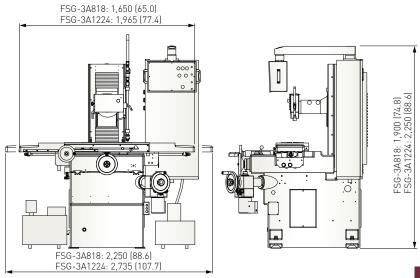






FSG-3A818 / FSG-3A1224





Optional Accessories



Halogen / lamp

B01-0101 (618M*, 2A618*, 612SP, 618SP, 818SP)

B01-0601 (3A818*)

B01-0901 (2A818) (12V / 20W)

LED lamp

B01-0104 (618M, 2A618, 612SP, 618SP, 818SP) B01-0905 (2A / 3A818)



Inclinable permanent magnetic chuck

B09-0104 (2A618, 612SP) 100 x 175 mm (3.9" x 6.9") B09-0105 (618M, 2A618, 618SP, 818SP, 2A / 3A818) 150 x 300 mm (5.9" x 11.8")



Halogen lamp

B01-0903 (2A/3A1224) (12 V/50 W) LED lamp

B01-0906 (2A/3A1224)



Electromagnetic chuck*

B09-0605 (612SP) **B09-0608** (612SP) (fine pole) 150 x 300 mm (5.9" x 11.8") B09-0106 (618M, 2A618, 618SP) 150 x 450 mm (5.9" x 17.7") **B09-06071** 110V (2A/3A818) 200 x 450 mm (7.9" x 17.7") **B09-0609** (618SP) (fine pole) 150 x 450 mm (5.9" x 17.7") B09-0607 (818SP) **B09-0610** (818SP) (fine pole)

200 x 450 mm (7.9" x 17.7") 300 x 600 mm (11.7" x 23.6")

* To order chuck control is required.



Diamond dresser

0.1 Carat

Diamond dresser

618M*, 2A618*, 3A818*)

B03-0102 (618M, 2A618) 0.5 Carat B03-0401 (2A/3A818, 2A/3A1224) 1.0 Carat B03-0601 (2A / 3A818, 612SP, 618SP, 818SP) 1.0 Carat

B03-0101 (618M, 2A618, 618SP*, 818SP*,



Single face dresser

B13-0301 (618M, 2A/3A818, 2A/3A1224)



Inclinable electromagnetic chuck*

B09-0601 (618M, 2A618) 150 x 450 mm (5.9" x 17.7") **B09-1101** [612SP] 100 x 175 mm (3.9" x 6.9") **B09-0107** (618SP, 818SP) 150 x 300 mm (5.9" x 11.7") **B09-09011** 100 V (2A / 3A818) 200 x 300 mm (5.9" x 11.7")

* To order chuck control is required.



Wheel flange

B05-0101 (618M, 2A618, 612SP, 618SP, 818SP, 2A / 3A818) Suitable for Ø205 x 12.7~19 x Ø31.75 mm $(08" \times 0.5" \sim 0.7" \times 01.3")$ grinding wheel



Wheel flange

B05-0401 (2A/3A1224) B05-0404 (2A / 3A1224) Suitable for Ø355 x 50 x Ø127 mm



B07-01011

Diameter of the punch: 4~25 mm $(0.16"\sim1.0")$

 $(\emptyset14" \times 2" \times \emptyset5")$ grinding wheel

Length of the punch: over 22 mm (0.9")



Chuck controller

(with variable holding power and auto demagnetizer)

B23-0106 (618M, 2A618, 612SP, 618SP, 818SP)

Input: 110 V AC Output: 0~90 V DC



Punch former



Chuck controller

B23-0401 (3A818, 3A1224 CE machines

and 2A618, 2A818, 2A1224) Input: 135 V AC

Output: 115 V DC



Permanent magnetic chuck

B09-0102 (618M, 2A618, 618SP) 150 x 450 mm (5.9" x 17.7") B09-0103 (2A/3A818, 818SP) 200 x 450 mm (7.9" x 17.7") B09-0101 (612SP) 150 x 300 mm (5.9" x 11.8") B09-0602 (612SP) (fine pole) 150 x 300 mm (5.9" x 11.8")

B09-0110 (618M, 618SP) (fine pole) 150 x 450 mm (5.9" x 17.7")

B09-0604 (2A / 3A818, 818SP) (fine pole) 200 x 450 mm (7.9" x 17.7")

Chuck controller

B23-0602 (3A818, 3A1224)

Input: 135 V AC Output: 110 V DC

with variable holding power control and auto demagnetizer (for CE machines,

please choose B23-0401).



Precision vise

B11-0101 50 x 76 mm (2" x 3") **B11-0102** 63 x 100 mm (2.5" x 3.9") **B11-0103** 76 x 100 mm (3" x 3.9") **B11-0104** 89 x 127 mm (3.5" x 5")

B11-0105 100 x 127 mm (3.9" x 5")



Parallel dressing attachment

(Manual)

B13-0101 (618M, 2A618)

B13-1101 (612SP, 618SP, 818SP)

B13-0603 [2A / 3A818]

Suitable for Ø205 mm (Ø8") grinding wheel

B13-0902 (2A / 3A1224) Max. OD: Ø355 mm (Ø14.0")

Min. OD: Ø235 mm (Ø9.3")



Parallel dressing attachment

(Hydraulic crossfeed, manual downfeed)

B13-04011 (2A/3A1224)

Max. OD: Ø355 mm (Ø14.0")

Min. OD: Ø235 mm (Ø9.3")



Parallel dressing attachment

[Hvdraulic crossfeed, manual downfeed]

B13-0601 (2A / 3A818)

Suitable for Ø205 mm (Ø8") grinding wheel



Rapid elevation with micro downfeed device

(Standard on 3A series) B39-0901 (2A818, 2A1224)

Motor: 0.19 kW (1/4 HP)

Micro feed: Per revolution 0.2 mm (0.01")

Per graduation 0.002 mm (0.0001")



Micro crossfeed device

B39-1101 (612SP, 618SP, 818SP) Per revolution 0.1 mm (0.005")

Per graduation 0.001 mm (0.00005")



Rapid elevation device

B39-1102 (612SP, 618SP, 818SP)

Motor: 0.19 kW (1/4 HP)

Speed: 175 mm/min (8.75 ipm) - 60Hz

Speed: 145 mm/min (7.25 ipm) - 50Hz



Grinding wheel

(for mirror surface grinding)

5115-00630804

(89A60-2I11V26) (612SP, 618SP, 818SP)



Single side water baffle **B19-0906** (2A / 3A818)

Double side water baffle

B19-0910 (2A / 3A1224)



Splash guard

(with nozzle for coolant system)

B19-0102 (618M, 2A618*)

B19-0909 (2A / 3A818*)

B19-1101 (612SP)

B19-1102 (618SP, 818SP)

B19-0907 (2A/3A1224*)

*U.S.A. sold as standard accessory.



Balancing stand with bubble

B15-0102

(618M, 2A618, 612SP, 618SP, 818SP,

2A/3A818)

Suitable for Ø205 mm (Ø8.0") grinding



Balancing stand

(roller type) B15-0601

Suitable for Ø205~355 mm (Ø8.0"~14.0")

grinding wheel



Balancing stand with leveling bubble

B15-0301 (2A / 3A1224)

Max. OD: Ø355 mm (Ø14.0")

Max. width: 50 mm (2.0")



Universal wheel guard for side

forming

B41-0106 (618M, 2A618)

B41-1101 (612SP, 618SP, 818SP) **B41-09011** (2A / 3A818)

Suitable for: Ø205 mm (Ø8") grinding

wheel



Micro downfeed device

(Standard on 3A series)

B39-0902 [2A818, 2A1224]

Micro feed: Per revolution 0.2 mm (0.01") Per graduation 0.002 mm (0.0001")



Coolant system

B17-0110

Volume: 42 L

Pump: 1/8 HP

Coolant capacity: 20 L/min

Space: 530 x 360 mm (20.9" x 14.2")

Height: 500 mm (19.7")



Coolant system with double filter B17-0901

Volume: 95 L; Pump: 1/8 HP

Coolant capacity: 20 L/min

Space: 660 x 480 mm (26.0" x 18.9")

Height: 610 mm (24.0")



Coolant system with manual paper feeding device

(with 1 roll of paper)

B17-0107

Volume: 85 L; Pump: 1/8 HP

Coolant capacity: 20 L/min

Space: 550 x 1,000 mm (21.7" x 39.4")

Height: 775 mm (30.5")

Optional Accessories



Coolant system with automatic paper feeding device

(with 1 roll of paper) B17-0301 (2A / 3A1224)

Volume: 120 L

Paper feeding motor: 25 W

Pump: 1/8 HP

Space: 1,450 x 620 mm (57.1" x 24.4")

Height: 760 mm (29.9")



Combination coolant and dust suction unit with magnetic separator*

B17-0106

Volume: 34 L Pump: 1/8 HP

Coolant Capacity: 20 L/min Separator Capacity: 20 L/min Space: 628 x 790 mm (24.7" x 31.1")

Height: 680 mm (26.8")



Coolant system with automatic paper feeding device and magnetic separator

(with 1 roll of paper) B17-0302

Volume: 120 L Paper feeding motor: 25 W Pump: 1/8 HP

Coolant capacity: 20 L/min Separator capacity: 40 L/min Space: 1,450 x 620 mm (57.1" x 24.4")

Height: 760 mm (29.9")



Combination coolant and dust suction unit* B17-0101

Volume: 34 L Pump: 1/8 HP

Coolant capacity: 20 L/min Space: 398 x 798 mm (15.7" x 31.4")

Height: 680 mm (26.8")



Coolant system with magnetic separator

B17-0105

Volume: 50 L Pump: 1/8 HP

Coolant capacity: 20 L/min Separator capacity: 20 L/min Space: 655 x 520 mm (25.8" x 20.5")

Height: 730 mm (28.7")



Dust collector* B17-0102

Suction motor: 1/2 HP, 2 P Space: 470 x 500 mm (18.5" x 19.7")

Height: 585 mm (23.0")

*When purchasing a vacuum cleaner accessory, the dust suction cover is sold separately.

The system minimizes the wear caused by negligent operations, ensuring the machine's accuracy and extending its life



Accessories Standard accessories

• Standard Accessories

Item	FSG-612SP	FSG-618SP	FSG-818SP	FSG-618M	FSG-2A618	FSG-2A818	FSG-3A818	FSG-2A1224	FSG-3A1224
Wheel flanges	•	•	•	•	•	•	•	•	•
Grinding wheel	•	•	•	•	•	•	•	•	•
Leveling pads	•	•	•	•	•	•	•	•	•
Wheel fixing bolt set								•	•
Wheel fixing nut	•	•	•	•	•	•	•		
Balancing arbor	•	•	•	•	•	•	•	•	•
Fixing bolt	•	•	•	•	•	•	•	•	•
Lock nut	•	•	•	•	•	•	•	•	•
Leveling bolt set	•	•	•	•	•	•	•	•	•
Plug	•	•	•	•	•	•	•	•	•
Lifting rod		•	•	•	•	•	•	•	•
Lifting bolt	•	•	•	•	•				
Tool box	•	•	•	•	•	•	•	•	•
Cross screwdriver						•	•	•	•
Slotted screwdriver						•	•	•	•
Hex. wrench set	•	•	•	•	•	•	•	•	•
Wheel wrench	•	•	•	•	•	•	•	•	•
Hook wrench	•	•	•	•	•	•	•		

Specifications

Item	Description	FSG-612SP	FSG-618SP	FSG-818SP	
	Max. grinding length-longitudinal	350 mm (13.8")	500 mm	(19.7")	
Congoity	Max. grinding width-crosswise	170 mr	m (6.7")	220 mm (8.7")	
Capacity	Distance between table to spindle centerline		500 mm (19.7")		
	Max. table load	150 kg (330 lbs.)	210 kg (462 lbs.)	250 kg (551 lbs.)	
	Table size	150 x 330 mm (6.0" x 13.0")	150 x 480 mm (6.0" x 18.9")	200 x 480 mm (8.0" x 18.9")	
Table	Max. travel	360 mm (14.2")	520 mm	(22.5")	
	Table speed (varible)		-		
	Feed speed		-		
	Auto. transverse movement		-		
	Max. automatic travel		-		
Transverse movement (Z)	Max. manual travel	195 mm (7.7")	220 mm	n (8.7")	
	Handwheel per revolution		5 mm (0.2")		
	Handwheel per graduation		0.02 mm (0.001")		
	Micro feed		Optional 0.001 mm (0.00005")		
	Automatic infeed		-		
	Handwheel per revolution		1 mm (0.05")		
Wheelhead	Handwheel per graduation		0.005 mm (0.0001")		
elevation (Y)	Rapid travel (approx.)		Optional 330 mm/min (13 ipm)		
	Micro feed per revolution		0.02 mm (0.001")		
	Micro feed per graduation		0.001 mm (0.00005")		
Spindle	Spindle speed		60 Hz 3,450 rpm / 50 Hz 2,850 rpm		
Spiriate	Spindle motor		1.5 kW (2 HP)		
	Axis motors (Z)		-		
Motors	Axis motors (Y)		Optional 0.19 kW		
	Hydraulic motor		-		
Wheel dimension	OD x Width x Bore		Ø205 x 12.7 x Ø31.75 mm (Ø8" x 0.5" x Ø1.3")		
Power	Power required		2 kVA		
Machine	Floor space (W x D x H)	1,750 x 1,232 x 1,870 mm (68.9" x 48.5" x 73.6")	2,040 x 1,360 (80.3" x 53.		
dimensions	Net weight	900 kg (1,980 lbs.)	950 kg (2,090 lbs.)	1,050 kg (2,310 lbs.)	

FSG-618M FSG-2A618	FSG-2A818 FSG-3A818		FSG-2A1224	FSG-3A1224	
480 mm (18.9")	480 mm (18.9")		630 mm (24.8")		
170 mm (6.7")	220 mm (8.7")		355 mm (14.0")		
450 mm (17.7")	450 mm (17.7")	600 mm (23.6")		
210 kg (462 lbs.)	250 kg (55	i1 lbs.)	420 kg (925 lbs.)		
150 x 460 mm (6.0" x 18.1")	200 x 460 mm (8.0" x 18.1")		305 x 610 mm (12.0" x 24.0")		
520 mm (20.5") 500 mm (19.7")	500 mm (19.7")	650 mm	(25.6")	
– 5~ 25 m/min (16 ~ 82 fpm)		5~ 25 m/min	'min (16 ~ 82 fpm)		
– 960 mm/min (37 ipm)	960 mm/min	(37 ipm)	1,100 mm/mi	in (43 ipm)	
- 0.4 ~6 mm (0.02" ~ 0.24")	0.4 ~6 mm (0.0	2" ~ 0.24")	1 ~12 mm (0.0	04" ~ 0.47")	
– 170 mm (6.7")	225 mm ((8.9")	355 mm	(14.0")	
185 mm (7.3")	235 mm ((9.3")	365 mm	(14.4")	
3 mm (0.1")		4 mm	n (0.2")	3.2")	
0.01 mm (0.005") 0.02 mm (0.001")		0.02 mn	n (0.001")		
-			_		
-	- 0.002 ~ 0.04 mm (0.0001" ~ 0.002")		-	0.002 ~ 0.04 mm (0.0001" ~0.002")	
1 mm (0.05")	2 mm (0.1")				
0.005 mm (0.0001")	0.01 mm		m (0.005")		
-	Optional 330 mm/min (13 ipm) 330 mm/min (13 ipm)		Optional 330 mm/min (13 ipm)	330 mm/min (13 ipm)	
-	Optional 0.2 mm (0.1") 0.2 mm (0.1")		Optional 0.2 mm (0.1")	0.2 mm (0.1")	
-	Optional 0.002 mm (0.0001") 0.002 mm (0.0001")		Optional 0.002 mm (0.0001")	0.002 mm (0.0001")	
	60Hz 3,450 rpm / 50Hz 2,850 rpm				
1.5 kW (2 HP)	1.5 kW (2 HP)		3.7 kW (5 HP)		
-		40 W			
-	Optional 0.19 kW	0.19 kW	Optional 0.19 kW	0.19 kW	
– 0.75 kW	0.75 k	W	1.5 kW		
Ø205 x 12.7 x Ø31.75 mm (Ø8" x 0.5" x Ø1.3")	Ø205 x 12.7 x Ø (Ø8" x 0.5")		Ø355 x 50 x Ø127 mm (Ø14" x 2" x Ø5")		
2 kVA 3 kVA	5 kVA	4	9 kV	/A	
1,700 x 1,100 x 2,550 mm 1,900 x 1,100 x 2,550 mm	2,250 x 1,370 x 1,750 mm 2,250 x 1,790 x 1,900 mm (88.6" x 73.9" x 68.9") (88.6" x 70.5" x 74.8")		2,735 x 1,760 x 2,250 mm	2,735 x 2,320 x 2,250 mm	
(66.9" x 43.3" x 100.4") (74.8" x 43.3" x 100.4")	(88.6" x 53.9" x 68.9")	(88.6" x 70.5" x 74.8")	(107.7" x 69.3" x 88.6")	(107.7" x 91.3" x 88.6")	



Grinding Machines

SMART Grinding Machines

Turning Machines

Milling Machines



We shape your ideas.™

Headquarters FALCON MACHINE TOOLS CO., LTD. No. 34, Hsing Kong Road, Shang Kang, Chang Hua **TAIWAN 50971**

Tel: +886 4 799 1126 Fax: +886 4 798 0011

www.chevalier.com.tw overseas@chevalier.com.tw U.S.A. Headquarters CHEVALIER MACHINERY INC. 9925 Tabor Place, Santa Fe Springs, CA 90670 U.S.A. Tel: (562) 903 1929 Fax: (562) 903 3959

