


Lightweight, non-rusting composite utility tank.

FLEXCON FLU lightweight composite utility tank is designed to stand up to years of tough service in the field. Unique 3 piece tank construction and integrally bonded connections, combined with a heavy duty molded ABS base assure maximum durability. Yet it weighs roughly half as much as a steel tank and it won't rust.

FLU composite utility tank, lightweight but packs a powerful punch!






Top connection with stainless steel reinforcement ring is encapsulated in a precision omolded dome to withstand the harshest environments.

Reinforced with durable, continuous strand fiberglass and sealed with weather-resistant epoxy resin.



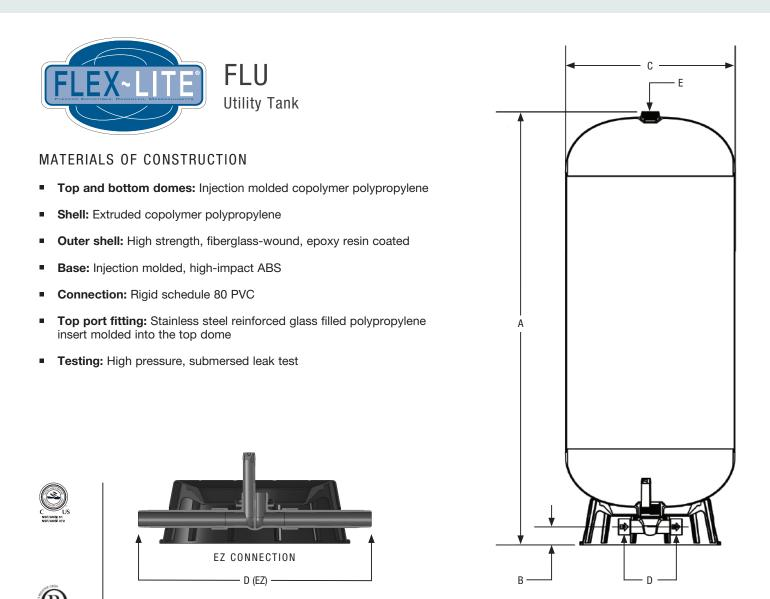
Precision injection molded domes for uniform wall thickness and consistently engineered dome profiles.

Rugged base engineered to withstand maximum loads and extreme environmental conditions.



Now available with the new EZ connection.





COMPOSITE FLU TANK DIMENSIONS

Ż

WATER SYSTEMS COUNCIL

Model	Model (EZ) Connection	Total Tank Volume		A Height		B Floor to CL		C Diameter		D Socket glue	D (EZ) Threaded	· ·		
		gal	liters	in	cm	in	cm	in	cm		connection		lbs	kg
FLU 30	FLU 30 EZ	30	114	42.5	108.0	1.75	4.4	16.5	41.8	1 1/4" schd-80	1 1/4" npt	1 1/4"	23.0	10.4
FLU 40	FLU 40 EZ	40	151	53.4	135.6	1.75	4.4	16.5	41.8	1 1/4" schd-80	1 1/4" npt	1 1/4"	31.0	14.1
FLU 40 S	FLU 40 S EZ	40	151	35.9	91.1	2.25	5.7	21.4	54.2	1 1/4" schd-80	1 1/4" npt	1 1/4"	33.1	15.0
FLU 80	FLU 80 EZ	80	303	64.1	162.8	2.25	5.7	21.4	54.2	1 1/4" schd-80	1 1/4" npt	1 1/4"	60.0	27.0
FLU 120	FLU 120 EZ	120	454	71.5	181.6	2.25	5.7	24.2	61.4	1 1/4" schd-80	1 1/4" npt	1 1/4"	83.5	38.0

Maximum working pressure 125 psig. Maximum working temperature, internal & external 120° F.

