

THE MUD STOPS HERE. REUSABLE CONSTRUCTION ENTRANCE






BLACKWATER SITEWORK SUPPLY

PERFORMANCE & BENEFITS

FODS Reusable Construction Entrances outperform traditional rock and geofabric stabilized construction entrances, and can be installed in under 30 minutes and configured to any entrance detail.

Our Trackout Control Mats were engineered to deform tires as vehicles pass over, without damage to the tire. Rows of staggered pyramids effectively dislodge sediment, stone and debris. The debris is collected into the base of each mat and will not come in contact with the tires of subsequent vehicles. As a rockless system, it mitigates the hazards of aggregate being lodged in vehicle tires and transported into traffic. FODS improves environmental compliance by reducing construction site track out onto roadways.



FODS VS TRADITIONAL SCE

FODS Reusable Construction Entrances:

- a Avoid labor and time intensive processes for each project
- a Mats are engineered for reusability and ease of use
- a Mats handle over 1,000,000 passes of an 80,000 lb vehicle
- a Mats have a lifespan of 10+ years

Traditional Construction Entrances:

- x Require 80-100 tons of rock to build
- x Entrance fills with mud and must be refreshed by hauling in additional stone
- x All contaminated waste must be sent to a landfill afterwards



NUMBER OF TRUCKS USED
PER ENTRANCE
INSTALLATION & REMOVAL



Passenger vehicles easily traverse the FODS System



Mats are simple to stack and transport from worksite to worksite



MULTI-TERRAIN:



Mats can be installed and anchored to any substrate





INSTALL IN

30

MINUTES



CRUSH RATING

2.8

MILLION IBS.



LIFE SPAN

10+

YEARS

INDUSTRIES



Energy & Natural Resources



Residential & Mixed Use

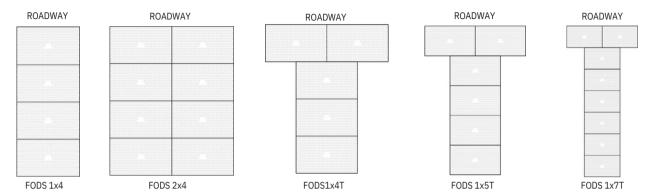


Highway, Bridge & Heavy Civil



Aviation & FOD Prevention

VERSATILE MAT LAYOUTS



CLEANING & MAINTENANCE

To ensure maximum system performance, FODS mats should be inspected and maintained as necessary. Mats should be cleaned once voids between the pyramids fill up with 2.5 inches of sediment above the base of the mat. Cleaning methods vary depending on soil type and available equipment.

Cleaning Methods:


- •FODS Shovel
- •Skid-Steer Broom Attachment (enclosed broom for dust control)
- •Street Sweeper (requires adjustable bristle head)
- •Pressure Washer (must have ability to contain water)
- •Water Truck (must have ability to contain water)



Buildup Before



After Cleaning



Cleaning Direction



FODS Shovel





BLACKWATER SITEWORK SUPPLY

REUSABLE CONSTRUCTION ENTRANCE 205 N BAY ST. BUNNELL, FL 32110



100% Recyclable HDPE

WWW.BLACKWATERSS.COM

ORDERS@BLACKWATERSS.COM