LT1

TALL LINEAR GAS FIREPLACE



pertained BON VOYAGE floor-sport floor-spo

LT1's V-Class burner delivers our most outstanding radiant fire yet.

Valor

Radiant Gas Fireplaces

THE SCIENCE OF WARMTHTM

Since 1890, the Valor family has been pioneering radiant heat technology that generates constant, comfortable warmth within your home.

RADIANT HEAT

We put radiant heat into every fire, the most comfortable warmth we know. You can feel it.

REALISTIC LOGS

High definition, low mass fiber ceramic logs heat up and glow quickly, radiating warmth.

HEATSHIFT™

Select the finish you want, knowing that your artwork, TV and construction materials stay cooler and protected.

SAFETY

Our fires are put through rigorous safety testing in our in-house CSA approved lab.



CONVECTIVE HEAT

Convective heat is the secondary heat our fireplaces produce, redistributed thanks to HeatShift.

ENHANCED FLAME

Our V-Class burners create realistic, soothing flames and ambient glowing embers that radiate heat better than ever.

EFFICIENCY


Radiant heat and zone heating technology are up to 30% more efficient than central forced air systems.

ADJUSTABLE HEAT

Valor 10 remote control adjusts flame for constant, even warmth without having to cycle the fire on and off.

CERAMIC GLASS

Durable and robust ceramic glass improves radiant performance.





BIRCH

1 FIRE BEDS

Select a fire bed that suits your decor and personal style. Which fire bed will you enjoy most?

See videos of the LT1 fireplaces on our website: valorfireplaces.com/lt1





DRIFTWOOD



ROCK AND SHALE



SPLITWOOD



MURANO GLASS





2 LINERS

Selecting a liner is an important choice, particularly in the LT1 fireplace where the liners feature prominently.


Visit a Valor dealer to see a sample in person or visit <u>valorfireplaces.com</u>

FLUTED BLACK





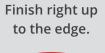
PLAIN BLACK



REFLECTIVE GLASS









LIGHT ON

Sits flush with wall and fireplace screen.




Enjoy a bright fireplace all year long with the LT1's overhead lighting feature—with the fire on or off. Looks great in the summer!

LIGHT OFF

Covers rough wall edges.

1" ADJUSTABLE TRIM (2575LFB)





Fireplace screen frame sits proud of wall.

3 TRIM


The LT1 offers two types of framing: the Clean Install kit and the 1" Adjustable Trim. Ask your Valor dealer which trim will work best with your renovation.

CLEAN INSTALL KIT

The Clean Install kits allows you to tile or finish right up to a clean edge of the fireplace. The fireplace screen frame sits inside the edge and flush with the CIK and wall.

1" ADJUSTABLE TRIM

This trim covers 1" of your wall finish and is adjustable to accommodate various depths of finishes. The fireplace screen frame sits proud of the trim and wall.



ENERGY EFFICIENCY

At Valor we use recognized
Canadian and US government
testing methods to determine our
energy efficiencies, and ensure our
products perform in your home
as rated. All our fireplaces are
available as natural gas or propane.

| LT1 | NG | LP |
|-------------|-------|-------|
| EnergGuide | 70% | 70% |
| High | 34000 | 34000 |
| Low | 20000 | 22000 |
| Max Output* | 24446 | 24446 |

Find out more about Valor's energy efficiency: valorfireplaces.com/efficiency



* EnerGuide ratings and outputs have been determined without a fan/blower, using the CSA P.4.1-15 test method. Certified to ANSI Z21.88/CSA 2.33 Vented Gas Fireplace Heater American National Standard. CGA-2.17-91 Gas Fired Appliances for use at High Altitudes.



HEATSHIFT

Find out more online:



IMPROVES PERFORMANCE

Harnessing convective warmth, up to 60% of fireplace heat rises and flows through HeatShift and back into the room. The remaining radiant heat emanates from the fireplace, keeping you warm.

KEEPS WALL COOLER

Pioneered by Valor, our unique HeatShift System naturally circulates up to 125 cubic feet of convective heat per minute through hidden ducts and back into the room—avoiding surface areas above the fireplace.

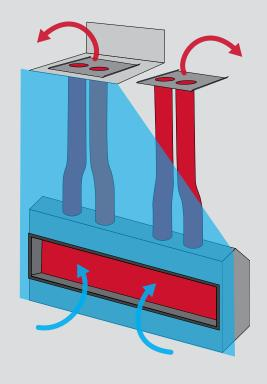
HEATSHIFT IS REQUIRED WITH THE LT1.

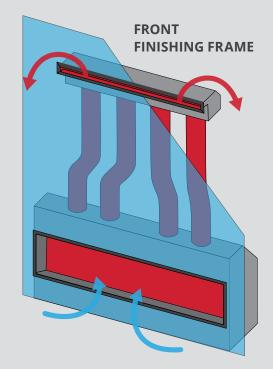
Choose from three HeatShift options, including front, side and top (hidden) outlet positions:

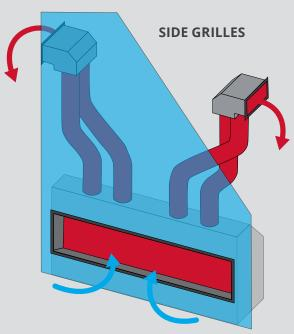
- The front finishing frame comes in three lengths: 30", 38" and 48".
- The side grilles offers a redirect of the heat to different areas of the room.
- The valance is discretely hidden near the top of the wall—architectural in style.

Whatever your choice, we have a HeatShift solution for you.

TOP HIDDEN VALANCE







NO ELECTRICITY REQUIRED

Heatshift circulates heat naturally using gravity and Valor product ingenuity—no need for a fan or electricity. No power—not a problem for a Valor.

DESIGN FLEXIBILITY

Run standard finishing materials right up to the fireplace surround, including drywall, wood, tile and stone. Install mantels lower than usual at a one-to-one ratio of depth to height from the fireplace surround.

CONSTRUCTION MADE EASY

Unlike many competing products, Valor fully ducts
HeatShift for clean, safe air quality. HeatShift is built and designed in North America for North American homes, meeting building code requirements.



VALOR 10: REMOTE

Standard with the LT1, the Valor 10 interactive remote control has up-to-the-moment information on the state of your fireplace—such as temperature and other customizable settings. To find out more, go to valorfireplaces.com/remote

Learn more about our remotes:





VALOR 10: APP

The Valor 10 remote pairs with the Valor 10 App so you can control your fireplace with your smartphone. To find out more, go to valorfireplaces.com/valor10

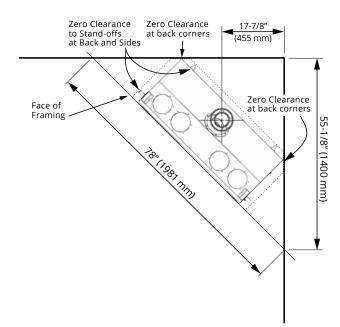


DIMENSIONS

19-7/8" [505 mm]

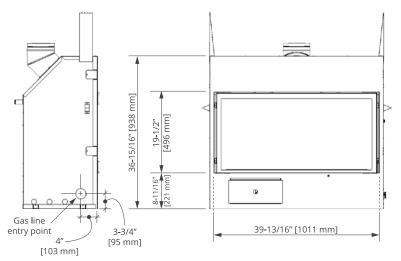
TOP VIEW 42" [1067 mm] Center of vent

CORNER VIEW

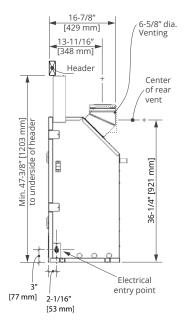


LEFT VIEW FRONT VIEW

8-3/4" [222 mm]







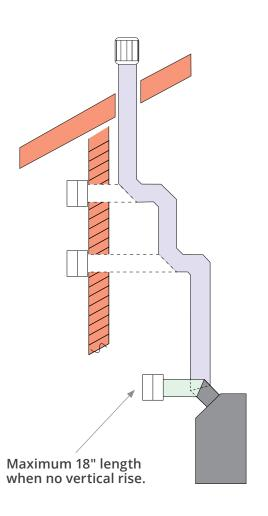
ALWAYS REFER TO THE INSTALLATION MANUAL FOR COMPLETE INSTRUCTIONS.



OWNER



INSTALLER



OPTIONS

LT1 DIRECT VENT ENGINE

| Natural Gas | 2500KN |
|-------------|--------|
| Propane | 2500KP |

1 FIRE BEDS

| Birch | 1505BLKV2 |
|----------------|-----------|
| Splitwood | 1505SWKV2 |
| Driftwood | 1505DWKV2 |
| Rock and Shale | 1514RSS |
| Murano Glass | 1500DGM |

2 LINERS

| Plain Black | 2560PBL |
|------------------|---------|
| Fluted Black | 2515FBL |
| Reflective Glass | 2525RGL |

3 TRIM

| Clean Install Kit | 2530CIK |
|-------------------|---------|
| Finishing Trim | 2575LFB |

HEATSHIFT (required)

| Included with LT1 | LDK6 |
|---|--------------|
| Choose from options below: | |
| 48" Plenum + optional white Finishing Frame | LDK1 + LDK2 |
| 38" Plenum + optional white Finishing Frame | LDK4 + LDK5 |
| 30" Plenum + optional white Finishing Frame | LDK9 + LDK10 |
| 14" Plenum (2), including white Grilles | LDK3 |
| Top hidden valance | LDK7 |

OPTIONAL

| WiFi kit | GV60WIFI |
|------------------------------------|----------|
| Outdoor Conversion Kit | GV60CKO |
| Colinear Adapter | 1156CLA |
| Remote Blower (LDK1 and LDK4 only) | 1270RBK |

△ WARNING

This product can expose you to chemicals including Benzene, which is known to the State of California to cause cancer and birth defects or other reproductive harm.

For more information go to www.P65Warnings.ca.gov

Designed and manufactured by Miles Industries Ltd. 2023 Copyright Miles Industries Ltd. 2023









