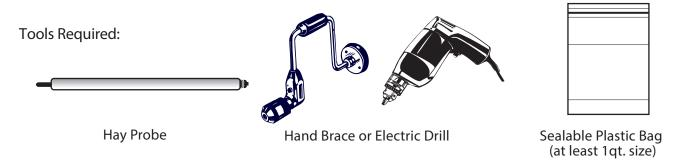


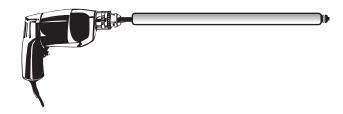
Equi-Analytical Procedure for Sampling Hay




Step 1: Properly label plastic sample bags.



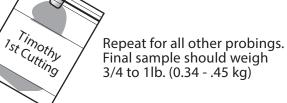
Connect Probe to the Brace or Drill. Step 2:



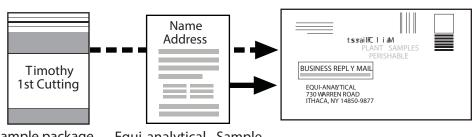
Step 3: For a truly represent ative sample, randomly select 12 - 20 bales to probe.



Step 5: After a bale is probed, separate the probe from the drill and plunge the core sample into the plastic bag.



Complete the paperwork and send the sample package to the lab. Mail to: Equi-analytical Step 6: 730 W arren Road, Ithaca, NY 14850 USA



Sample package Equi-analytical Sample Information Sheet