

DEPARTMENT OF REGULATORY AND ECONOMIC RESOURCES (RER) BOARD AND CODE ADMINISTRATION DIVISION

MIAMI-DADE COUNTY PRODUCT CONTROL SECTION

11805 SW 26 Street, Room 208 Miami, Florida 33175-2474 T (786) 315-2590 F (786) 315-2599 www.miamidade.gov/econom

NOTICE OF ACCEPTANCE (NOA)

Value Metal Corporation 426 NW 9th Avenue Homestead, FL 33030

SCOPE:

This NOA is being issued under the applicable rules and regulations governing the use of construction materials. The documentation submitted has been reviewed and accepted by Miami-Dade County RER - Product Control Section to be used in Miami-Dade County and other areas, where allowed by the Authority Having Jurisdiction (AHJ).

This NOA shall not be valid after the expiration date stated below. The Miami-Dade County Product Control Section (in Miami-Dade County) and/or the AHJ (in areas other than Miami-Dade County) reserve the right to have this product or material tested for quality assurance purposes. If this product or material fails to perform in the accepted manner, the manufacturer will incur the expense of such testing and the AHJ may immediately revoke, modify, or suspend the use of such product or material within their jurisdiction. RER reserves the right to revoke this acceptance if it is determined by Miami-Dade County Product Control Section that this product or material fails to meet the requirements of the applicable building code.

This product is approved as described herein and has been designed to comply with the Florida Building Code including the High Velocity Hurricane Zone of the Florida Building Code.

DESCRIPTION: Englert Series 2000 - 0.032in Aluminum Roof Panel over wood

LABELING: Each unit shall bear a permanent label with the manufacturer's name or logo, city, state and following statement: "Miami-Dade County Product Control Approved", unless otherwise noted herein.

RENEWAL of this NOA shall be considered after a renewal application has been filed and there has been no change in the applicable building code negatively affecting the performance of this product.

TERMINATION of this NOA will occur after the expiration date or if there has been a revision or change in the materials, use, and/or manufacture of the product or process. Misuse of this NOA as an endorsement of any product, for sales, advertising or any other purposes shall automatically terminate this NOA. Failure to comply with any section of this NOA shall be cause for termination and removal of NOA.

ADVERTISEMENT: The NOA number preceded by the words Miami-Dade County, Florida, and followed by the expiration date may be displayed in advertising literature. If any portion of the NOA is displayed, then it shall be done in its entirety.

INSPECTION: A copy of this entire NOA shall be provided to the user by the manufacturer or its distributors and shall be available for inspection at the job site at the request of the Building Official.

This NOA consists of pages 1 through 7.

The submitted documentation was reviewed by Freddy Semino





NOA No.: 21-0105.03 Expiration Date: 03/25/26 Approval Date: 03/25/21 Page 1 of 7

ROOFING ASSEMBLY APPROVAL:

Category: Roofing

Sub-Category: Non-Structural Metal Roofing

Material: Aluminum
Deck Type: Wood

Maximum Design Pressure See Table A and B herein

TRADE NAMES OF PRODUCTS MANUFACTURED OR LABELED BY APPLICANT:

| <u>Product</u> | <u>Dimensions</u> | Test Specifications | Product <u>Description</u> |
|------------------|--|----------------------------|--|
| Series 2000 | 1 = various $w = 18$ Thickness 0.032" Min yield strength: 17 ksi – 20 ksi. (see assemblies herein) | TAS 110 TAS 125 | Aluminum, preformed, standing seam panels. |
| Series 2000 Clip | min. 0.048" 3½" long x 1³/4" high | TAS 114 | Corrosion resistant, formed, steel clips for metal panel installation. |
| Trim Pieces | 1 = varies w = varies Thickness 0.032" | TAS 110 | Standard flashing and trim pieces. Manufactured for each panel width. |

EVIDENCE SUBMITTED:

| Test Agency | Test Identifier | Test Name/Report | <u>Date</u> |
|-----------------------------|------------------------|------------------|-------------|
| Architectural Testing, Inc. | 01-32796.01 | TAS 100 | 09/01/98 |
| | 92992.01-109-18 | TAS 125 | 07/16/10 |
| | B8193.02-109-18-r1 | TAS 125 | 10/16/12 |



NOA No.: 21-0105.03 Expiration Date: 03/25/26 Approval Date: 03/25/21

Page 2 of 7

APPROVED ASSEMBLIES:

System A: Englert Series 2000 – 0.032" Aluminum Panel – 17 ksi Yield Strength

Deck Type: Wood, Non-Insulated

Deck Description: New Construction ¹⁹/₃₂" or greater plywood or wood plank.

Slope Range: 2": 12" or greater

Maximum Uplift See Table A below

Pressure:

Deck Attachment: In accordance with applicable Building Code, but in no case shall it be less than 8d annular

ring shank nails spaced 6" o.c. In reroofing, where the deck is less than $^{19}/_{32}$ " thick (Minimum $^{15}/_{32}$ "). The above attachment method must be in addition to existing

attachment.

Underlayment: Minimum underlayment shall be an ASTM D 226 Type II installed with a minimum 4"

side-laps and 6" end-laps. Underlayment shall be fastened with corrosion resistant tin-caps and 11/4" annular ring-shank nails, spaced 6" o.c. at all laps and two staggered rows 12" o.c. in the field of the roll. Or, any Miami-Dade County Product Control Approved

underlayment having a current NOA.

Fire Barrier Board: Any approved fire barrier having a current NOA. Refer to a current fire directory listing for

fire ratings of this roofing system assembly as well as the location of the fire barrier within

the assembly. See Limitation # 1.

Valleys: Valley construction shall be in compliance with Roofing Application Standard RAS 133

and with Englert's current published installation instructions.

Metal Panels and Accessories:

Install the "Series 2000 – 0.032" Aluminum Panel – 17 ksi Yield Strength Panel "and accessories in compliance with the current published installation instructions and details in Englert's Installation Manual. Flashings, penetrations, valley construction and other details

shall be constructed in compliance with Roofing Application Standard RAS 133.

Panels shall be installed with galvanize steel clips ($3\frac{1}{2}$ " long x 2 $\frac{1}{2}$ " wide x $1\frac{3}{4}$ " tall), attached to substrate with (2) two corrosion resistant #10-16 self-tapping pancake screws of sufficient length to penetrate through the sheathing a minimum of $\frac{3}{16}$ ". Clip fastening shall start 3" from panel end and shall be at maximum spacing as described below in **Table A**.

| TABLE A MAXIMUM DESIGN PRESSURES | | | | | |
|------------------------------------|------------|-----------------------------------|--|--|--|
| Roof Areas | Field | Perimeter and Corner ¹ | | | |
| Maximum Design Pressures | -82.50 psf | -97.50 psf | | | |
| Maximum Clip Spacing | 18" o.c. | 12" o.c. | | | |
| Extrapolation shall not be allowed | · | | | | |



NOA No.: 21-0105.03 Expiration Date: 03/25/26 Approval Date: 03/25/21 Page 3 of 7 System B: Englert Series 2000 0.032" Aluminum Panel – 20 ksi Yield Strength

Deck Type: Wood, Non-Insulated

Deck Description: New Construction $^{19}/_{32}$ " or greater plywood or wood plank.

Slope Range: 2": 12" or greater

Maximum Uplift See Table B below

Pressure:

Deck Attachment: In accordance with applicable Building Code, but in no case shall it be less than 8d annular

ring shank nails spaced 6" o.c. In reroofing, where the deck is less than $^{19}/_{32}$ " thick (Minimum $^{15}/_{32}$ "). The above attachment method must be in addition to existing

attachment.

Underlayment: Minimum underlayment shall be an ASTM D 226 Type II installed with a minimum 4"

side-laps and 6" end-laps. Underlayment shall be fastened with corrosion resistant tin-caps and 11/4" annular ring-shank nails, spaced 6" o.c. at all laps and two staggered rows 12" o.c. in the field of the roll. Or, any Miami-Dade County Product Control Approved

underlayment having a current NOA.

Fire Barrier Board: Any approved fire barrier having a current NOA. Refer to a current fire directory listing for

fire ratings of this roofing system assembly as well as the location of the fire barrier within

the assembly. See Limitation # 1.

Valleys: Valley construction shall be in compliance with Roofing Application Standard RAS 133

and with Englert's current published installation instructions.

Metal Panels and Accessories:

Install the "Series 2000 0.032" Aluminum Panel – **20 ksi Yield Strength** Panel" and accessories in compliance with the current published installation instructions and details in Englert's Installation Manual. Flashings, penetrations, valley construction and other details

shall be constructed in compliance with Roofing Application Standard RAS 133.

Panels shall be installed with galvanize steel clips ($3\frac{1}{2}$ " long x 2 $\frac{1}{2}$ " wide x $1\frac{3}{4}$ " tall), attached to substrate with (2) two corrosion resistant #10-16 self-tapping pancake screws of sufficient length to penetrate through the sheathing a minimum of $\frac{3}{16}$ ". Clip fastening shall start 3" from panel end and shall be at maximum spacing as described below in **Table B**.

| TABLE B MAXIMUM DESIGN PRESSURES | | | | |
|---------------------------------------|-------------|-----------------------------------|--|--|
| Roof Areas | Field | Perimeter and Corner ¹ | | |
| Maximum Design Pressures | -123.75 psf | -180.00 psf | | |
| Maximum Clip Spacing | 12" o.c. | 6" o.c. | | |
| 2. Extrapolation shall not be allowed | _ | | | |



NOA No.: 21-0105.03 Expiration Date: 03/25/26 Approval Date: 03/25/21 Page 4 of 7

System Limitations

- 1. Fire classification is not part of this acceptance; refer to a current Approved Roofing Materials Directory for fire ratings of this product.
- 2. The maximum designed pressure listed herein shall be applicable to all roof pressure zones (i.e. field, perimeters, and corners). Neither rational analysis, nor extrapolation shall be permitted for enhanced fastening at enhanced pressure zones (i.e. perimeters, extended corners and corners).
- Panels may be rolls formed in continuous lengths from eave to ridge. Maximum lengths shall be as described in 3. Roofing Application Standard RAS 133
- All panels shall be permanently labeled with the manufacturer's name and/or logo, and the following statement: 4. "Miami-Dade County Product Control Approved" or with the Miami-Dade County Product Control Seal as seen below. All clips shall be permanently labeled with the manufacturer's name and/or logo, and/or model.



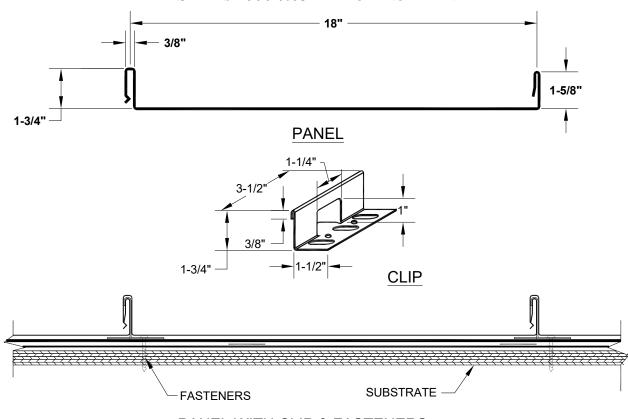
- 5. All products listed herein shall have a quality assurance audit in accordance with the Florida Building Code and Rule 61G20-3 of the Florida Administrative Code.
- Panels may be jobsite roll formed with machine model #('s) 5710316 & 7231017 from Englert Inc. 6.



NOA No.: 21-0105.03 **Expiration Date: 03/25/26** Approval Date: 03/25/21

Page 5 of 7

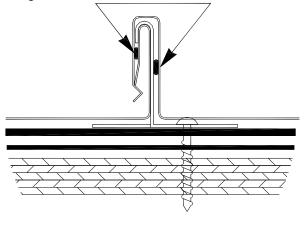
PROFILE DRAWING SERIES 2000 0.032" ALUMINUM PANEL



PANEL WITH CLIP & FASTENERS

Permiter and Corner Condition Only:

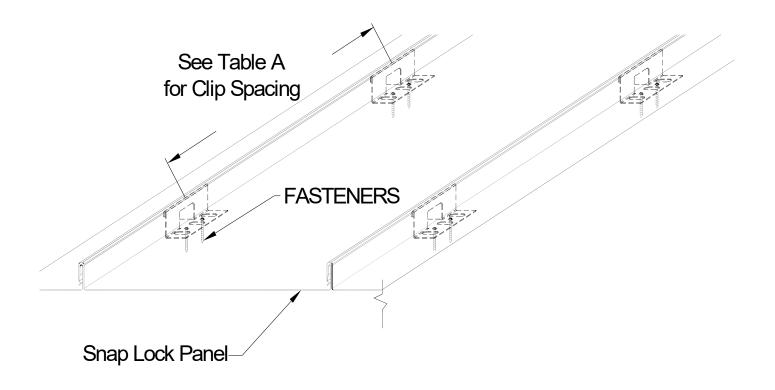
(2) $\frac{1}{8}$ " beads of Bostik Sealant





NOA No.: 21-0105.03 Expiration Date: 03/25/26 Approval Date: 03/25/21

Page 6 of 7



END OF THIS ACCEPTANCE



NOA No.: 21-0105.03 Expiration Date: 03/25/26 Approval Date: 03/25/21 Page 7 of 7