

Looking for a great deal?

Look no further as you've just found it!

Suppliers of great quality property improvement products





QUICK AND EASY

With careful installation and proper care, your furniture will give you years of trouble-free service. However, in the unlikely event of any defects arising in the first five years, due to faulty manufacture or materials, the Manufacture guarantees to repair or replace the faulty components provided they have not been subject to any form of maltreatment.

This guarantee does not affect your statutory rights. In the interest of continuing design development and product improvement, the Manufacture reserves the right to amend or adjust specifications without prior notice. Colours shown are as accurate as the printing process will allow. Wood is a natural material with an endless variety of texture and grain. Variations evident on installation should diminish over a period of time when a pleasant uniformity should emerge.

APRIL-201



Looking for a great deal?

Look no further as you've just found it!


Suppliers of great quality property improvement products

- 1 16mm white MFC cabinet Creates a strong, rigid unit with a clean white interior.
- 2 Cam and dowel construction Simple and strong construction
- 3 57mm service gap Enables pipes to be hidden and maximises storage space.
- 4 Two alternative shelf positions Maximise space by tailoring storage. Strong metal supports.
- 3-way adjustable metal hinges Door can be perfectly aligned quickly and easily.
- **6** Fully adjustable base unit legs Cabinets can be easily adjusted for uneven floors.
- Metal sided, soft-close drawer-box. 16mm mfc bottom and back

Smooth runner action and very strong. Can hold up to 25kg.

- 8 Four way drawer fascia adjustment Quick and easy to align fascia during installation.
- 9 Fully adjustable wall hanging brackets Provides a strong fixing method and enables the cabinet to be perfectly aligned during installation.
- 10 704mm high wall unit and 330mm deep cabinet excluding doors. New improved specification with increased storage capacity.
- III Plant-on ends optional Ease of fit - made to measure, no cutting required.

Affordable, easy to install, kitchens to go







UPGRADE AVAILABLE... An upgrade to soft close doors is available throughout the range



















new and improved kitchen range features adjustable legs on all base units and deeper wall units as standard.

Each unit is available in a One-box package with everything you need, including handles Available in a wide range of unit sizes Signature Range kitchens are easy to plan and quick to install. For your added peace of mind all kitchens come with a five year quarantee.



















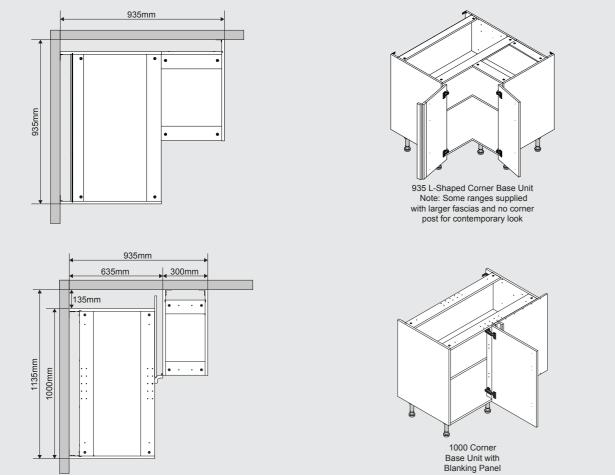




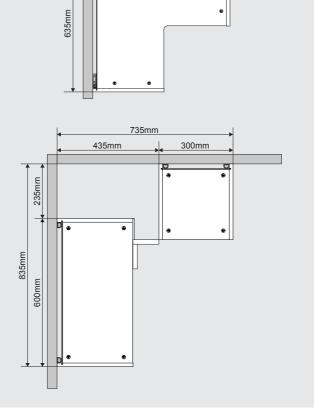
KEY UNIT DIMENSIONS

Tall Cabinets 18mm Plant-On **Base and Wall Cabinets** Not all units are available in all ranges and styles may vary. *Filler fascias may be required to be cut down to suit appliances. **Decor End Panels** 600 Cooker 150 Wine Hood Unit Rack Unit 500 Open Display Unit 330 600 1000 300 400 500 5 Wall 350 124 124 € Tall 124 252 124 Base 316 316 166 400 500 600 1000 500 Four 600 Three 600 Built 150 Wine 600 Larder 600 Single 600 Double 600 50:50 565 585 565 Unit Oven Unit Oven Unit Fridge Fridge Freezer Unit Freezer Unit

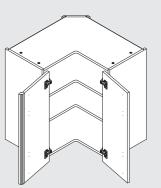
Corner Base Cabinets



Corner Wall Cabinets



635mm



635 L-Shaped Corner Wall Unit Note: Some ranges supplied with larger fascias and no corner post for contemporary look

