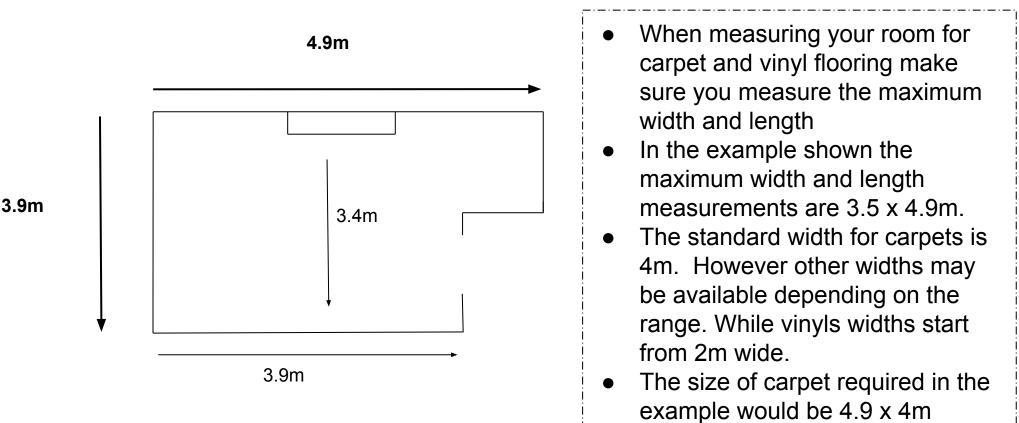

Tips to help you measure your room

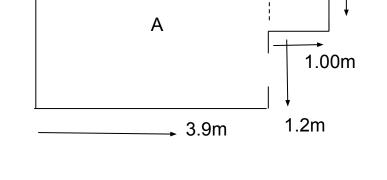
- Draw a diagram of your room
- If you room isn't square, measure into any recesses, bay windows and include chimney breasts
 - If measuring for LVT flooring you will need the overall surface area
 - For carpet and vinyl flooring the longest width and length measurement is required
- Hallways, stairs and landing are a little bit more complicated. Pop into the store and select a carpet and we will happily arrange a measure for you.



Measuring for Carpets and Vinyls

Measuring for Luxury Vinyl Tiles





A = 3.9 X 2.7 B = 1 x 1.5 A+B = 12.03 sqm

- Then add 10% to the size for wastage from cuts
- If the room is an awkward size measure the room in separate areas and then add them together to get the m2
- Add 10% to the size for wastage from cuts