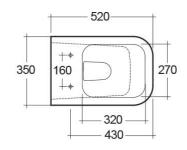
## **RAK-SERIES 600 W/HIDDEN FIXATIONS**

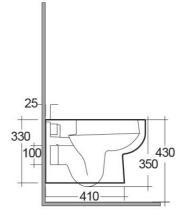
## Wall Hung | Water Closet





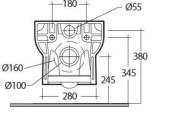
 $\Delta$ 

CERAMICS



## **Technical specifications**

Dimensions:	520 x 350 mm
Weight:	25 Kg
Color:	Alpine White
Trap type:	P Trap
Trapway type:	Concealed
Seat cover options:	Urea
Bowl shape:	Rounded Rectangle
Soft close:	yes
Dual flush:	yes
Suites:	RAK-SERIES 600



-180

## Code Name

SE13AWHA SERIES 600 WATER CLOSET RIMLESS BACK TO WALL P-TRAP 52CM

Dimensions: All dimensions in mm tolerance  $\pm 5\%$  for below 200mm and  $\pm 3\%$  for above 200mm. Note: Due to a continuing development programme to improve design and performance, the manufacturer reserves all rights to vary specifications without prior information. Please note accessories are for photographic use only.