Datasheet

P996 LED

LED lamp for workbenches



C . C . E . A . Via Plave, 2 36077 Altavilla Vicentina (VI) - Italy Tel. ++39 0444 572083 Fax. ++39 0444 572337 E-mail: ccea@ccealights.com www.ccealights.com



LED lamp for workbenches.

Aluminum and ABS dissipator, gooseneck arm with PVC cover, ABS base with fastening holes, on/off switch and built-in LED driver (in the lamp base).

230V 50/60Hz. Power supply

Electrical features

Power supply 110-230 Vac 50-60Hz

9 Vdc LED operating voltage 500 mA dc LED operating current Power watt 4,5 W (@500mA)

IEC class

LED driver in the base (cod. A0141005060709B)

1

Power cable PVC L1,5m with euro plug

Mechanical and optical Features

LED type **LED Multichip**

N° of LED

LED lifetime 50.000 h Brightness 660 lm - 120° Color rendering index 75

Light color 5000 K screws / CLAMP03 - B01 (to be ordered separately)

Fastenig Switch on-off on the base

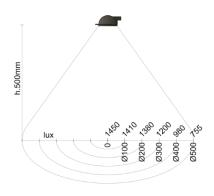
IP30 Index of protection

Color Black - RAL7035 Weight 1,20 Kg ~

DIMENSIONS (all values in mm)

Ø86mm Α-В-50mm Ø15xL500/700mm C -D-80mm E -63mm 102mm

LIGHT FLOW FROM WORKING SURFACE





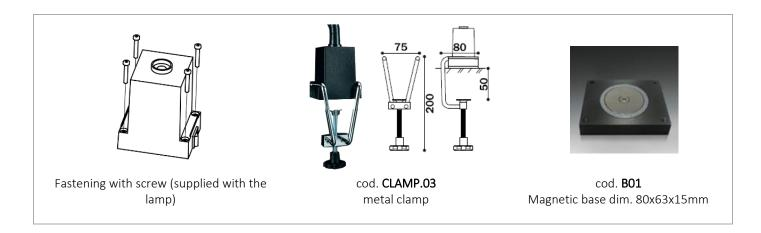









FASTENING



ELECTRICAL CONNECTION



ORDER CODES

CODE	DESCRIPTION
Lamp	
P996.70.B	LED lamp 660lm 5000K 230V RAL7035
P996.70.N	LED lamp 660lm 5000K 230V BLACK
Fastening accessories	
CLAMP.03	Metal clamp for lamp fastening
B01	Magnetic base for lamp fastening