

POLL WATCHER – POLL WORKER TRAINING

To supplement your Board of Elections requirements

SECTION I Overview of Poll Watching / Working

SECTION II
The Precinct

SECTION III

Additional Training Resources

Other Election Processes to Observe

SECTION IV
VoterGA Call to Action

SECTION I POLL WATCHING & POLL WORKING

Office of the Secretary of State Elections Division



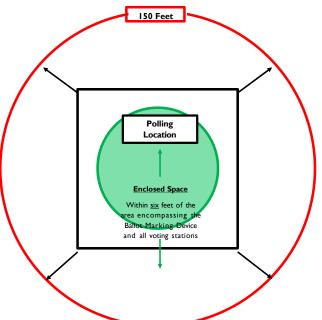
Poll Watcher Training Manual



The Elections Division of the Secretary of State's Office organizes and oversees all election activity, including voter registration, municipal, state, county, and federal elections. They are responsible for certification of election results as well as certifying the qualification of candidates and preparation of ballots and election forms and materials. The Elections Division provides Great Seal certification for authentication of public documents for foreign use for non-Hague countries. Along with those duties, the Elections Division maintains the Statewide Voter Registration Database to ensure that voter registration lists are current statewide.



Who is Allowed Where at the Poll?



Allowed in the Enclosed Space

- 1. Poll Officials
- 2. Voters
- Person legally assisting a voter
- 4. Members of the Board of Elections and Elections Office Staff
- by the Board of Elections
- 6. <u>Authorized</u> Poll Watchers

Technicians authorized

- 7. Persons authorized by the Secretary of State's Office or the State Elections Board
- 8. Peace Officers
- 9. Children under the age of
 18 who are in the care of
 an adult so long as they
 do not cause a disturbance
 or in any manner handle
 the Ballot Marking Device
 or the Voter Access Card

Outside the Polling

Location, but within 150 Feet

- Special Interest Groups
 that are not campaigning
 (i.e., Voter Assistance
 Groups)
- If a voter allows a member of a Voter Assistance Group to assist them with the voting process, they may accompany the voter within the enclosed
- 3. Exit Polling: May be conducted inside of the 150-foot boundary so long as the pollster is at least 25 feet away from the polling location

space

Beyond 150 Feet

- l. Campaigners
- Includes but is not limited to any of the following in support or against a particular candidate, group, party, or question that is to be voted on in this election:
 - a. Wearing of clothing/hats
 - b. Buttons
 - c. Stickers/bumper stickers
 - d. Posters
 - e. Pamphlets
- . Campaigners must also be at least 25 feet away from anyone in line waiting to vote


Differences - Poll Watcher and Poll Worker

POLL WATCHER

- Credentialed by a candidate or political party
- **❖** Is permitted behind the enclosed space for the purpose of observing the election
- ❖ Volunteer Unpaid Choice of times worked Can take breaks whenever needed
- **❖** Must be trained, no residency requirement

POLL WORKER

- Hired and paid by county elections department
- Assigned location and times worked
- **❖** Must be over 16, fluent in English
- ❖ Cannot hold public office or be a Candidate




Helpful Tips for Poll Watchers

Introduce yourself to the Poll Manager as Poll Watcher and present your designation letter. Have your name badge on.

- Wear comfortable business casual clothes and comfortable shoes
- Bring water bottle.
- Bring your Poll Watchers Reports, <u>clipboard</u>, paper and pen

Cell Phone should be on silent mode and not visible while inside the precinct.

Go outside when you need to make a call or use your phone.



More Helpful Tips

- Be pleasant and courteous to all poll location staff.
- Stay out of the way when you are moving around the precinct.
- If possible, ask questions only of the Poll Manager when there is downtime.
- If you have a concern, express your concern in a form of a question to the manager.
- Comply with any instructions you receive from the poll worker or poll manager, until the issue is resolved otherwise.

Poll Watchers - What the law says... O.C.G.A. § 21-2-408

POLL WATCHERS ARE PROHIBITED FROM

Speaking to Voters
Using Cell Phones
Campaigning

Looking at Elector Lists
Any recording of any kind
Wearing Campaign/Issues Materials

TOUCHING ANY POLLING LOCATION MATERIALS AND VOTING EQUIPMENT

 A Poll Manager can remove a Poll Watcher from the Polling Location for infractions of these laws.

SECTION II The Precinct


POLLING PLACE PREPARATION Opening the Polls Checklist for ELECTION DAY

$oldsymbol{\square}$ All poll officials are in attendance (arrive at 6am) and oaths are administered
☐ Phone numbers of county office staff available
☐ Badges are on ☐ All signs and notices are posted ☐ All doors are accessible
\square Check parking lots and walkways to add signage or staffing, if needed
☐ All equipment, supplies, list and ballots in place
☐ Manager will notify Election Superintendent that poll is ready and opened

There should be three poll officers in the polling place at all times, a manager and two assistant managers. If an emergency occurs and someone has to leave, the replacement must be sworn in.

POLLING PLACE Before the polls open:

Your polling place must have the signs



PROHIBITION NOTICE





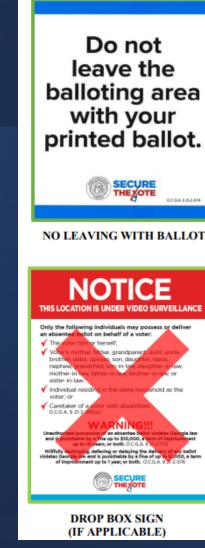
ELECTORS 75 YEARS & OLDER


IDENTIFICATION REQUIRED TO VOTE AT PRECINCTS

 A valid United States military identification card, provided that such identification card contains a photograph of the elector; or

6. A valid tribal identification card containing a photograph of the electo

or other entity of this state:



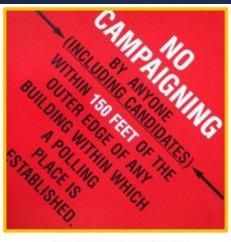


VOTING RIGHTS POSTER

POLLING PLACE SIGNS before the polls opens: NO CAMPAIGNING IS PERMITTED:



VOTE HERE SIGN



NO CAMPAIGNING SIGN



HANDICAPPED PARKING SIGN

Within 150 feet of the outer edge of the building in which the polling place is established;

Within any polling place

Within 25 feet of any voter standing in line to vote

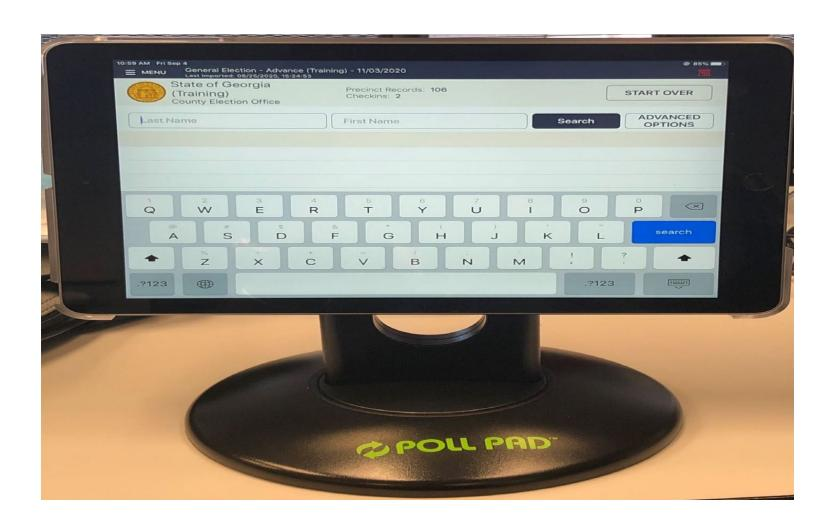


Precinct Equipment Stations

- Poll Pad Station numbers are ZERO. Early Voting numbers are cumulative.
- BMDs and Printers numbers are ZERO. Early Voting numbers are cumulative.
- Scanner/tabulators numbers are ZERO print a ZERO tape. NO ZERO tapes for Early Voting.
- Handicap Accessible Booth with Audio Tactile Interface (ATI) –Accessible Voting Kit (these are usually in the 2-unit cabinets)
- Provisional Ballot Station—Provisional Clerks may be assigned to precincts.

Setting up the Poll Pad

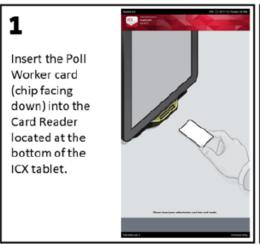




Setting up the BMDs (Ballot Marking Devices)

OPENING POLLS ON THE ICX-BMD






Enter the Poll Worker PIN then press the Login button.

At t win and time pre-

At the Confirmation window, check the date and time. If the date and time are both correct, press the Confirm button and skip to step 5.

If the date and/or time are not correct, press the Modify button and proceed to the next step.

Be helpful: Suggest they turn the printer on first



a) Verify that both the AVS Controller and the Manual Session Activation options are checked. If not, press

 b) Check and that the Public Counter is 0. If not, press the Reset button.

each one to check them.

 verify that the correct polling place appears just above Open Poll then press the Open Poll button.



At the Open poll confirmation window press the Yes button.

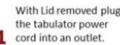
| Indo
| Open pull and medical
| Are you see you want to open the pull?
| Yes
| Concel

Setting up the Tabulators/Scanners

OPENING THE POLL on the ICP

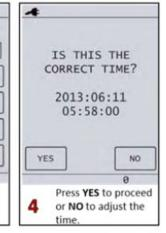





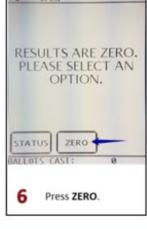







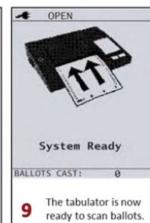




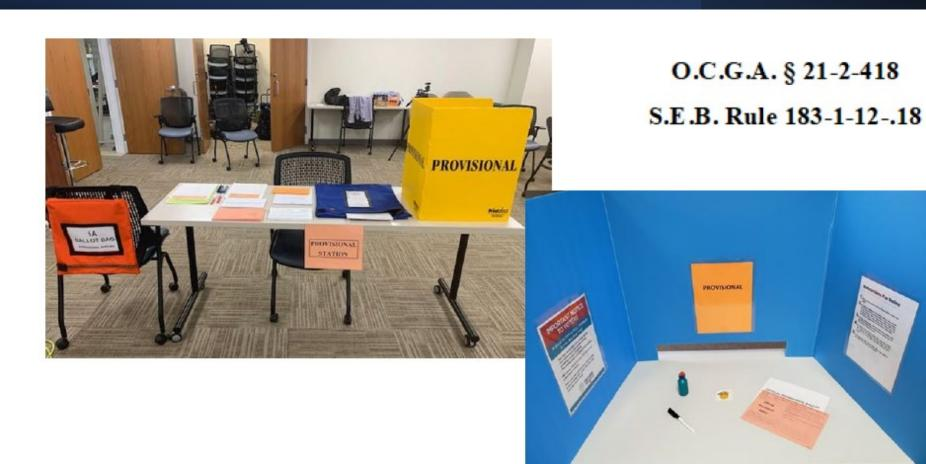










Setting up the Provisional Ballot Station




Provisional Ballot Station - Supplies



Type of Election: Clariesa Election General Election Russit General Election Special Election Special Election	Party If Primary or Primary Business: Democrat Beputations.	Projectional Code: [Flanco analysis expens in roll or the regulated file of election (FR). [Video value design of the proceed photo interdiscional (FR). [Video value of the proceed photo file of the proceed of the proceed of the file of the proceeding of the pr
OFFIC	CIAL PE	ROVISIONAL BALLOT
Name (p	tease print):	
Precinct	Name or No.:	
Ballot St	yle or District C	Combination (If Applicable):







	FULTON COUNTY	
OFFICIAL ABSEN	TEE/PROVISIONAL/CHALL	LENGED BALLOT
	GENERAL MUNICIPAL ELECTRON OF THE STATE OF GEORGIA MOVEMBERT 5, 2013 South States To the agreem which states and the wide of both a garden which per a garden for the control of the cont	
was pursuinten to the quity to the with band of regions, we provide to receive my the wifes your company or the property to any	C Across files to the State State and resign amountings, where officer discussion tested Albertaloning grave may your are companied, you to have any grave grave to the your are companied, you are have any grave grave to the files and a file of the state of the stat	to may don't sell the special mentions to you arrange for both filling per comagnition of 2 departments.
CITY OF ATLANTA	For City Council Member Post LACCIPUS COMMITTEE	For ERy Council Member District 1
For Mayor (Vide for Doc)	C) WOME STANSON	CHARM
OMMERSHE	0	COMMEN
CMM	For City Council Monthler Post 2 At Lings College for College	O ROBERT WELFT
CHRIMON	CHEMINA	O Miles
0	C) MARIN SPIEGE	For City Council Member District 2 (sets for Cred)
For City Council President (Vide for Council	O FIRE	C) streeted south
Owners	For City Council Member Post 3 At Large	O Plant
CONNEC MORT	C) work some	
0	Chromanus	
	0	
	Wiles.	TO CONTINUE VOTING

Poll Watchers report – Before the polls open

- **Equipment** is not sealed **. Equipment malfunctions
- ❖ Scanners, BMD's or Poll Pads, Election Day, total is zero
- Scanner ballot bins are empty
- **❖** Managers or staff arrive late ** Oaths are not taken
- **A EARLY VOTING: Dropbox is empty.**
- Check outside and report if there are campaign signs, campaigning and line warming within 150 ft. of polling location

❖ Polls do not open on time. ** Any other irregularities



POLLS OPEN



ELECTION DAY

The public is allowed to enter the polling location and watch the procedures before the polls open and after the polls close, with no Voters present.

Only Poll Workers, Poll Watchers, Voters, Persons lawfully assisting voters and children under age 18 of voters may be in the polling location.

NOT allowed in Polling Location -

- Candidates, except to vote.
- Media can only go as far as the Check-in desk.

The Voting Line



- The voting line is an important component in all polling places.
- Report if there are wait times of more than 30 minutes on Election day.
- No campaigning within 25 feet of the line to vote.
- No campaign signs within 150 feet of the polling location.
 - Check periodically to ensure this is not happening.
- Monitor wait times by finding a voter at the end of the line and timing how long it takes them to reach the Poll Pad Check-in.

Proper identification - any one of the following:

NO PHOTOCOPIES ALLOWED

- Georgia driver's license
- Valid Photo identification card issued by any entity of the State of Georgia, any other state, or the United States
- Valid United States passport
- Valid United States military identification card
- Valid tribal identification card containing a photograph of the voter
- State of Georgia University System photo ID. (private schools are not accepted)







IDR Voter – Identification Required

NEWLY REGISTERED VOTERS MUST PROVIDE ONE OF THE FOLLOWING:

- Utility Bill
- Bank Statement
- Government Check
- Paycheck
- Government document
- Previous listed photo IDs

ELECTION DAY: Voter Certificates



- Voters must complete the Voter's Certificate, they provide a valid ID at the Poll Pad station to conduct a search to locate the voter's record
- The voter certificate is completed electronically on the Poll Pad
- The voter confirms their information and in a Primary election, the voter must select the party of choice
- If the voter requests assistance, the Assistant box on the Poll Pad should be checked and the information entered
- The poll worker will initial when confirming the completion of the certificate by the voter and that they have issued the ballot to the voter with the encoding of the voter card



Absentee Issued Precinct: 101
Combo 1

Processing Voters with Absentee Ballots

If a voter requested a ballot by mail and has the ballot to surrender:

• Remove the Absentee status from the record, spoil the ballot and voter can vote in person.

If a voter requested a ballot by mail and does not have the ballot with them at the polls:

• The Manager will confirm with the Election Office if the ballot has been received back or not. Ballots received are considered "cast" and cannot vote in person.

If the Ballot has not been received back at the county office:

• Voter will complete an affidavit provided by the county office to cancel their Absentee by Mail ballot and they will be able to vote in person.



BADGER, BROOKE R

03/10/1961 - Republican 3834 CLINTON TERRACE DR, ANYTOWN, GA 12345 VOTER ID: 76516421 Absentee Received County School Precinct: 101 Combo 2

Processing Voters with Absentee Ballots RECEIVED

Voters marked as Absentee Ballot Received:

 Poll Worker should ask the voter if they voted and mailed/returned an absentee ballot to the County Registrar's office or County drop box.

If voter states "yes", then explain that they have already cast their vote for the current election and thank them for voting.

If the voter states "no", contact the county office for more information

• If it is determined that the records show a vote was cast by this voter but they argue that they did not, the voter should be directed to the Provisional Ballot Station.

A Voter is marked as already having voted by Advance In-Person (Early Voting)

HARRISON, WILLIAM HENRY

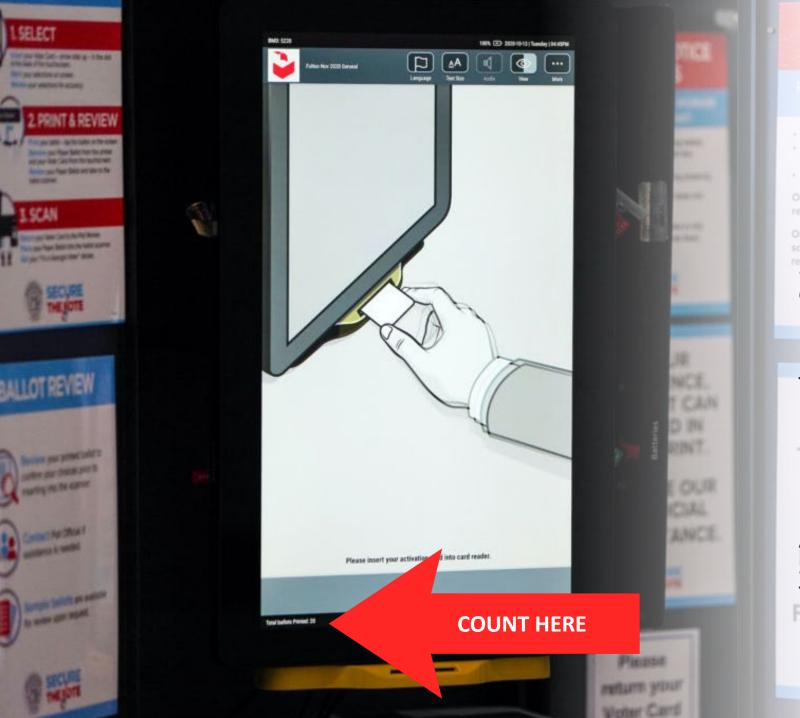
02/09/1903 - Republican 9704 CHELLS DR, ANYTOWN, GA 12345 VOTER ID: 76500019 Advance n-Person County School Precinct: 101 Combo 1

Poll Pad –
Processing
Voters
marked as
Advance InPerson

If voter states "yes", then explain that they have already cast their vote for the current election and thank them for voting.

If the voter states "no", contact the county office for more information.

 If it is determined that the records show a vote was cast by this voter, but they argue that they did not, the voter should be directed to the Provisional Ballot Station.



IMPORTA TO

Ballot Marking Device (BMD)

OR if your "PRINTED

Once you have place

Make sure you do not obstruct a voter's privacy while they are voting.


To get the counts off the BMDs: Look in the bottom left corner of the screen "Total Ballots Printed ##"

LARGE

Add the numbers and they should total the number on the Tabulators/Scanners and Poll pads.

STANDARD VC





Voting – Scanner Station

Voter returns voter card

Voter is reminded to review ballot

Ballot is cast by inserting into the scanner

The screen will confirm that their ballot was cast

Voter exits the enclosed space

"I'm a Georgia Voter" sticker offered

the Cast.

t the

ed ballot

o cast

Tabulator/Scanner (ICP) Counts



When there are no voters in the precinct, you can get numbers total from Scanners and BMD's.



The most important time to get these totals is before the Polls open and right after the Polls close.

Provisional Ballots

If a voter, for any reason, is unable to cast a ballot at your polling station but would like to be issued a provisional ballot, they will fill out their ballot at the "Provisional Ballot Station". Ensure them that they will be notified if their ballot was counted typically within a week after the election.

On ELECTION DAY: Any votes cast by a provisional ballot in the wrong precinct will <u>not</u> be counted unless it is cast after 5:00 P.M. and before the regular time for the closing of the polls.



Provisional Ballot Voting Guide


WHAT IS A PROVISIONAL BALLOT?

A provisional ballot is a paper ballot used by a voter when their eligibility to vote cannot be determined at the polling place. Voters who declare they are registered and eligible to vote in the county in which they desire to vote, but whose names do not appear on the registration list, must be permitted to cast a provisional ballot. If you have a good faith belief you are properly registered in your county, you have the right to vote a provisional ballot. The provisional ballot will count if your eligibility can be determined within three days after Election Day by your County Registrar's office.

WHICH SCENARIO APPLIES TO YOU?

- I am a registered voter in this county, but I am told I am at the wrong polling place in my county.
- You have the right to vote a provisional ballot in this polling place or you can go to your correct polling place, if practicable for you to do so, it is up to you to make this determination. You should take into account the distance of your assigned polling place, the severity of traffic, the possibility of a long line, and your work/personal schedule. If you vote a provisional ballot, your vote will be counted for all the races for which you are eligible.
- I am a registered voter, but I am told I am registered in a different county.
- You can vote a provisional ballot in this polling place, if you believe that you timely registered to vote in this county. If you know you are not registered in this county, you cannot vote a provisional ballot in this county. If you vote a provisional ballot in this county and the County Registrar's office determines that you have timely registered to vote in this county, your vote will be counted. If you have proof of your registration, you may provide it to the Registrar's office within three days of the election.
- I believe I am registered to vote in this county, but the poll worker cannot find my registration or the Registrar's Office cannot confirm my registration.
- You can vote a provisional ballot in this polling place, if you believe that you timely registered to vote in this county. If you vote a provisional ballot in this county and the County Registrar's office determines that you have timely registered to vote in this county, your vote will be counted. If you have proof of your registration, you may provide it to the Registrar's office within three days of the election.

PROVISIONAL BALLOTS Provisional Ballot Codes




- **OP** Out of Precinct, does not appear on electors list for your precinct.
- PR Person believing that he or she has timely registered to vote but whose name does not appear on electors list.
- PI Registered voter who does not have photo ID to present at time of voting.
- IR Voter who registered for first time by mail but did not provide required identification when appearing to vote.
- EH Voter who is casting a ballot during extended poll hours as a result of a court order for Federal Elections.
- X Voter who registered for the first time in Georgia but citizenship not verified.
- **V** Person who did not provide missing information to complete application.
- **CHAL** Challenged. If an elector has been challenged, prior to the challenge hearing or decision.

Poll Watchers report – Close

- Voters are not able to vote for some reason
- Insufficient number of workers and/or equipment
- Long Lines
- Equipment malfunctions
- Power outages
- Close counts on Scanners, BMD's and Poll Pads.
- Provisional ballot reasons
- Campaigning too close to poll location
- Disruptive Poll Watchers

ANY OTHER IRREGULARITY!



POLLS CLOSED

CLOSING THE POLLS Declaring the Close

At 7:00 PM, the Poll Manager publicly declares, "The poll is closed."

- Any voters in line at 7:00 PM must be allowed to vote.
- All duties must be performed in full view of the public.
- At no time are the doors to the polling place to be locked so as to exclude any member of the public from viewing the pre-election preparation, conduct of the election, or the closeout procedures.



Recap Sheets – Getting the Closing Numbers

Touchscreen (BMD) Recap Sheet

 The form must be signed and dated by the Poll manager and two witnesses.

Scanner (Tabulator) Recap Sheet

- When the polls close, the Poll Manager will verify the seals are intact.
- The form must be signed and dated by the Poll manager and two witnesses.

Poll Pad Recap Sheet

 Record the check-ins from the Summary Report on the recap sheet

Ballot Recap Sheet

- Record Closing Count Number of each unit
- Section A: Totals the number of ballots issued and printed on each BMD.
 - **Section B:** Totals the ballots cast on each scanner.

	non: (Ched: One)	Oituneff O:			World sheet to become	Superior Count/City Cle ethioxidest	hree Copies
MIE	OF ELECTION			TIME	LAST VOTER VOTE		
	INCT		- Indiana	cou	NTY/MUNICIPALITY	·	
			BALLOT RECA	PSI	EET		
ECT	TON A: BALLOT N	AARKING DEVICE	(BMD)				
	TOUCHSCREEN	PUBLIC COUNT	BALLOTS PRINTED	Т	TOUCHBOREEN		DALLOTS PRINTE
_	SEIGAL NUMBER	AT OPENING	AT GLOSING	-	UNIT NUMBER	AT OPENING	AT CLOSING
				n			
2				14			
Þ				15			
	3			16			
5				1.7			
6		1	²	14			-
7	Ž.			19			
	3			20			7
				21			î.
30				22			
18	ę.			23			
13				24			
\neg	TOTAL BALLO	TS PRINTED (a)			TOTAL BALLO	TS PRINTED (a)	
b)	EMERGENCY BA TOTAL BALLOTS BALLOTS SPOILS TOTAL BALLOTS TON B: SCANNER SCANNER Serial	SESSUED (add a of ED (From Spoiled & ESSUED & CAST	b) Ballot Log) (c - d) BALLOTS CAST	T (Fre	em Tape)	4)	
ECT			BALLOTS CAST	(Fre	m Tape)		
SECT	SCANNER Serial						
n	SCANNER Serial				TOTAL TAPES	9	
n	UNSCANNED BA	ALLOTS FROM EN	MERGENCY BIN (If an		TOTAL TAPES		
n n k)	UNSCANNED BATTOTAL BALLOTS	ALLOTS FROM EN	MERGENCY BIN (If an	v)		s)	
n n sd	UNSCANNED BATTOTAL BALLOTS	ALLOTS FROM EN	MERGENCY BIN (If an	v)		s)	
n gd	UNSCANNER SAME UNSCANNED BA TOTAL BALLOTS TON C: GRAND TO	ALLOTS FROM EN CAST ON SCAN OTALS - NUMBER	MERGENCY BIN (IF and NER (F+g) LOF PERSONS VOTI	v)		s)	
n sect	UNSCANNED BY TOTAL BALLOTS TON C. GRAND TO OTAL BALLOTS ISS	ALLOTS FROM EN CAST ON SCANI OTALS - NUMBER UED I CAST - SEC	MERIGENCY BIN (IF and NER (F + g) LOF PERSONS VOTH	v)		s)	
sect b)	UNSCANNED BY TOTAL BALLOTS TOTAL BALLOTS ISS TOTAL BALLOTS ISS TOTAL BALLOTS CA	ALLOTS FROM EN S CAST ON SCANI OTALS - NUMBER UED I CAST - SEC ST ON SCANNER -	MERGENCY BIN (If an NER (F+g) LOF PERSONS VOTH TION A (a) SECTION B: (b)	y) NG (i	ill totals 1-3 sho	s)	
sect b)	UNSCANNED BY TOTAL BALLOTS TOTAL BALLOTS ISS TOTAL BALLOTS ISS TOTAL BALLOTS CA	ALLOTS FROM EN S CAST ON SCANI OTALS - NUMBER UED I CAST - SEC ST ON SCANNER -	MERIGENCY BIN (IF and NER (F + g) LOF PERSONS VOTH	y) NG (i	ill totals 1-3 sho	s)	
sect n sect 1. T 2. T	UNSCANNER SAFAI UNSCANNED BA TOTAL BALLOTS TOTAL	ALLOTS FROM EN S CAST ON SCANI OTALS - NUMBER UIED E CAST - SEC OT ON SCANNER - E + SUPPLEMENTA	MERGENCY BIN (If an NER (f + g) LOF PERSONS VOTH TION A. (a) SECTION B. (b) L VOTERS: From Pail P	y) NG (i	ill totals 1-3 sho	s)	
sect n sect 1. T 2. T	UNSCANNED BY TOTAL BALLOTS TOTAL BALLOTS ISS TOTAL BALLOTS ISS TOTAL BALLOTS CA	ALLOTS FROM EN S CAST ON SCANI OTALS - NUMBER UIED E CAST - SEC OT ON SCANNER - E + SUPPLEMENTA	MERGENCY BIN (If an NER (f + g) LOF PERSONS VOTH TION A. (a) SECTION B. (b) L VOTERS: From Pail P	y) NG (i	ill totals 1-3 sho	s)	
section of the sectio	UNSCANNER SAFAI UNSCANNED BA TOTAL BALLOTS TOTAL	ALLOTS FROM EN S CAST ON SCANI OTALS - NUMBER URD & CAST - SEC ST ON SCANNER - E + SUPPLEMENTA Assistant Mana	MERGENCY BIN (If an NER (f + g) LOF PERSONS VOTH TION A. (a) SECTION B. (b) L VOTERS: From Pail P	y) NG (i	ill totals 1-3 sho cap - Line F	s)	



Closing

- Once the Scanners, Poll Pads and BMD's are closed down, Compact Flash Cards will be removed from the Scanners and the Ballots will be emptied from the Scanners. Ballots and Flash Cards will be placed in a ballot transport case. The case will be sealed.
- Two Poll Workers will be designated as "Runners".
 They will take the Compact Flash Cards and Ballots along with two copies of tabulator tapes and recap sheets to the Check-in Center.
- Managers and remaining Poll Workers will pack and clean the precinct.

CLOSING THE POLLS Posting on the Door

At the close of polls on ELECTION DAY, the following must be posted on the door.

- One set of tapes from the Polling Place Scanner(s).
- Yellow copy of the Provisional Ballot Recap Sheet



Report on Closing – ELECTION DAY

- Final counts on Scanners, BMD's or Poll Pads.
- Take a picture of final Tabulators/Scanners tape.
- Memory cards are removed from Scanners and secured in transport bag.
- Ballots are removed and put in transport bags.
- Two Designated Poll Workers (Runners) leave the polling place in the same car with the ballots and memory cards.
- Equipment is closed and sealed.
- Any other irregularities. They are important.



Differences Early Voting & Election Day

1. Opening and Closing Procedures

EARLY VOTING

- Set up on 1st day
 - Oaths are administered
 - Counts must be ZERO
 - No zero tapes are run
- Every other day procedures are quicker
 - Equipment powered down and secured in place at end of each day
 - Ballots are either left in tabulator or retrieved and taken to warehouse
- No tabulation of votes until election night
- Closing of last day
 - Tabulators with memory cards in them are transported to warehouse

Election Day Voting

- Opening procedures are longer
 - Oaths are administered
 - Signage placed in/outside
 - Counts must be ZERO
 - ZERO tapes must be run
- Closing procedures are longer
 - Votes tabulated
 - Recap Sheets prepared and reconciled
 - Tabulation tapes run and posted in precinct
 - Two copies sent with ballots and memory cards to warehouse or check-in centers

3. Tabulation of the Votes

EARLY VOTING

- No tabulation of votes
- Daily counts are recorded but no tabulation of results
- NO TAPES are printed
- Early Voting tabulation is conducted on Election Day after 7 pm

Election Day Voting

- Tabulation in the precinct is conducted at close of polls
- Tabulation tapes are printed
 - One copy posted on door or window of precinct
 - Two copies sent with ballots and memory cards to warehouse or check-in centers

Early Voting DROP BOXES

DROP BOX Information



Highlights SB 202 laws for Ballot Drop Boxes.

- Drop boxes are only available during the Early Voting period, during Early Voting hours.
- They must be located inside the early voting location and monitored by Poll Workers.
- Drop Boxes must be labeled with who is legally allowed to drop off a ballot for another person.

DROP BOX before the polls open



Drop boxes have two locks

- The Top lock for the slot where ballots are inserted.
- The bottom lock is to lock or open the Ballot Box Bin.

Ballot Box Bin should be checked in the morning to make sure it is empty.

DROP BOX after the polls close

Drop Box Ballot Transfer Form

Devices	County Manningship
Imp Ben Location:	
bog-Box was empty before th	e pilk spesel 103 🗌 105 🔲 - Time Checked
. Collection of Sharpton Bi	ellain Date
Time of Collection:	Number of Stales;
	Collection Trans
Secondard by (Print)	
Signature	
Securiord by (Pint)	
Signature	
Drop Stee was propried and	Fireholi after the yells closed 1913. [] 300 []
. Transfer of Alexander Bull	
. Transite of Alexanter Bull	
Transfer of Alcousine Bulk Time of Transfer	Manuface of Delicits
Transfer of Alexander Bell Time of Transfer	Name of Delicts Engineer Designance of Absorber Ballet Clark
Transfer of Alcomies Bulk Time of Transfer	Nagionar Designas or Absorbes Ballet Clark
Transfer of Alexander Bell Time of Transfer	Nagionar Designar or Almaniar Ballot Clark
Transfer of Alcomies Bulk Time of Transfer	Name of Delicts Engineer Designance of Absorber Ballet Clark
Transfer of Alexander Bell Time of Transfer	Nagionar Designar or Almaniar Ballot Clark
Transfer of Alexander Bell Time of Transfer	Nagionar Designar or Almaniar Ballot Clark
Transfer of Alexander Bell Time of Transfer	Nagionar Designar or Almaniar Ballot Clark
Transfer of Alexander Bell Time of Transfer	Nagionar Designar or Almaniar Ballot Clark

After the polls close, the manager will lock the top slot so that no more ballots can be inserted into the box.

Once the two couriers arrive, the manager will unlock the bottom lock(s) to empty the Ballot Bin.

- They will count the ballots and sign the Transfer Form.
- The ballots will be placed in a ballot bag and sealed.
- The time and seal should be recorded on the Transfer Form.
- The Couriers are to deliver the ballots <u>immediately</u> to Management at Election Headquarters.

Poll Watcher Reporting

POLL WATCHER REPORT

(For Each Shift)

Poll Watcher Name:	Date:
Precinct #: Precinct Name:	20 00 10 00
City/County:	TIME ARRIVED:TIME LEFT:
Poll Manager's Name:	# of Poll Workers:
ARRIVAL NUMBERS:	DEPARTURE NUMBERS:
BMD'S:	BMD'S:
Total:	Total:
Scanners:	Scanners:
Total:	Total:
Poll Pad Check-ins:	Poll Pad Check-ins:
Provisional Ballots:	Provisional Ballots:
Spoiled Ballots:	Spoiled Ballots:
s this a Drop Box inside the precinct and monitore When the polls opened was the Drop Box Empty?	Y 4 CH THE STORE OF THE STORE O
ine Issues?	Wait Time:
NCIDENT(S) INFORMATION (Document everything;	full names, times, ALL details):
(Please attach additional	documentation if needed)

Top Part of Poll Watcher Report

POLL WATCHER REPORT

(For Each Shift)

Poll Watcher Name:		Date:	
Precinct #:	Precinct Name:		
City/County:		TIME ARRIVED:	TIME LEFT:
Poll Manager's Name:		# of	Poll Workers:

CHECK those NUMBERS!

ARRIVAL NUMBERS: BMD'S:	DEPARTURE NUMBERS: BMD'S:	up, check them a
Total:		second time!
Scanners:	Scanners:	
Total:	Total:	Then add them
Poll Pad Check-ins:	Poll Pad Check-ins:	again!!
Provisional Ballots:	Provisional Ballots:	
Spoiled Ballots:	Spoiled Ballots:	

Don't forget Drop Boxes- they are important!

DROP BOX INFORMATION	if applic	able):								
Is this a Drop Box Location?	Yes	No	ls	this a	Drop B	Box Lab	eled w	ith Laws?	Yes	No
Is this a Drop Box inside the p	recinc	t and m	onitore	d by a	Poll W	orker?	Yes	No		
When the polls opened was the	ne Dro	р Вох Е	mpty?	Yes	No	# of Ba	allots (picked-up):	_	_
Line Issues?							Wai	it Time:		

DOCUMENT PROBLEMS YOU ARE SURE OF AND THINGS THAT DON'T 'FEEL' RIGHT – THEY ARE NOT RIGHT!

	9 2 9 9	<u> </u>
ORRECTIVE ACTIONS TAKEN:	nal documentation if needed)	

SECTION III Additional Training Resources Other Election Processes to Observe

Additional Training Resources

SOS Poll Worker Manual 2021 is an excellent resource 20 videos of the election processing

https://georgiapollworkers.sos.ga.gov/

SOS Poll Watcher Training Manual (enclosed space diagram)

Microsoft Word - Poll Watchers Training Guide 02152022 (ga.gov)

Election Integrity Coalition has a longer more detailed training if desired.

tamara@voterga.org

Areas other than the Precincts to Poll Watch or Poll Work

- Logic & Accuracy Testing (L&A)
- Absentee Ballot Processing
- Tabulation and uploading of results
- Ballot Adjudication
- UOCAVA (Uniform and Overseas Citizens Absentee Voting Act – Military Ballots)
- Provisional Ballot Processing
- Ballot Recounts





Trump's Calls for an "Army" of Poll Watchers Are Renewing Fears Of Voter Intimidation

Media Narrative of Poll Watchers 2020 and 2022

2020 and 2022

There is an effort by the media to portray the GOP Poll Watchers as intimidating to poll workers.

Trump's Calls For Poll Watchers Raise Fears About Voter Intimidation

September 30, 2020 - 3:25 PM ET

The next media narrative does not need to include Poll Watchers being combative.

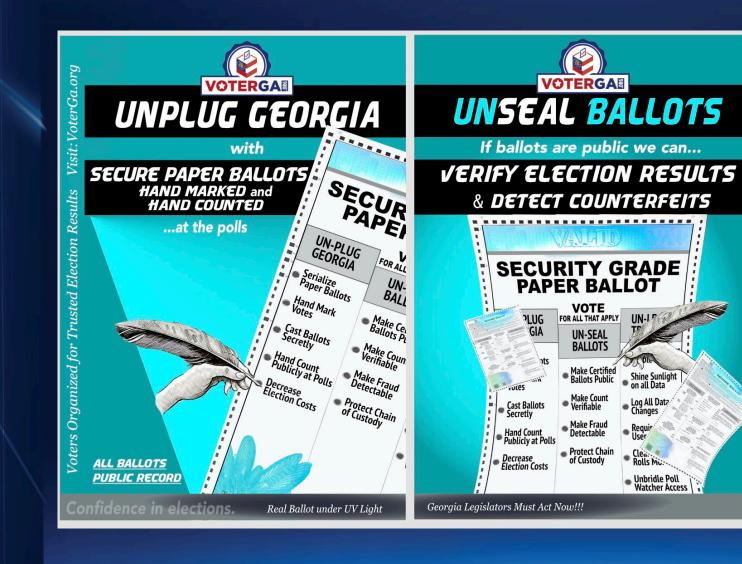
Be respectful, be nice

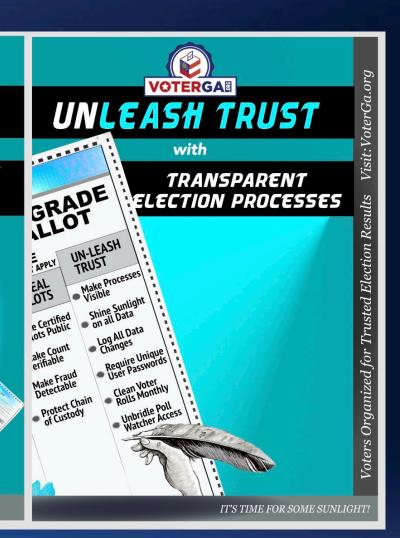
We need to be able to observe our elections!

SECTION IV VoterGA Call to Action



VOTERGAE How to Secure Georgia's 2024 Elections?







VOTERGAS What Can You Do?

- Visit VoterGA.org to volunteer
 and get informed
- Attend Election Board and County Commission meeting to speak while using scripts on VoterGA.org Volunteer tab
- 3. Call, Email or send a video to your legislators to ask for a special session to resolve this Georgia election crisis

Find link on top of VoterGA.org Home Page



Save Georgia's 2024 Election!

Georgia voters can no longer trust voting on the Dominion voting system. It is inaccurate, unsecure, illegal, unverifiable to the voter, and an unnecessary financial burden on the counties.

The facts:

- 1. Our voting system is unverifiable to voters because it accumulates their votes from a QR code that they cannot read
- 2. A U.S. District Court found the voting system's unverifiability violates two Georgia laws. [pg 81-82]
- 3. The system could not produce accurate results for Coffee County in 2020 and it <u>declared the wrong winners</u> in the 2022 DeKalb District 2 Commissioner race.
- 4. The recently unsealed <u>Halderman Security Analysis</u> found the system was not designed, engineered, or tested properly for election security and it cannot be retrofitted for security.

The Secretary of State's <u>rebuttal MITRE report</u> has been <u>ridiculed by 29 experts</u> as "dangerous" and "ridiculous". Nevertheless, he has continued conducting secretly counted elections with sealed ballots even for his own unverifiable 2022 primary.

It is imperative that the Legislature call a special session to protect the 2024 election with security grade hand-marked paper ballots, publicly hand-counted with full audits, and ballots publicly available immediately after the election. Several bills have already been introduced to accomplish most of these critical objectives.

The Constitution grants all power to conduct elections to the legislature, so a simple majority vote is all that is needed to call for a special session on elections.

Urge your State Representative and State Senator to act now to save Georgia's 2024 election. They must vote to call a special session and vote to unplug Dominion Voting Systems. We are almost out of time.

Tell State Legislators to Call a Special Session to Save Georgia's 2024 Election Contact your elected officials to let them know they must call a special session to unplug the illegal, unverifiable, inaccurate, unsecure, voting system. They must replace the extremely expensive, illegal BMDs and scanner/tabulators with security grade, hand marked paper ballots, hand counted in public. Select your prefix First & Last Name Email Phone Address City Zip

ONE CLICK Powered by OneClickPolit

316 people took action



VOTERGAS Connect with us Online



@VoterGA

#VoterGA

- Facebook
- YouTube

S Twitter

Rumble

gab Gab

- Bit Chute
- Telegram
- Brighteon

Gettr

o Instagram

Parler

in Linkedin

VoterGA.org/Donate Tab

All donations are tax deductible

Donate Now