Long Arm Quilting Services by

Alice R.
AAR CREATIONS,LLC
www.aarcreations.com






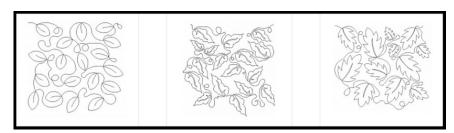


Machine Quilting Service

Machine Quilting from AAR Creations is a great way to quickly finish your masterpiece! By allowing me to assist you with stitching designs that will complement your quilt top, you will be able adorn your home or gift your quilt in no time.

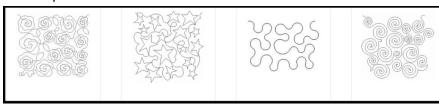
Examples of Quilting Designs

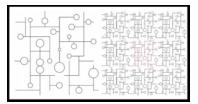




Traditional/Elegant Designs


These designs consist of: Paisley Feathers, Curls, Swirls, Loops & Swirls, Stipples, Florals, Leaves, Vines.





Modern/Contemporary

These designs consist of, but not limited to: Geometric shapes, Loops, Squares, Swirls, Flames, Woodgrain, Meander, Stipple, Circles & Lines.



Novelty/Themed

Large category: Animals & Insects, Baby/Kids, Nature, Sports, Food, Holidays, Seasonal, Special Occasion.

Thread choice

In most cases thread should be chosen to fade into your background as to allow the design of the quilt to be the stand out feature. When thinking about your choices, consider looking at the color dots on the edges of your fabric. Clip and send along the color dot strip with your favorite color highlighted. From there, we will start the process of choosing your thread.



Putting it all together:

which complements my quilt.

Measuring your quilt –
Measure length Measure width
Lx W =(total square inches of quilt top)
Selecting your computerized quilt design. A few questions to answer for me.
1. Who is the quilt for? (Child, Boy, Girl, Woman, Man, Young, Old.)
2. How will the quilt be used? (Bed cover, floor mat, cuddling, etc.)
3. Of the above quilting design categories, which would best describe your quilt? Circle
one: Traditional Modern/Contemporary Themed
4. Of the descriptions listed in the categories, which design descriptions best interests you?
(Leaves, Loops etc.)
5. Would you like your thread to appear as a visual design element or compliment the quilt in a subtle way. Circle one: Stand out Be Subtle Quilter's choice
6. I choose to let my machine quilter choose: Pattern Thread Both

Pricing and Additional Services.

Quilt sizing and pricing:

Crib – 36x52 \$55.

(minimum price for quilting services)

Throw -50x65 \$72.

Twin – 70x90 \$138.

Double/Full - 85x108 \$202.

Queen - 90x108 \$214.

King – 110x120 \$290.

(These are generalized dimensions and base pricing for your estimation)

Each quilt and design will use a different amount of thread, so I charge for thread separately.

Thread \$2.00 - \$00 (per quilt)

You may provide your own batting, however I offer an 80 cotton x 20 poly blend, in white, natural or black.(*All customer provided batting must be compatible with machine quilting.*)

Hobbs:80/20, Quilters Dream: 70/30, 50/50, Pellon: 50/50, Warm and Natural.

Batting cost estimates:

Cost varies and will reflect sales and local coupons.

Taxes and shipping may apply. An estimate will be sent to you via e-mail/text.

Please e-mail me if you have additional needs for your quilt, I will be happy to discuss them with you.

The above questions are to assist me in making my final decisions. If for some reason I feel that your quilt would benefit from a suggestion, I will contact you.

Contact information:

AAR Creations, LLC

aarrcreations19@gmail.com

www.aarcreations.com

T 610-322-3924