

FACEBOOK.COM/OLDHICKORYBUILDINGS INSTAGRAM.COM/OLDHICKORYBUILDINGS

TIKTOK.COM/@OLDHICKORYBUILDINGS PINTEREST.COM/OLDHICKORYBUILDINGS

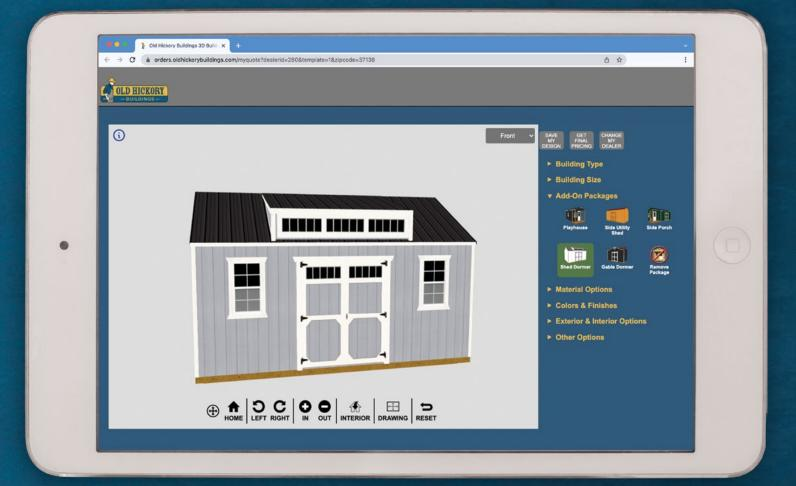




Visit orders.oldhickorybuildings.com/myquote or use a tablet to scan the QR code to the right to check out our 3D Build & Price tool. It can help you design the building of your dreams and obtain a price directly from your nearest dealer!




- Select the building type, size, add-on package, color and choose from a wide variety of other options
- ✓ Move features by clicking & dragging them on the building…or use the object controller…it's easy!
- \checkmark Use your mouse or the view control menu to zoom in & out or to rotate left & right
- View the interior or see a 2D drawing to make sure objects are placed where wanted
- Designs can be saved and returned to later for further modification...no need to start over!
- Click the GET FINAL PRICING button to send your design to your local dealer and they'll provide the FINAL PRICE!

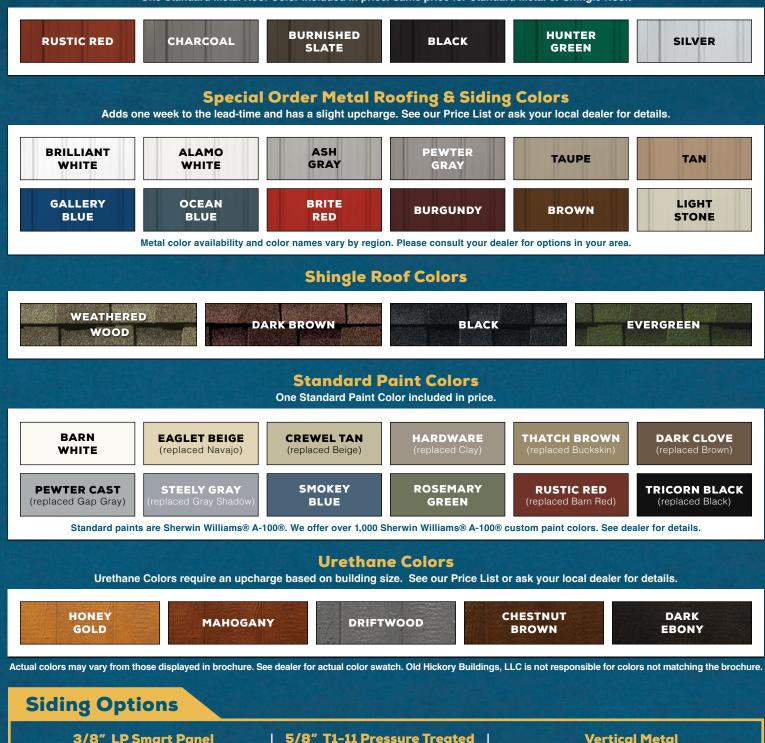








One Standard Metal Roof Color included in price. Same price for Standard Metal or Shingle Roof.





LP Smart Panel is treated with LP's proprietary SmartGuard® process. With four components of protection, the process adds strength, is weather resistant, and helps the siding withstand impacts, freeze/thaw cycles, high humidity, fungal decay and termites.

5/8" T1-11 Pressure Treated



T1-11 is tried and true, premium grade real plywood exterior siding that is protected against rotting, fungal decay and termites. It's available with a water sealer (except for Build On Site).



Vertical metal is a siding option that is engineer certified and allows for more add-ons, options and upgrades vs. our Horizontal Metal Buildings. The 29 gauge steel siding includes a 30 year limited warranty against rust through and reflects solar heat better than many siding options. Not available on buildings with porch packages.

Standard Buildings

ENGINEER certified

Lofted Barns

The Lofted Barn is ideal for customers needing to maximize their available storage space. The gambrel (barn-style) roof provides a traditional appearance and increases the total loft space.





10' x 12' Lofted Barn. Smokey Blue paint with Barn White trim paint on LP Smart Panel Siding. 10' x 20' Side Lofted Barn. Thatch Brown Paint with Barn White trim paint on LP Smart Panel Siding. Options shown: two 3' x 3' windows.

- · Iconic barn-style roof
- · 6'3" standard inside wall height for treated buildings
- · 6'4.5" standard inside wall height for painted buildings
- Up to 8' of loft included FREE (No price credit for subtracting loft)
- 8' wide buildings come with a single barn door
- · 10' and wider buildings come with double barn doors (excluding packages)
- · See Price List for available sizes in your area

ENGINEER certilied

Utility Sheds The gable style roof of the Utility Shed provides the

option for increased wall height, making it feel more spacious on the inside and leaving room on the walls for taller storage shelves, long garden tools, or ladders.



10' x 12' Utility Shed. Rosemary Green paint with Barn White trim paint on LP Smart Panel Siding.

10' x 16' Side Utility Shed. Treated T1-11 Siding. Shown with options: three 2' x 3' windows & 8' tall walls.

- 5/12 Pitch gable-style roof (7/12 roof pitch upgrade available)
- · 6'3" standard inside wall height for treated buildings
- · 6'4.5" standard inside wall height for painted buildings
- 7' (81" inside) or 8' (92" inside) wall heights available
- 8' wide buildings come with a single barn door
- · 10' and wider buildings come with double barn doors (excluding packages)
- · Loft can be added for additional cost
- · See Price List for available sizes in your area

Specialty Buildings



Barns (Non-Lofted)

- Iconic barn appearance
- 4' side wall height
- 8' wide buildings come with a single barn door
- · 10' and wider come with double barn doors
- · See Price List for available sizes in your area

Options Shown: Windows in Double Barn Doors



- Single slope roof style · Rear wall height: 84"
- (depending on siding chosen)
- (increases with shed width)
- See Price List for available sizes in your area





- 4" x 6" Pressure Treated perimeter base, 1 1/4" Pressure Treated Kick Boards approximately 4' high, spaced 1.5" apart.
- · Standard stall opening is 8' wide. One stall is standard per 12' of length (10' x 12' = 1 stall, 10' x 20' = 1 stall,
- 10' x 24' = 2 stalls). Tack room is not included. Additional stalls
- (includes opening and divider) can be added for an additional cost (optional). See Price List. Buildings will be set directly on ground with no blocking. Ground must be suitable for application prior to delivery.
- See Price List for available sizes in your area

Tack rooms require a minimum of 4' added to the 12' of length needed per stall (E.g. 1-stall plus a 4' wide tack room requires a

- minimum of 16' total length). Tack Room starts on an outside end wall. Additional cost to start on an inside divider
- wall. See Price List. Pressure Treated or T&G flooring
- depending on area and availability.
- OSB divider wall between tack room & stall.
- · 3' Wooden Barn Door on all tack rooms. Upgrade to 4' Wooden Barn Door. See Price List.

Metal Buildings

Non-Certified Wood Framed Buildings with Horizontal Metal Siding

Doors and windows on end walls only. Can be certified in some areas for an additional charge.



Metal Lofted Barns

- 6' 7" standard inside wall height
- Up to 8' of loft included
- No price credit for subtracting loft
- Choose up to 3 Standard or Special Order Metal colors for the roof, siding and trim (all colors same price)
- See Price List for available sizes in vour area



Metal Utility Sheds

- · 6' 7" standard inside wall height Choose up to 3 Standard or Special Order Metal colors for the roof, siding
- and trim (all colors same price) See Price List for available sizes in vour area

Single Slope

- Front wall height: minimum 100"
- Roof pitch: 3/12



Add-On Packages

Our Add-on Packages include a variety of popular design features that can turn your simple Lofted Barn or Utility Shed into an attractive feature on your property! Add-on Package prices are for Lofted or Utility Style Buildings only. For package deals, some options may be removed but no credit given on price.



Playhouse

Included:

- 9-Lite House Door
- 4' porch (included in total building length)
- Two porch support posts
- Three 2' x 3' single-pane windows
- Utility style Playhouse has 8' walls as standard (7' walls are optional at same price)

NOTES: Building must include a porch to get package price. Not available with Vertical Metal siding.



Side or Center Porch

Included:

Side Porch:

- 9-Lite House Door
- 4' depth porch with railing on short side (porch included in total building length)
- Öne porch support post
- Two 2' x 3' single-pane windows
- Double Barn Doors
- · Utility style Side Porch has 8' walls

NOTES: Building must include a porch to get package price. Building image shown with additional options. Not available with Vertical Metal siding.

Center Porch:

9-Lite House Door

- Two 2' x 3' single-pane windows
- 12' wide x 4' deep standard porch size
- Two porch posts with 2 sections of railing
- Utility style Center Porch has 8' walls

NOTES: Building must include a porch to get package price. Minimum size is 12' x 24'. Building image shown with additional options. Not available with Vertical Metal siding.



Gable Dormer

- Included:
- One 18" octagonal window
- Treated buildings have 92" inside walls
- Painted / Urethane buildings have, 93.5"
 inside walls

NOTES: More than one dormer can be added to a building if size permits. Up to 10' maximum gable width. Building image shown with additional options.



Deluxe Playhouse

Included:

- 9-Lite House Door
- Bay style windows with wrap around porch (total length of building includes 4' of porch)
- Porch railing in 3 sections (approx. 4' each)
- Four porch support posts
- Five 2' x 3' single-pane windows

• Utility style Deluxe Playhouse has 8' walls **NOTES:** Building must include a porch to get package price. Minimum size is 12' x 24'. Not available with Vertical Metal siding.



Included:

- Garage Door
- (8' wide x 7' tall or 9' wide x 7' tall) • Solid House Door
- (or 9-Lite House Door upgrade)
- One 2' x 3' single-pane window
- 12" on center floor joists for heavier loads

• Utility style Garage package has 8' walls **NOTES:** Building must include a garage door and house-style door to qualify for package price. Some building widths require the purchase of additional skids depending on location. See your dealer for details.



Included:

- · Comes standard with a 7/12 pitch roof
- Three 10"x29" horizontal windows
- Treated buildings have 81" inside walls
- Painted/Urethane buildings have 82.5"
 inside walls

NOTES: Only available on 8', 10' & 12' widths and only for inside wall heights listed above. More than one dormer can be added to a building if size permits. Building image shown with additional options. Not available with Vertical Metal siding.







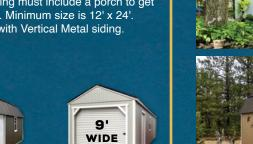


and a standard backs and a standard backs and a standard backs



SCAN FOR PRICING







OR ASK YOUR DEALER FOR THE PRICE LIST















Flooring Options

Options & Add-Ons See Options & Add-Ons Table in our Price List

You choose: 5/8" Treated Square Edge Flooring or 5/8" T&G Flooring

5/8" Treated Square Edge

- 5/8" CDX Grade Square Edge, Pressure Treated Plywood
- · Lifetime warranty against termites & fungal decay
- Choose this flooring if you want a lifetime warranty against termites & fungal decay and are not as concerned with small imperfections and knots in the appearance or seam gaps due to shrinkage from the pressure treating process

5/8" Engineered Tongue & Groove

- 5/8" Tongue and Groove, Engineered Panels
- Exceptional strength & stiffness for a flatter, more stable floor
- · Free of knots and patches with a thermally fused face
- Advanced resins are moisture resistant
- Choose this if you want a seamless floor with a virtually flawless appearance

Upgrade: Single-layer or double-layer ³/₄" Flooring. See Price List.

Standard floor designed for 300 lbs. POINT LOAD spread evenly over an area no less than 5 inches by 5 inches. Additional options are available. Upgrade to thicker flooring, 2x6" Joists and/or 12" On-Center Joists for a more heavy-duty floor.

2x6 Pressure Treated Joists 2x4 are Standard





12" On-Center Floor Joists 16" OC is Standard

Add-on Barriers & Insulation



House Wrap Vapor Barrier Recommended if you plan to insulate



Tar Paper Under Roofing Only Recommended for Shingle Roofs



Tech Shield & Silver Tech Radiant Heat Barrier



Bubble Wrap Insulation Under Metal Roofing & Siding Vertical Metal Siding Only









For Buildings with Painted LP Smart Panel Upgrade to 16" Trusses (Standards is 16" On-Center Studs and 24" On-Center Trusses)









No Strings Attached

Our low monthly rental rates are comparable to mini-warehousing rates. Our no strings attached plan allows you to have your own storage facility at your home or business, when and where you need it. The rental agreement is on a month-to-month basis, meaning you have the flexibility to turn in the building at any time for any reason. WHY PAY RENT, WHEN YOU CAN RENT TO **OWN** (See dealer for details.)

Early Payoff / 90 Days Same As Cash

Payoff anytime with no penalty. There is also a discount off the rental balance for those who pay off early. If you decide to pay off the building within 90 days, we'll waive the entire cost of lease services.

Available RTO terms may change by location. See your local dealer for details. The Rent-to-Own transaction is a rental-purchase agreement. You will not own the merchandise until the total amount necessary to acquire ownership is paid in full or you exercise your early purchase option ("EPO").

Five Year Limited Warranty

Limited Lifetime Warranty

We offer you peace of mind. With a limited 5-year warranty backed by a company that has been in business since 1997, you can trust that Old Hickory will be there if you need them. With our warranty written, there will be no surprises in the rare event of a claim.

Against termite damage and fungal decay on all pressure treated wood, including pressure treated skids and floor joists (on all models).



SCAN OR CODE TO VIEW WARRANTY

30 Year Limited Warranty On Metal &

50 Year Manufacturer's Warranty On LP Smart Siding

All metal roofing & siding comes with a 30-year limited warranty against rust through. For LP Smart Panel Siding, follow the link provided for more information: https://lpcorp.com/products/outdoor-living/products/trim-siding

Engineer Certified

Engineer Certified buildings are certified for local wind and snow load requirements (wind rating requires customer supplied anchors). See Price Lists for wind and snow load specifications. A standard set of engineered plans are available upon request after purchase of a building. We employ a full-time engineer for quick turnaround for custom plans or builds. Visit our website or consult your local dealer for more details.

Price does not include anchors. Additional options are available – see dealer/website for more details. Extra charges apply for custom plans, calculations or elevations. Designed to meet IBC standards – not guaranteed for every local jurisdiction. Our buildings are classified as Minor Storage Facilities (Occupancy Category 1) and not intended for any other use. Economy style Buildings and Metal Buildings are not certified as a standard. These can be built as certified for an additional charge.

Free Delivery & Easy Setup Within 30 Miles

We will provide you with a quick and efficient delivery experience. Delivery site must be accessible with a truck and trailer. NO SITE PREPARATION NECESSARY if site is accessible with truck and trailer and site is NO MORE THAN 3 FEET OUT OF LEVEL. FIRST 30 MILES FREE. Over 30 miles subject to additional charge.

FREE SETUP includes leveling the building to the specifications on our blocking diagram (customer may request a copy from dealer), starting with one corner at ground level and raising it up to a maximum of 3 feet. If leveling requires 1 foot or less, pressure treated wood shims may be used. Customers who require their building to be set on concrete blocks must have them ready PRIOR to delivery OR have a clear agreement with the driver to supply the blocks at a price to be negotiated with the driver. It is the customer's responsibility to decide if ground conditions are unsuitable for delivery.



Low Price Guarantee

We'll match any competitor's advertised price for the same quality building.

The competitor's building must have the same or better quality materials and features. Consumers MUST provide an official quote on competitor letterhead, or show pricing in a brochure or on a price sheet that shows the building's size, type and add-on features. The LOW PRICE GUARANTEE excludes competitor discounts on used or aged building inventory. Old Hickory reserves the right to make final price matching decisions.

Build On Site

LEAD TIMES VARY BY LOCATION. NOT AVAILABLE IN ALL AREAS. Old Hickory Buildings offers a build-on-site program for those situations where delivery is not an option or a customer wants a customized solution. See your dealer for more information. Old Hickory Buildings cannot paint, urethane or water seal on-site buildings. Paint/Stain/Water Sealer is NOT included in the price and the painting/ staining/sealing is not available as part of the built on site service. We also do not sell paint, stain or urethane. 8' walls on Lofted Barn build on site is an additional cost. Build on site requires additional fees paid to the builder. See local dealer for details.

Exceptions & Conditions

• 12' wide and wider buildings are measured across the eaves due to DOT regulations (all others are measured from outside corners).

• Free Delivery covers one trip up to 30 miles one way. Trips over 30 miles are subject to additional mileage fees. See dealer for details.

Old Hickory Buildings, LLC and its associates are not responsible for permits, snow/wind load requirements, covenant searches, restrictions, setbacks, yard damage, or underground damage. In very rare cases, underground footers may be required by local building codes. Old Hickory Buildings does not offer digging or footer services, and these are not included in free set up, however we can work with customer or contractor when required for an additional cost. Please contact your local Building Inspector and/or Homeowner's Association for information on requirements and restrictions.

Old Hickory has the right to refuse any sale prior to the time when it is accepted and approved by Old Hickory's corporate office and the building is set up at customer's location.

2.23.24 (OHB_STD_GATEFOLD_V002) Old Hickory Buildings, LLC ©Copyright 2024 All rights reserved.

TIKTOK.COM/@OLDHICKORYBUILDINGS PINTEREST.COM/OLDHICKORYBUILDINGS OLDHICKORYBUILDINGS.COM FACEBOOK.COM/OLDHICKORYBUILDINGS INSTAGRAM.COM/OLDHICKORYBUILDINGS







· · call ·		The series of the series of	
SIZE	CASH PRICE*	RENT TO OWN (36 MO)	RENT TO OWN (60 MO)**
-		• •	-
8x10	\$3,575	\$16551	\$132 ⁴¹
8x12	\$3,795	\$175 ⁶⁹	\$140 ⁵⁶
8x16	\$4,295	\$198 ⁸⁴	\$15907
10x10	\$4,075	\$188 ⁶⁶	\$150 ⁹³
10x12	\$4,395	\$203 ⁴⁷	\$16278
10x14	\$4,845	\$224 ³¹	\$17944
10x16	\$5,145	\$238 ¹⁹	\$190 ⁵⁶
10x20	\$6,175	\$28588	\$22870
12x16	\$6,325	\$292 ⁸²	\$234 ²⁶
12x20	\$7,095	\$32847	\$262 ⁷⁸
12x24	\$8,475	\$392 ³⁶	\$313 ⁸⁹
12x28	\$9,745	\$451 ¹⁶	\$360 ⁹³
12x30	\$10,225	\$473 ³⁸	\$37870
12x32	\$10,425	\$482 ⁶⁴	\$38611
12x36	\$11,375	\$526 ⁶²	\$421 ³⁰
12x40	\$12,145	\$562 ²⁷	\$449 ⁸¹
14x24	\$10,995	\$509 ⁰³	\$407 ²²
14x28	\$12,475	\$57755	\$462 ⁰⁴
14x32	\$14,075	\$651 ⁶²	\$521 ³⁰
14x36	\$15,175	\$70255	\$562 ⁰⁴
14x40	\$16,125	\$746 ⁵³	\$597 ²²
≻16x24	\$13,175	\$609 ⁹⁵	\$487 ⁹⁶
≻16x28	\$14,945	\$691 ⁹⁰	\$553 ⁵²
≻16x32	\$16,875	\$781 ²⁵	\$62500
≻16x36	\$18,225	\$843 ⁷⁵	\$67500
≻16x40	\$19,345	\$895 ⁶⁰	\$716 ⁴⁸
Up to 8' of loft included in price. Additional charges apply if over 8'. No discount for subtracting loft. > 16' wide buildings not available in all areas.			

LOFTED BARNS

Wall height is 6'3'

STANDARD BUILDINGS

Choose a Standard Building Style & Size Then choose an add-on package below Your package price is added to the standard building price

- · One color paint/water sealer included in prices. Urethane and additional colors are extra (excluding Build On Site).
- *Prices shown include 3% discount offered for purchases made with cash or check. Credit card purchases are not eligible for the discounted price and will be priced 3% higher.
- **Not available at all locations. See dealer for details. • ESCORTS MAY BE EXTRA: A small number of local jurisdictions exceed state requirements and require additional escorts. Old Hickory will not charge the
- customer for any escorts which are required by state law, however if any additional escorts are needed the customer will be notified prior to delivery and charged upon delivery. See dealer to see if you are in an area where these charges apply.

	TY SHEDS '3" walls (7'/8' a	avail)	ENGINEER
		RENT TO	RENT TO
SIZE	CASH PRICE*	OWN (36 MO)	OWN (60 MO)**
8x8	\$2,645	\$122 ⁴⁵	\$97 ⁹⁶
8x10	\$2,845	\$131 ⁷¹	\$105 ³⁷
8x12	\$3,075	\$142 ³⁶	\$11389
8x16	\$4,045	\$187 ²⁷	\$149 ⁸¹
10x10	\$3,575	\$165 ⁵¹	\$132 ⁴¹
10x12	\$3,825	\$177 ⁰⁸	\$141 ⁶⁷
10x14	\$4,445	\$205 ⁷⁹	\$164 ⁶³
10x16	\$4,625	\$214 ¹²	\$171 ³⁰
10x20	\$5,825	\$269 ⁶⁸	\$215 ⁷⁴
12x16	\$5,695	\$263 ⁶⁶	\$210 ⁹³
12x20	\$6,495	\$300 ⁶⁹	\$240 ⁵⁶
12x24	\$7,545	\$349 ³¹	\$279 ⁴⁴
12x28	\$8,575	\$396 ⁹⁹	\$317 ⁵⁹
12x30	\$9,125	\$422 ⁴⁵	\$337 ⁹⁶
12x32	\$9,575	\$443 ²⁹	\$354 ⁶³
12x36	\$10,345	\$478 ⁹⁴	\$383 ¹⁵
12x40	\$10,995	\$509°3	\$407 ²²
14x24	\$10,075	\$46644	\$373 ¹⁵
14x28	\$11,275	\$521 ⁹⁹	\$417 ⁵⁹
14x32	\$12,925	\$598 ³⁸	\$478 ⁷⁰
14x36	\$14,425	\$667 ⁸²	\$534 ²⁶
14x40	\$15,545	\$719 ⁶⁸	\$575 ⁷⁴
▶16x24	\$12,045	\$557 ⁶⁴	\$446 ¹¹
▶16x28	\$13,595	\$629 ⁴⁰	\$503 ⁵²
▶16x32	\$15 475	\$71644	\$573 ¹⁵

\$18,645 16' wide buildings not available in all areas.

\$17,245

►16x36

>16x40

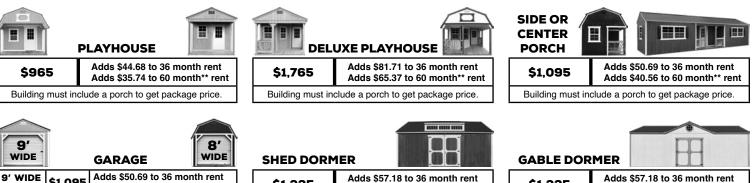
\$79838

\$863¹⁹

\$63870

\$690⁵⁶

ADD-ON PACKAGES



Adds \$50.23 to 36 month rent 8' WIDE \$1,085 DOOR Adds \$40.19 to 60 month** rent Building must include a garage door and house-style door to qualify for package price.

Adds \$40.56 to 60 month** rent

Adds \$57.18 to 36 month rent \$1,235 Adds \$45.74 to 60 month** rent Available only on Utility Sheds

\$1,235	Adds \$57.18 to 36 month rent Adds \$45.74 to 60 month** rent		
Available only on Utility Sheds.			

ENGINEER CERTIFIED



9

WIDE

DOOR

\$1.095

Engineer Certified buildings are certified for 30 psf Ground Snow Load & 105 mph winds (wind rating requires customer supplied anchors).

ONLINE 3D BUILDER

Visit orders.oldhickorybuildings.com/myquote or use a tablet to scan the QR code to the right to check out our 3D Build & Price tool. It can help you design the building of your dreams and obtain a price directly from your nearest dealer!



RENT TO OWN SECURITY DEPOSITS *

\$100: 8' & 10' wide buildings		
\$200: 12' wide buildings		
\$1,000: 14' wide buildings		
\$1,500: 16' wide buildings		
*Excludes Animal Shelters & Build On Site		

SPECIALTY BUILDINGS

METAL SHEDS



BARNS (NON-LOFTED) Wall height is 4'

SINGLE SLOPE

14x36

14x40

SIZE	CASH PRICE*	RENT TO OWN (36 MO)	RENT TO OWN (60 MO)**
8x8	\$2,475	\$114 ⁵⁸	\$91 ⁶⁷
8x10	\$2,645	\$122 ⁴⁵	\$97 ⁹⁶
8x12	\$2,825	\$130 ⁷⁹	\$104 ⁶³
8x16	\$3,575	\$165 ⁵¹	\$132 ⁴¹
10x10	\$3,245	\$150 ²³	\$120 ¹⁹
10x12	\$3,425	\$158 ⁵⁶	\$126 ⁸⁵
10x14	\$3,925	\$181 ⁷¹	\$145 ³⁷
10x16	\$4,075	\$188 ⁶⁶	\$150 ⁹³
10x20	\$4,925	\$228 ⁰¹	\$182 ⁴¹
12x16	\$5,275	\$244 ²¹	\$195 ³⁷
12x20	\$6,175	\$285 ⁸⁸	\$228 ⁷⁰
12x24	\$7,245	\$335 ⁴²	\$268 ³³



Front height increases with width RENT TO **RENT TO** CASH OWN OWN SIZE PRICE* (60 MO)** (36 MO) \$3,250 \$4,220 <u>\$1</u>50⁴⁶ <u>\$1</u>20³⁷ 8x12 \$195³⁷ <u>\$15630</u> 8x16 \$173⁶¹ \$138⁸⁹ \$3,750 10x10 \$148¹⁵ \$171¹¹ \$4,000 \$4,620 \$185¹⁹ \$213⁸⁹ 10x12 10x14 \$222²² <u>\$17778</u> 10x16 \$4,800 <u>\$27</u>7⁷⁸ \$222²² \$6,000 10x20 \$271⁷⁶ <u>\$2</u>17⁴¹ \$5,870 12x16 \$<u>3</u>08⁸⁰ \$247⁰⁴ 12x20 \$6,670 \$35741 \$285⁹³ \$7,720 \$8,750 12x24 \$40509 \$32407 12x28 \$9,300 \$43056 \$34444 12x30 \$36111 \$451³⁹ 12x32 \$9,750 <u>\$487⁰⁴</u> \$389⁶³ \$10,520 12x36 \$517¹³ \$41370 12x40 \$11,170 <u>\$47454</u> \$379⁶³ 14x24 \$10,250 \$530⁰⁹ \$42407 14x28 \$11,450 \$60648 \$485¹⁹ \$13,100 14x32 \$<u>675</u>93 \$54074

\$72778

\$14,600

\$15,720

Wa	all height is 6'7	"	
SIZE	CASH PRICE*	RENT TO OWN (36 MO)	RENT TO OWN (60 MO)**
10x10	\$3,025	\$140 ⁰⁵	\$112 ⁰⁴
10x12	\$3,345	\$154 ⁸⁶	\$123 ⁸⁹
10x16	\$3,895	\$180 ³²	\$144 ²⁶
10x20	\$4,345	\$201 ¹⁶	\$160 ⁹³
12x16	\$4,795	\$221 ⁹⁹	\$177 ⁵⁹
12x20	\$5,275	\$244 ²¹	\$195 ³⁷
12x24	\$6,095	\$282 ¹⁸	\$225 ⁷⁴
12x28	\$6,775	\$313 ⁶⁶	\$250 ⁹³
12x32	\$7,545	\$349 ³¹	\$279 ⁴⁴
CERTIFIED MODELS: Additional 5%			

METAL LOFTED BARNS Wall beight is 6'7"

	all neight is 6.7	1	and the second distance in the second distanc
SIZE	CASH PRICE*	RENT TO OWN (36 MO)	RENT TO OWN (60 MO)**
8x10	\$3,175	\$146 ⁹⁹	\$117 ⁵⁹
8x12	\$3,345	\$154 ⁸⁶	\$123 ⁸⁹
8x16	\$3,675	\$170 ¹⁴	\$1361
10x10	\$3,895	\$180 ³²	\$144 ²⁶
10x12	\$4,045	\$187 ²⁷	\$149 ⁸¹
10x16	\$4,775	\$221 ⁰⁶	\$176 ⁸⁵
10x20	\$5,275	\$244 ²¹	\$195 ³⁷
12x16	\$5,695	\$263 ⁶⁶	\$210 ⁹³
12x20	\$6,445	\$298 ³⁸	\$238 ⁷⁰
12x24	\$7,125	\$329 ⁸⁶	\$263 ⁸⁹
12x28	\$7,875	\$364 ⁵⁸	\$291 ⁶⁷
12x32	\$8,575	\$396 ⁹⁹	\$317 ⁵⁹
CERTIFIED MODELS: Additional 5%			

OPTIONS & ADD-ONS

WINDOWS & DOORS (* Available on Metal Buildings) 18" Octagonal Window (Not available with Vertical Metal Siding) \$105 24" x 27" Loft Window (In loft only; does not fit above Garages) \$105 * 2' x 3' Single Pane Window \$105 * 2'x 3' Double Pane Window \$240 * 3' x 3' Single Pane Window \$120 * 3' x 3' Double Pane Window \$310 Shutter Trim (Per window) \$60 10" x 35" Window (Fits 4' single barn door) \$120 (Not available with Vertical Metal siding) 10" x 29" Window (Fits 3' single & double barn door) \$100 (Not available with Vertical Metal siding) * Single 3' Barn Door (Matching building materials) \$80 Single 3' Barn Door With Window \$180 * Single 4' Barn Door (Matching building materials) \$110 Single 4' Barn Door With Window \$230 * Double Barn Doors (Matching building materials) \$165 **Double Barn Doors With Windows** \$365 Solid House Door (Opens in & to the right only) \$360 9-Lite House Door (Opens in & to the right only) \$440 **Opening Loft Door** (Lofted Barns only) \$60 8' wide x 7' tall Garage Door (Wall must be at least 10' wide x 8' tall) * \$805 (12" on center floor joists included) (10' wide require 2 additional skids) 9' wide x 7' tall Garage Door (Wall must be at least 12' wide x 8' tall) * \$820 (12" on center floor joists included)

\$58²²²

PAINT & URETHANE OPTIONS

One Standard Paint Color on Siding & Trim	Free
Upgrade to Urethane or Custom Paint on Siding & Trim (on 8' & 10' wide)	Add \$100
Upgrade to Urethane or Custom Paint on Siding & Trim (on 12' or wider)	Add \$200
Each Additional Standard Paint Color (on trim, doors, and/or shutters)	\$70
Upgrade to Urethane (on doors and/or shutters only)	Add \$75
Upgrade to Custom Paint Color (on trim, doors and/or shutters)	Add \$75

ANIMAL SHELTERS Wall height is 8'

	CASH	RENT TO OWN	RENT TO OWN	
SIZE	PRICE*	(36 MO)	(60 MO)**	
8x12	\$3,250	\$150 ⁴⁶	\$120 ³⁷	
8x16	\$4,220	\$195 ³⁷	\$156 ³⁰	
10x10	\$3,750	\$173 ⁶¹	\$138 ⁸⁹	
10x12	\$4,000	\$185 ¹⁹	\$14815	
10x14	\$4,620	\$213 ⁸⁹	\$17111	
10x16	\$4,800	\$222 ²²	\$177 ⁷⁸	
10x20	\$6,000	\$277 ⁷⁸	\$222 ²²	
12x16	\$5,870	\$271 ⁷⁶	\$217 ⁴¹	
12x20	\$6,670	\$30880	\$247 ⁰⁴	
12x24	\$7,720	\$35741	\$285 ⁹³	
12x28	\$8,750	\$405 ⁰⁹	\$324 ⁰⁷	
12x30	\$9,300	\$430 ⁵⁶	\$34444	
12x32	\$9,750	\$451 ³⁹	\$36111	
12x36	\$10,520	\$487 ⁰⁴	\$389 ⁶³	
12x40	\$11,170	\$517 ¹³	\$413 ⁷⁰	
14x24	\$10,250	\$474 ⁵⁴	\$379 ⁶³	
14x28	\$11,450	\$530 ⁰⁹	\$424 ⁰⁷	
14x32	\$13,100	\$606 ⁴⁸	\$485 ¹⁹	
14x36	\$14,600	\$675 ⁹³	\$540 ⁷⁴	
14x40	\$15,720	\$727 ⁷⁸	\$582 ²²	
▶16x24	\$12,220	\$56574	\$452 ⁵⁹	
▶16x28	\$13,770	\$637 ⁵⁰	\$51000	
▶16x32	\$15,650	\$724 ⁵⁴	\$579 ⁶³	
≻16x36	\$17,420	\$806 ⁴⁸	\$645 ¹⁹	
▶16x40	\$18,820	\$871 ³⁰	\$697 ⁰⁴	
➤ 16ft wide b		vailable in all a	ireas.	
		Iter Options		
Additional Stalls	\$485 each (requires minimum 12ft of length per stall, not including tack room)			
Tack Room	\$130 p	er ft of building	g length	
Interior Tack	Interior Tack Room Placement \$485			
ANIMAL SHELTER SECURITY DEPOSITS				
	\$200: 8' & 10' wide buildings			
\$400: 12' wide buildings				
\$1,000: 14' wide buildings				
\$2,000: 16' wide buildings				

SIDING OPTIONS

T1-11 Pressure Treated OR LP Smart Panel	No Charge		
Vertical Metal Siding & Roofing Mounted On Girts & Purlins	No Charge		
Vertical Metal Siding & Roofing Mounted On OSB Sheathing	Add 5%		
Bubble Wrap Insulation Under Metal Roofing	Add 3%		
Bubble Wrap Insulation Under Metal Siding	Add 5%		
Vertical Metal Siding - Choose up to 3 different metal colors at no additional charge: (1)Walls (2)Wall Trim (3)Roof & Roof Trim* (*roof trim			
must be same color as roof panels)			

FLOORING OPTIONS (*	Available on Metal Buildings)
---------------------	-------------------------------

* Additional Skids (Each)	\$5/ft
* 3/4" Flooring	\$0.60/sq ft
* 2x6 Floor Joists (Standard on 14' & 16' wide buildings)	\$0.40/sq ft
* 12" On Center Floor Joists (Standard on Garages)	\$0.40/sq ft

OTHER OPTIONS (* Available on Metal Buildings)	
House Wrap Vapor Barrier (On walls only)	\$1.75/sq ft
Tar Paper (Under roofing only. Recommended for shingle roofs.)	\$1.75/sq ft
Tech Shield Radiant Barrier On Roof	Add 2%
Silver Tech Radiant Barrier On Smart Panel Walls	Add 3%
7' Tall Walls (81" inside) (Utilities)	\$175
8' Tall Walls (92" inside) (Utilities)	\$175
* Workbench (Priced per foot of width)	\$17/ft
* Shelves (3 tier) (Priced per foot of width)	\$17/ft
* Loft (Priced per foot of depth)	\$28/ft
Extra Porch Post	\$50 each
Porch Railing	\$17/ft
6" Front & Back Roof Overhang (Gable End Walls)	\$275
7/12 Pitch (6' & 7' walls only) (Utility only) (8', 10' & 12' wide only)	\$275
16" On Center Trusses (Painted only)	\$0.40/sq ft
16" On Center Studs & Trusses (Treated only)	\$1.00/sq ft
Special Order Metal Roof Color (Excluding Metal Buildings)	\$60
Sunburst Spindle Upgrade (Per Building)	\$50

