



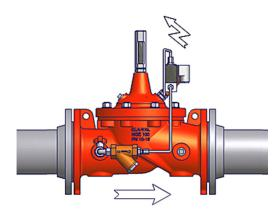
On/Off Electrical Remote Control Valve


3-Way Solenoid Valve 311-D or 311-C

Simple, Reliable and Accurate

- Completely Automatic Operation
- Easy Adjustment and Maintenance
- Quality Approved Materials
- World Wide Support

CLA-VAL SERIES 136 Main Function





The CLA-VAL SERIES 136 Solenoid Control Valve is a Step by Step Control Valve.

▶ CLA-VAL 136E/D-01 & -03 Typical Application

The CLA-VAL 136E/D-01 & -03 Solenoid Control Valve is an On/Off Control Valve which either fully opens when the solenoid is energized or fully closes when the solenoid is de-energized.

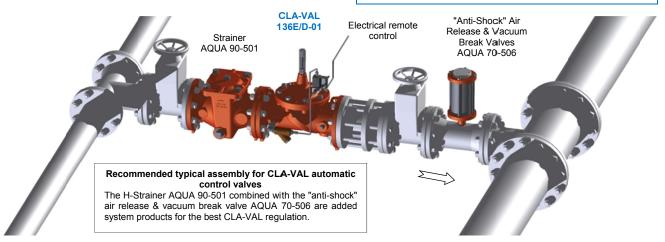
The CLA-VAL 136E/D-01 & -03 is typically designed for industrial uses like control of process water for batching, mixing, washing or other on/off applications.

The CLA-VAL 136E/D-01 & -03 can also be used as a Level Control Valve by using a float switch sending an electrical signal to open or close the valve

Make your Valve even Better!

LFS Option? Control Low flows or night flows KO Option? Extend valve life with Anti-Cavitation trim KG1 Option? Use stem cleaning for harsh water Maintenance? Check on periodic maintenance Environment? Adapt to high temperatures or frost risk Add hydlraulic safety back-up to your valve Security? Protection? Remove excessive system overpressures Corrosion? Protect your valve with upgraded materials

Not just Products but Solutions: contact CLA-VAL!



► CLA-VAL Europe www.cla-val.ch cla-val@cla-val.ch 1 - 136001DE D 12/18