

SKG



SKG-HP

High Pressure Slurry Knife Gate Valves

SKG





SKG-HP Front View



SKG-HP Side View

SKG-HP's purpose is to solve typical and perennial valve problems. We achieve this by providing quality valves that provide the lowest cost of ownership and operation, highest reliability and minimum lifetime maintenance.


The SKG-HP range of high pressure knife gate valves features a packingless design, replaceable elastomer sleeves and is enclosed for severe slurry applications.

Design Features and Advantages

- 740 psi CWP (51 bar) pressure rating for all sizes
- Bi-directional flow and shut-off resulting in zero downstreamleakage
- No metal parts in contact with the flowing media when the valve is in the fully open position
- No seat cavity for unwanted solids to build-up and prevent full gate closure
- Field replaceable heavy duty elastomer sleeves
- · Suitable for wet or dry service
- A heavy duty frame design which consists of two cover plates that fully enclose the gate, spindle and clevis. The cover plates protect these components from slurry splatter that can harden and affect the operation of the valve. The cover plates are light weight for easy removal upon servicing and maintenance. The cover plates allow for easy mounting of proximity switch sizes. Proximity switches are protected by robust covers to prevent damage during transport and operation.
- Standard open and closed indicators
- Standard provision for lockouts in the open and closed position.
- The top bracket is designed to accept manual, pneumatic, electric or hydraulic actuation for easy conversion in the field.

World Class Performance







SKG-HP in Open Position

SKG-HP in Closed Position

Sealing Principle

When the valve is fully opened the two identical elastomer sleeves push against each other to form a cavity free, bubble tight seal to contain the line pressure.

When the gate moves from the open to closed position, the gate seperates the facing sleeves until it completely closes and seals the bore from both directions.

As the gate strokes, the gate tip creates a gap between the facing sleeves allowing media that could potentially clog or jam the valve to be purged to atmosphere.

The SKG-HP valve utilizes an integrally moulded encapsulated stiffener ring to maintain the rounded shape of the sleeves under heavy shearing forces associated with high pressure applications.

Specifications

	SKG-HP					
Size Range	3" - 24 " (DN80-DN600)					
Pressure	740psi CWP (51bar)					
Test Pressure	Body & Seat tested to 1.1 x CWP					
Body	Fusion Bonded Epoxy Ductile Iror (ASTM A536-84 Gr 60-42-10) body with Fusion Bonded Epoxy coated angular support and cover					
Sleeves	Natural Rubber - Standard					
Gate	SAF 2205					
Retainer Flange	Natural Rubber Encapsulated Mild Steel					
Flange Drilling	ANSI B16.5 Class 300 AS 2129 Table F & G EN 1092 PN40					

Optional

Sleeves

EPDM

Gate

Different gate materials available on request

Actuators

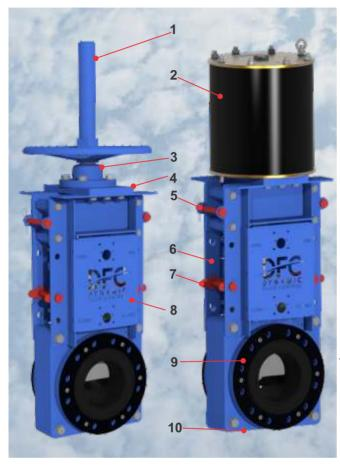
Manual (80-200mm/3"- 8" only), Manual bevel gear, pneumatic, electro-mechanical and hydraulic

Purge Ports

Removable bottom cover with flush-out connections

SKG





Features

- 1. **Spindle Cover** to protect the spindle against slurry splatter.
- 2. **Actuators** pneumatic, electric and hydraulic cylinder, manual bevel gear and hand wheel with rising stem
- 3. Thrust housing assembly generous oversizing of the thread length of the gunmetal (LG2) thrust nut ensures lowest possible thread loading for longevity. Sizes 12"(DN300) to 16"(DN400) comes standard with thrust bearings and smaller sizes are fitted with vesconite thrust pads.
- 4. **Top bracket** designed to accept manual, pneumatic or electric actuation without any modification.
- 5. **Lockout** provision for lockouts in the open and closed position (available on sizes 3"- 24")
- 6. **Heavy Duty Frame -** heavy duty frame to handle higher thrust associated with high pressure installations.
- 7. **Indicator** open and close indicators (standard)
- 8. **Cover plate -** design consists of two cover plates that enclose the gate, spindle and clevis. Light weight for easy removal upon servicing and maintenance.
- 9. Retainer flange standard on the SKG HP range
- 10. **Flush out connection** closure plate with flush-out connection (optional)

SKG-HP Specification

The heavy duty slurry knife gate valve shall be a flanged. bi-directional valve with a packingless design. The full port bore shall be formed by two heavy duty elastomer sleeves, one on either side of the gate. The roundness of the sleeve shall be maintained by an embedded stiffener ring near the sealing face. Upon closing, the gate will progressively separate the sleeves and once fully closed, will form a bubble tight seal with the upstream sleeve. The top assembly shall consist of a heavy duty frame and two cover plates that enclose the gate, spindle and clevis to protect these components from slurry splatter. The cover plate design will allow for easy mounting of proximity or limit switches. Steel proximity switch covers must be provided to prevent damage during transport and operation. Provision must be made for lockouts in the open and closed position with open and closed indicators. The top bracket must accept manual, pneumatic or electric actuation for easy conversion in the field.

Optional Coating for Advanced Service Life

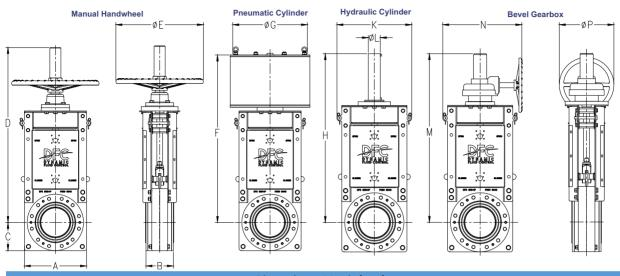
ZIROFLEX coating is a hard chromium coating that improves wear and acid resistance, has superior corrosion and heat resistance and has a high lubricity because of its lower coefficient of friction. It has a higher galling resistance and enhanced abrasion resistance and can easily be applied to any of the SKG HP blade material options.

ZIROFLEX - PERFORMANCE TABLE							
Coefficient of Friction	0.1 STATIC						
Temperature	200 °C						
Thickness	10 to 50 microns						
PH Range	0 to 14						
Abrassion Resistance	EXCELLENT						
Anti-Stick (Lubricity)	EXCELLENT						
Chemical Resistance	EXCELLENT						

World Class Performance



Dimensions of SKG-HP (High Pressure)



						D	imensi	ons - Me	tric (mı	m)					
Size DN	Α	В	С	D	ØE	F	ØG	н	K	ØL	M	N	P	STROKE	WEIGHT (kg) BARESHAFT
80	267	176	125	689	400	602	200	672	310	50	-	-	-	115	85
100	300	176	150	790	400	703	250	773	347	50	-	-	-	145	105
150	340	185	159	973	500	886	350	956	393	80	967	425	315	195	140
200	420	185	190.5	1225	500	1135	450	1205	482	100	1150	510	630	270	235
250	480	226	222.5	-	-	1283	550	1353	540	125	1340	665	630	315	330
300	521	258	260.5	-	-	1475	750	1546	601	125	1570	710	630	390	430
350	600	260	292	-	-	1688	750	1758	680	150	1750	745	630	420	590
400	680	279	324	-	-	-	-	2024	767	200	2030	885	630	530	775
450	740	321	355.5	-	-	-	-	2205	840	200	2235	945	630	580	1100
500	820	367	417.5	-	-	-	-	2480	920	250	2510	973	630	630	1450
600	1010	370	507.5	-	-	-	-	2825	1120	250	2785	1145	630	760	1950

	Dimensions - Imperial (inches)														
Size NPS	Α	В	С	D	ØE	F	ØG	н	К	ØL	M	N	Р	STROKE	WEIGHT (lbs) BARESHAFT
3	10.51	6.93	4.92	27.13	15.75	23.70	7.87	26.46	12.20	1.97	-	-	-	4.53	187.4
4	11.81	6.93	5.91	31.10	15.75	27.68	9.84	30.43	13.66	1.97	-	-	-	5.71	231.5
6	13.39	7.28	6.26	38.31	19.69	34.88	13.78	37.64	15.47	3.15	38.07	16.73	12.40	7.68	308.6
8	16.54	7.28	7.50	48.23	19.69	44.69	17.72	47.44	18.98	3.94	45.28	20.08	24.80	10.63	518.1
10	18.90	8.90	8.76	-	-	50.51	21.65	53.27	21.26	4.92	52.76	26.18	24.80	12.40	727.5
12	20.51	10.16	10.26	-	-	58.07	29.53	60.87	23.66	4.92	61.81	27.95	24.80	15.35	948.0
14	23.62	10.24	11.50	-	-	66.46	29.53	69.21	26.77	5.91	68.90	29.33	24.80	16.54	1300.7
16	26.77	10.98	12.76	-	-	-	-	79.69	30.20	7.87	79.92	79.92	24.80	20.87	1708.6
18	29.13	12.64	14.00	-	-	-	-	86.81	33.07	7.87	87.99	87.99	24.80	22.83	2425.1
20	32.28	14.45	16.44	-	-	-	-	97.64	36.22	9.84	98.82	98.82	24.80	24.80	3196.7
24	39.76	14.57	19.98	-	-	-	-	2824.5	44.09	9.84	109.65	109.65	24.80	29.92	4299.0

B = Installed face-to-face dimension

Face to Face dimensions (B) includes the counter / retainer flanges





Thrust & Torque Figures for SKG-HP

Working Pressure	5 Bar	10 Bar	15 Bar	20 Bar	25 Bar	30 Bar	35 Bar	40 Bar	45 Bar	50 Bar	51 Bar
Valve Size			SKG	HP Ran	ge - Min	imum R	equired	Thrust [kN] *		
DN80 (3")	1.8	2.8	3.7	4.7	5.7	6.6	7.6	8.6	9.5	10.5	10.7
DN100 (4")	2.6	4.1	5.7	7.2	8.7	10.2	11.7	13.2	14.7	16.2	16.5
DN150 (6")	5.1	8.5	11.9	15.3	18.7	22.1	25.5	28.9	32.3	35.7	36.4
DN200 (8")	8.4	14.5	20.5	26.6	32.6	38.7	44.7	50.8	56.8	62.8	64.1
DN250 (10")	12.5	22.0	31.4	40.9	50.3	59.8	69.2	78.7	88.1	97.6	99.5
DN300 (12")	16.9	30.5	44.1	57.7	71.3	84.9	98.5	112.1	125.7	139.3	142.0
DN350 (14")	22.8	41.3	59.8	78.3	96.9	115.4	133.9	152.4	170.9	189.5	193.2
DN400 (16")	29.6	53.8	78.0	102.1	126.3	150.5	174.7	198.9	223.1	247.3	252.1
DN450 (18")	37.3	67.9	98.5	129.1	159.8	190.4	221.0	251.6	282.2	312.8	319.0
DN500 (20")	44.9	82.7	120.5	158.3	196.1	233.9	271.7	309.5	347.3	385.1	392.7
DN600 (24")	63.8	118.2	172.6	227.0	281.5	335.9	390.3	444.8	499.2	553.6	564.5

Working Pressure	5 Bar	10 Bar	15 Bar	20 Bar	25 Bar	30 Bar	35 Bar	40 Bar	45 Bar	50 Bar	51 Bar
Valve Size		SKG HP Range - Minimum Required Torque [Nm] *									
DN80 (3")	7.2	11.1	15.0	18.9	22.7	26.6	30.5	34.3	38.2	42.1	42.9
DN100 (4")	10.6	16.6	22.7	28.7	34.8	40.8	46.8	52.9	58.9	65.0	66.2
DN150 (6")	20.5	34.1	47.7	61.3	74.9	88.5	102.2	115.8	129.4	143.0	145.7
DN200 (8")	42.1	72.3	102.6	132.8	163.1	193.3	223.5	253.8	284.0	314.3	320.3
DN250 (10")	75.2	131.9	188.6	245.3	302.0	358.7	415.4	472.1	528.8	585.5	596.8
DN300 (12")	119.3	215.7	312.1	408.4	504.8	601.2	697.5	793.9	890.3	986.6	1005.9
DN350 (14")	180.0	326.3	472.7	619.0	765.3	911.7	1058.0	1204.4	1350.7	1497.1	1526.3
DN400 (16")	255.0	463.6	672.2	880.9	1089.5	1298.1	1506.7	1715.3	1923.9	2132.5	2174.2
DN450 (18")	365.6	665.7	965.9	1266.0	1566.2	1866.3	2166.5	2466.6	2766.8	3066.9	3127.0
DN500 (20")	485.4	893.8	1302.1	1710.5	2118.8	2527.2	2935.5	3343.9	3752.2	4160.6	4242.2
DN600 (24")	810.1	1501.7	2193.2	2884.8	3576.4	4267.9	4959.5	5651.1	6342.7	7034.2	7172.6

Thrust and Torque figures based on safety factor 1.1 (Dependent on Friction Coefficients and Shaft Size)

To convert thrust in kN to lbf use: 1 kN = 224.8 lbf To convert torque in Nm to lbf.ft use: 1 Nm = 0.737 lbf.ft

Subject to Change Without Notice

World Class Performance



Applications

In-house developed and manufactured sleeves and elastomers, coupled with more than 40 years experience in polymer and rubber technology, ensure consistent quality and superior abrasion resistance in a wide range of mineral processing applications.

SKG's range of elastomers have a proven track record and were developed to maximize rebound resilience and elastic recovery to improve abrasion resistance and sealing performance in mineral processing slurries.

The SKG valve was developed and refined in conjunction with mineral processing end-users to solve the problems typically experienced in harsh mining conditions.

DFC has one of the largest installed bases of mineral processing valves in the world and manufacturing facilities in South Africa, Finland and the USA. With sales and support facilities in Australia, North and South America, Europe, Asia, the Middle East and Africa, DFC's staff and agents are readily available and committed to solving your problems and providing you with the best possible service wherever your business is located.

SKG-HP's are used in a wide array of industries and applications.

Examples include:

Mining Industry

- Grinding
- Size separation hydro cyclones
- Process water
- Flotation
- Thickening
- Tailings discharge
- Water reclamation

Coal Fired Power Plants

- Lime slurry
- Fly ash slurry
- Scrubber slurry
- Bottom ash
- FGD systems

Other industries

- Coal washing
- Steel
- Cement
- Chemical
- Phosphates



Platinum Slurry



IsaMill™ Inlet



Uranium Slurry



Coal Washing Plant

ELASTOMER QUALITIES SELECTION

Elastomer Type Abbreviaton	Natural Rubber NR	Ethylene Propylene Diene Monomer EPDM
Max continuous operating temp. (°F)	190	300
Max continuous operating temp. (°C)	88	149
Abrasion resistance	Excellent	Very Good
Generally resistant to	Moderate Chemicals, Organic Acids, Alcohols, Ketones, Aldehydes	Animal and Vegetable Oils, Ozone, Strong & Oxidizing Chemicals
Generally attacked by	Ozone, Strong Acids, Fats, Oils, Greases, Most Hydrocarbons	Mineral Oils & Solvents, Aromatc Hydrocarbons

World Class Performance Slurry Valves

RF Valve® and aiRFlex® pinch valves

The world's most complete line of pinch valves in standard ASME/ANSI B16, DIN and ISO face-to-face dimensions from 1" to 60" (DN25 to DN1500).

- Patented non-stretch, antitress folds in all elastomer tubes
- In-line elastomer tube change capability without removing the valve from the pipeline
- Most advanced wear sensing technology for preventative maintenance alert



Insamcor® MH and MLB slurry valves

Bi-directional wafer mono-flange knife gate valves suitable for end-of-line installation.

- Combination primary transverse seal and secondary stuffing box seal for severe applications
- Mechanically retained moulded seat with no seat pockets
- MH sizes 2" to 24" (DN50 to DN600)
- MLB sizes 28" to 48" (DN700 to DN1200)



Insamcor® LW semi-lugged slurry valves

Bi-directional wafer semi-lugged knife gate valve designed for slurry applications.

- Stuffing box seal to atmosphere
- Mechanically retained moulded seat with no seat pockets
- Self-cleaning flush out corners prevent slurry build-up in sealing area
- Easy mounting of proximity or limit switches
- · Sizes 2" to 24" (DN50 to DN600)



Saunders®A Type and KB Type diaphragm valves

Simplicity in design coupled with more than 75 years of cutting edge innovavon has resulted in the Saunders diaphragm's ability to handle a wider range of fluids than any other valve type.

- Available in weir and straight through type
- · Available in either flanged or screwed ends
- Various lining and diaphragm material options

DFC manufactures this range under license from CPFT Ltd and is only available in selected African countries.



The Americas Operations

RF Valves Inc.

1342-A Charwood Road Hanover, MD 21076, USA Tel: +1-410-850-4404 Fax: +1-410-850-4464

Tel: +1-410-850-4404 Fax: +1-410-850-44
Email: contact@rfvalve.com
Website: www.rfvalve.com

European Operations

European Operations

RF Valves, Oy. Tullitie 9.

53500 Lappeenranta, Finland

Tel: +358-20-758-1790 Fax: +358-20-785-1799

Email: rfvalves@rftek.fi Website: www.rfvalve.com

African Operations

Dynamic Fluid Control (Pty) Ltd

32 Lincoln Road,

Industrial Sites, Benoni South, South Africa Tel: +27-11-748-0200 Fax: +27-11-421-2749

Email:dfc@dfc.co.za
Website: www.dfc.co.za

Brazil Operations

DFC Brasil

Industria e Comeercio de Valvulas do Brasil Ltds Address: Rua Álvaro da Silveira, 40 - Santa Margarida

Belo Horizonte - Minas Gerais, Brasil

Tel: +55-31-3658-3656 Email address: rfq@rfvalve.com Website: www.rfvalve.com

Australian Operations - NSW Vent-O-Mat Australia

5 Vangeli St, Arndell Park, NSW, 2148 P.O. Box 156, Seven Hills, NSW, 1730 Tel: +61-2-8814-9699

Fax: +61-2-8814-9666

Email: sales@ventomat.com.au Website: www.ventomat.com.au