



Tuesday 1 November 2022 – Morning GCSE (9–1) Mathematics

J560/01 Paper 1 (Foundation Tier)

Time allowed: 1 hour 30 minutes

You must have:

• the Formulae Sheet for Foundation Tier (inside this document)

You can use:

- a scientific or graphical calculator
- geometrical instruments
- tracing paper



Please write clearly in black ink	Do not write in the barcodes.	
Centre number	Candidate number	
First name(s)		
Last name		

INSTRUCTIONS

- Use black ink. You can use an HB pencil, but only for graphs and diagrams.
- Write your answer to each question in the space provided. You can use extra paper if you need to, but you must clearly show your candidate number, the centre number and the question numbers.
- Answer **all** the questions.
- Where appropriate, your answer should be supported with working. Marks might be given for using a correct method, even if your answer is wrong.
- Use the π button on your calculator or take π to be 3.142 unless the question says something different.

INFORMATION

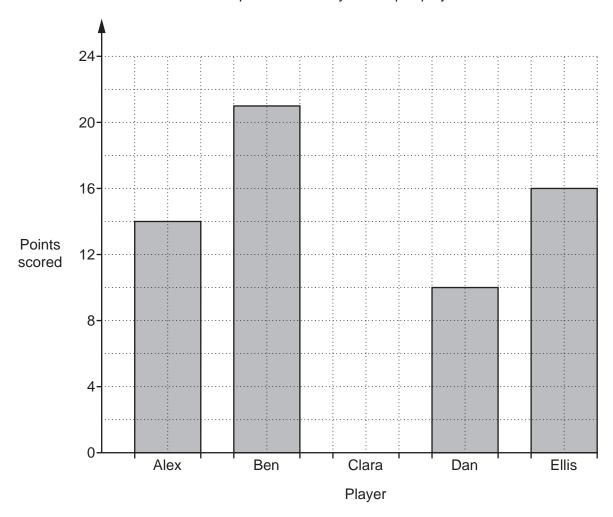
- The total mark for this paper is 100.
- The marks for each question are shown in brackets [].
- This document has 24 pages.

ADVICE

· Read each question carefully before you start your answer.

2
Answer all the questions.

1 The bar chart shows the number of points scored by some quiz players.





(a)[1]

(b) How many more points were scored by Alex than Dan?

(b)[1]

(c) Clara scored 13 points.

Complete the bar chart to show this information.

[1]

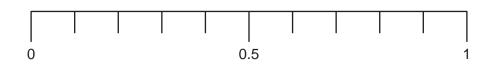
2	(a)	Wri	te down each of the following.			
		(i)	An even number between 11 and 17.			
		(ii)	A square number between 15 and 35.	(a)(i)	[1]]
		(iii)	The cube root of 64.	(ii)	[1]	
	(b)	3 is	a factor of 51.	(iii)	[1]]
		Fine	d a factor of 51 between 10 and 20.			
				(b)	[1]	1

4

Amit has 10 toy cars in a box.4 are red, 3 are blue, 2 are white and 1 is black.Amit takes a toy car at random.

Mark with an arrow $(\c \downarrow)$ the probability that the toy car is

(a) red,



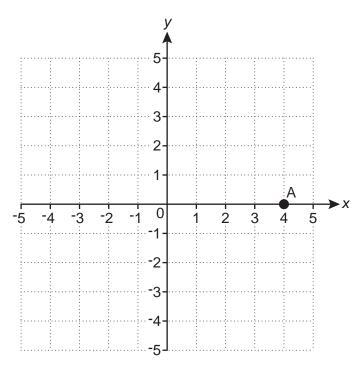
[1]

(b) green.



[1]

4 Point A is shown on this grid.



(a) Write down the coordinates of point A.

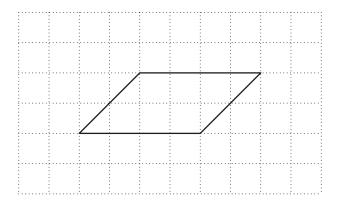
(a) (

(b) Plot point B on the grid at (3, -3).

[1]

PMT

5 (a) The diagram shows a parallelogram.



The parallelogram has rotation symmetry of order 2.

Mark the centre of rotation with a cross (X).

[1]

(b) On the grid below, draw a four-sided shape that has rotation symmetry of order 4.



[1]

6 Use one of these symbols \leq , = or > to make each statement true.

(a) 0.8
$$\frac{4}{5}$$

[1]

[1]

	6
7	Morgan makes 15 cakes. Each cake needs a piece of ribbon 18 cm long for decoration.
	Ribbon is only sold in rolls of 1.2 metres, which can then be cut into 18 cm pieces. One roll of ribbon costs 92p.
	Calculate the cost of the ribbon that Morgan must buy to decorate the 15 cakes. You must show your working.
	£[4]
	رح)
8	Blake changes £450 into dollars. £1 is worth 1.34 dollars.
8	Blake changes £450 into dollars.
8	Blake changes £450 into dollars. £1 is worth 1.34 dollars.
8	Blake changes £450 into dollars. £1 is worth 1.34 dollars. Blake says 450 ÷ 1.34 = 335.82
8	Blake changes £450 into dollars. £1 is worth 1.34 dollars. Blake says 450 ÷ 1.34 = 335.82 Therefore, £450 is worth 335.82 dollars. Is Blake correct or incorrect?
8	Blake changes £450 into dollars. £1 is worth 1.34 dollars. Blake says 450 ÷ 1.34 = 335.82 Therefore, £450 is worth 335.82 dollars. Is Blake correct or incorrect?
8	Blake changes £450 into dollars. £1 is worth 1.34 dollars. Blake says 450 ÷ 1.34 = 335.82 Therefore, £450 is worth 335.82 dollars. Is Blake correct or incorrect?
8	Blake changes £450 into dollars. £1 is worth 1.34 dollars. Blake says 450 ÷ 1.34 = 335.82 Therefore, £450 is worth 335.82 dollars. Is Blake correct or incorrect?

......[1]

PMT

9 (a) Simplify.

(i)
$$5r-7t-3r+2t$$

(ii)
$$a \times a \times a \times a \times a$$

(iii)
$$7b^5 \div b$$

(b) Factorise.

10 (a) One morning Harper records the first 50 vehicles to pass the school gate. Harper's results are shown in this table.

Type of vehicle	Number
Car	31
Lorry	3
Motorbike	7
Van	9

Use Harper's results to estimate the probability that the next vehicle will **not** be a motorbike.

ر م	[2]	1
(a)	 L4.	ı

- (b) One afternoon Reece records some vehicles that pass the school gate.
 - $\frac{2}{5}$ of the vehicles they record are cars.

For Reece's results, write down the ratio of cars to not cars. Give your answer in its simplest form.

11 Write a number in each box to make each statement true.

(a)
$$-7 = -11$$
 [1]

(b)
$$\frac{3}{2} \div 2 = \frac{3}{10}$$

(c)
$$\frac{2}{3} \times \frac{2}{3} = \frac{3}{5}$$

12	Here	e are the	e first fo	our terms of a sequ	uence.			
	7	15	23	31				
	(a)	Write d	lown the	e next term of the	sequence.			
						(a)	[1]
	(b)	Explair	n how y	ou worked out you	ır answer.			
							F4	1
							[1	J
	(c)	Explair	n why 8	0 is not a term in t	his sequence	€.		

	10
13	At the end of each day, a driver works out the mean distance they have driven so far that week.
	At the end of 5 days, the mean distance they have driven is 185.5 miles per day. At the end of 6 days, the mean distance they have driven is 190 miles per day.
	Work out how many miles the driver drove on the sixth day of that week.
	miles [4]

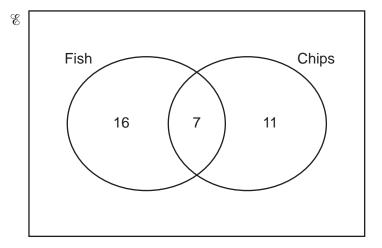
14 Box A contains 56 books. Box B contains 75 books.

Ling has read $\frac{5}{7}$ of the books in box A. Ling has also read the same number of books in box B.

Work out the fraction of the books in box B that Ling has read. Give your answer as a fraction in its lowest form.

.....[3]

15 A researcher asked 53 customers leaving a fish and chip shop what they had bought. The Venn diagram shows some of the results.



(a)	How many	customers	bought	chips	but not	fish?
-----	----------	-----------	--------	-------	---------	-------

(a)	[1]
-----	-----

(b) Complete the Venn diagram to show the number of customers who did not buy fish or chips. [2]

(c) One of the 53 customers is chosen at random.

Write down the probability that this customer bought fish.

(c)[2]

		13
16	(a)	Rearrange this formula to make <i>d</i> the subject.
		f = 5d + 4
		(a)[2]
	(b)	Use the formula
		v = u + at
		to find the final velocity, when
		 the initial velocity is 5 m/s the acceleration is 7.5 m/s²
		• the time is 6 seconds.

Turn over © OCR 2022

(b) m/s [2]

	14
17	The density of gold is 19.3 g/cm ³ . Sam has a gold nugget of volume 7.5 cm ³ .
	Calculate the mass of the gold nugget.
	g [2]
18	In 2019, comet A and comet B were both seen from Earth. Comet A is seen from Earth every 84 years. Comet B is seen from Earth every 105 years.
	Find the next year when both comets will be seen from Earth.

19	Eve is counting the photos on her phone.
	The ratio of the number of photos of her family to photos of her friends is 3:7
	She has 450 photos of her family.
	80% of the photos of her friends include Jack.

Work out how many of the photos of her friends include Jack.

 [4]

A	
1	n
	u

20	Rowan invests £4000 at a rate of 3.5% per year compound interest.
	Calculate the value of Rowan's investment after 5 years. Give your answer correct to the nearest penny .

£[3]

21 The table below shows the approximate population of three countries in 2020.

Country	Population
China	1.44 × 10 ⁹
Kiribati	1.19 × 10 ⁵
Tuvalu	1.18 × 10 ⁴

(a)	Calculate the approximate total population of Kiribati and Tuvalu in 2020
	Give your answer in standard form, correct to 3 significant figures.

(0)	F 4 1
(a)	 [4]

(b) Show that in 2020 the population of China was approximately 120 000 times the population of Tuvalu. [2]

18

22	A theatre has an	adult price	and a child	price for	their shows.
----	------------------	-------------	-------------	-----------	--------------

A group of 4 adults and 5 children paid a total of £136. A group of 3 adults and 2 children paid a total of £81.

Work out the price for one adult and the price for one child. You must show your working.

Price for one adult £	
Price for one child £	[5]

23 An examination has three pape	rs.
----------------------------------	-----

Paper 1 is marked out of 60.

Paper 2 is marked out of 40.

Paper 3 is marked out of 100.

The three marks are added together to form the total mark out of 200.

A student scored 65% on Paper 1 and 70% on Paper 2.

Find the mark they need to get on Paper 3 to achieve 64% of the total marks. You must show your working.

.....[5]

24 B is 12 km due east of A.C is south-east of A and on a bearing of 225° from B.

Complete the diagram to show the positions of A, B and C. Show clearly the values of all three angles in triangle ABC.

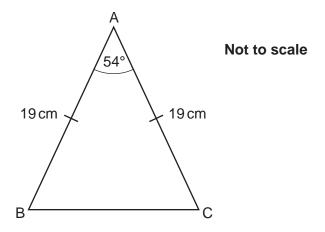
Scale: 1 cm represents 2 km



[4]

PMT

25 The diagram shows an isosceles triangle, ABC.



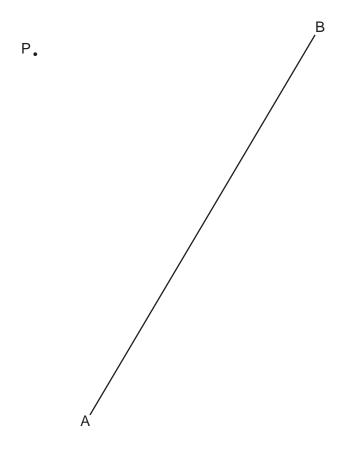
$$AB = AC = 19 \text{ cm}.$$

Angle $BAC = 54^{\circ}.$

Calculate the length of BC. You must show your working.

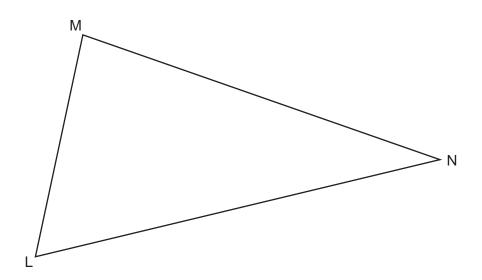
 cm	[5]

26 (a) Construct the perpendicular from the point P to the line AB.



[2]

(b) The diagram shows a field LMN.



A tree is to be planted in the field so that it is

- the same distance from the fences MN and ML and
- the same distance from corner M as from corner N.

Show, by construction, whether this can be done or cannot be done.

This be done. [5]

24

27 A bag contains 35 balls.

Each ball is either red or green.

The ratio of red balls to green balls is 3:2.

Work out the smallest number of balls of each colour that have to be added to the bag so that the ratio of red balls to green balls becomes 7 : 3. You must show your working.

Number of red balls added to the bag =

END OF QUESTION PAPER



Copyright Information

OCR is committed to seeking permission to reproduce all third-party content that it uses in its assessment materials. OCR has attempted to identify and contact all copyright holders whose work is used in this paper. To avoid the issue of disclosure of answer-related information to candidates, all copyright acknowledgements are reproduced in the OCR Copyright Acknowledgements Booklet. This is produced for each series of examinations and is freely available to download from our public website (www.ocr.org.uk) after the live examination series.

If OCR has unwittingly failed to correctly acknowledge or clear any third-party content in this assessment material, OCR will be happy to correct its mistake at the earliest possible opportunity.

For queries or further information please contact The OCR Copyright Team, The Triangle Building, Shaftesbury Road, Cambridge CB2 8EA.

OCR is part of Cambridge University Press & Assessment, which is itself a department of the University of Cambridge.