

# Office of Navajo Nation Scholarship & Financial Assistance 2019 Annual Report

## Statistical Profile: 2018 & 2019 Calendar Years

	2018	2019
No. of Students Requesting	13,210	13,269
Awards: (Students are counted once whether they receive one or more awards during a calendar year.)		
No. of Students Receiving Awards: (Students are counted once whether they receive one or more awards during the calendar year.)	6,680	6,598
Percentage of Students Funded: (The total number of students awarded from the total number of applicants Applicants are counted once.)	51%	50%
No. of Students Denied:	6,530	6,671
<b>Enrollment Status of Recipients:</b> Undergraduate Graduate	87% 13%	86% 14%
No. of Awards by Funding Source:		
Federal Navajo Nation, Trust, Corporate <b>Total</b>	5,008 4,204 9,212	4,578 4,666 9,251
Total Federal Fund Awards to: Need-Based Students Chief Manuelito Scholars Grand Total	7,079,947 6,567,605 <b>\$ 13,647,552</b>	7,912,833 5,501,717 <b>\$ 13,414,550</b>
Chief Manuelito Awards:		
Total No. of Student Awards Total Expended From All Sources Percentage From All Sources	2,519 \$ 8,525,684 35%	2,646 \$ 9,002,002 36%
Total Funding to: Undergraduate Students Graduate Students Grand Total	19,967,538 4,430,251 <b>\$ 24,397,789</b>	20,077,668 5,198,173 <b>\$ 25,275,841</b>
Average Award to: Undergraduate Students Graduate Students	\$2,523 \$3,416	\$2,151.92 \$3,713.96
No of Students Awarded: Undergraduate Students Graduate Students	5,773 907	5,648 950

### Office of Navajo Nation Scholarship & Financial Assistance

Chinle Agency Office onnsfachinle@navajo-nsn.gov 1-800-919-9269

Shiprock Agency Office onnsfashiprock@navajo-nsn.gov 1-866-223-6457

Crownpoint Agency Office onnsfacrownpointnm@navajo-nsn.gov 1-866-254-9913

Tuba City Agency Office onnsfatubacity@navajo-nsn.gov 1-866-839-8151

Ft. Defiance Agency Office onnsfacentral@navajo-nsn.gov 1-800-243-2956

Central Administration onnsfa\_adminl@navajo-nsn.gov 928-871-7444



### Apply online: www.onnsfa.org

### Deadline to apply:

2020-2021 Academic Year - Nov. 25, 2020

### **Financial Need-Based Awards**

(up to \$2,500 per semester)

Need-based funding is provided to students who demonstrate financial need according to the Financial Need Analysis (FNA) form submitted on their behalf by the school of attendance. Students in this category are deemed not to have sufficient personal or family resources to meet a college's or university's cost of attendance (e.g. tuition, books and housing).

Awards of up to \$2,500 per semester or \$5,000 per academic year are provided to students based upon their individual need assessment. Primary funding sources of need-based awards are PL 93-638 funds and Navajo Nation Funds.

### **No-Need-Based Awards**

(\$500 per semester)

No-need-based funding is provided to students, who are deemed to have enough resources to meet the cost of attendance at a college or university of their choice.

### **Chief Manuelito Scholarships**

(\$3,500 per semester)

Merit-based scholarships are provided students, who achieve a high grade point average and a commensurate ACT or SAT college test score. Students are required to complete courses in Navajo Language (1 unit) and Navajo Government (½ unit) prior to the application deadline to be considered for this scholarship. Full-time undergraduate students may also qualify for the Chief Manuelito scholarship under the 24/3 rule by completing 24 credit hours of college-level courses with a 3.0 GPA.

### **Graduate Student Awards**

(\$5,000 to \$10,000 per semester for 9-12 credit hours)

Grant awards are provided to Navajo students seeking graduate-level degrees.

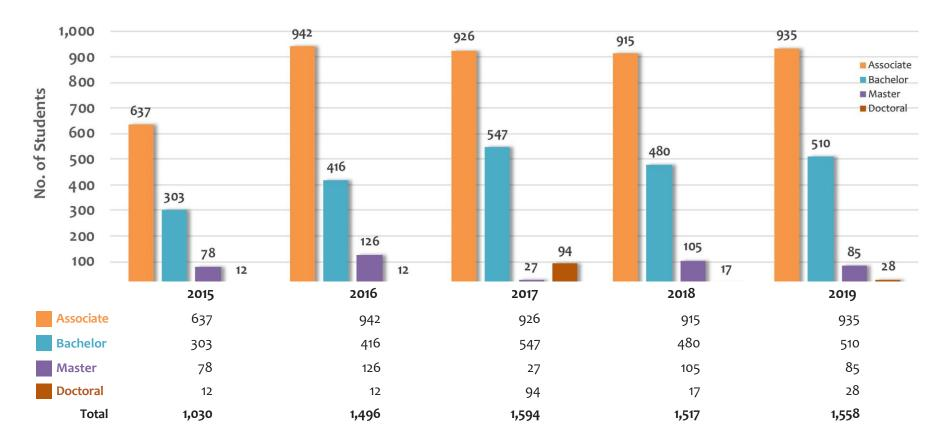
### Part-Time Undergraduate and Graduate Awards

(\$500 to \$750 per semester depending on courses)

Funding is available for eligible part-time undergraduate and graduate students. Part-time application requirements and award amounts vary.

# **Increasing Higher Education Attainment Rates**

### Number and Type of Degrees Attained by ONNSFA Award Recipients in Calendar Year 2019



## Degrees Pursued by Class Level in 2019



Undergraduates		# of Students		
	Associate	1,699		
	Bachelor	3,642		
	Certification	243		
	Undeclared	64		
	Total	5,648		

Graduates	# of Students
Master	656
Doctoral	271
Certification	7
Undeclared	16
Total	950

# **Summary of Awards by Funding Source**

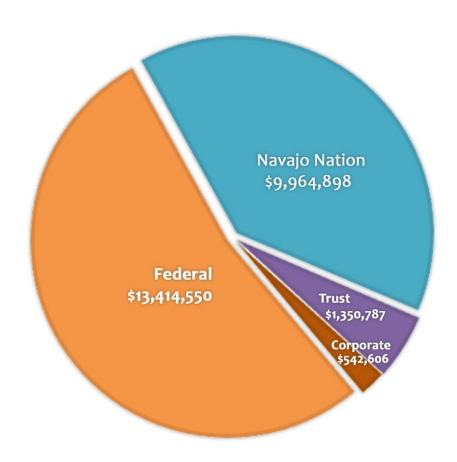
Total - All Sources

Federal Funds	Number of Awards	Total Award Amount
Chief Manuelito Scholarships	2,319	\$ 5,501,717
Need-Based	2,259	7,912,833
Total	4,578	\$13,414,550
Navajo Nation General Funds	Number of Awards	Total Award Amount
Chief Manuelito Scholarships	327	\$ 1,089,169
Need-Based	1,394	\$ 2,830,471
Sales Tax Revenue	469	\$ 1,364,159
Vocational	861	\$ 1,900,429
Teacher Education	250	\$ 546,409
Univ of Arizona College of Medicine	12	\$ 91,067
No-Need	13	\$ 12,250
Higher Education Grant	468	\$ 1,835,944
Fielding University	59	\$ 295,000
Total	3,853	\$ 9,964,898
Corporate Funds	Number of Awards	Total Award Amount
Chevron / P&M	308	311,000
Sussman	15	103,772
Kinder Morgan/El Paso	24	96,834
Navajo Nation Oil & Gas, Co.	7	31,000
Total	354	\$ 542,606
rust Funds	Number of Awards	Total Award Amount
Navajo Nation Graduate Trust	59	\$ 236,082
Navajo Nation Vocational Trust	140	300,890
Navajo Engineering & Construction Authority Trust	179	238,000
Tucson Electric Trust	25	54,500
ASU Law	20	279,699
UNM Law	36	244,616
Total	459	\$ 1,288,322

9,231

\$25,275,841

## **Funding Sources**



## 2019 Calendar Year

Federal Funds: 53 percent
General Funds: 40 percent
Trust Funds: 5 percent
Corporate Funds: 2 percent
Total: 100 %

## Calendar Year 2019

Total Awarded: \$25,275,841 Number of Awards: 9,251

From January 1 to December 31, 2019, the Office of Navajo Nation Scholarship and Financial Assistance awarded a total of \$25,275,841 in scholarships and financial aid. The total number of students, who received awards from the four funding sources equated to 6,598. The total number of awards made from all funding sources amounted to 9,251. The pie chart above illustrates the proportion of each funding source to the total amount administered by the ONNSFA.

### Federal Funds (BIA P.L. 93-638)

Total: \$13,414,550 No. Students Awarded: 0000 No. of Awards: 4,584

Federal funds, provided though a P.L. 93-638 contract with the Navajo Region Bureau of Indian Affairs, comprised about 53 percent of the funds awarded by the Navajo Scholarship Office. Federal funds are used to award undergraduate students with financial need as determined by the student's Financial Need

Analysis and also for merit-based awards to Chief Manuelito Scholars.

### **Navajo Nation General Fund**

Total: \$9,964,898 No. Students Awarded: 0000 No. of Awards: 3,854

Navajo Nation General Funds comprised about 40 percent of scholarship funds. These funds are used to provide awards to graduate students, undergraduates and students enrolled in the Navajo Teacher Education program.

### **Trust Funds**

Total: \$1,350,787 No. Students Awarded: 000 No. of Awards: 473

Interest revenue from trust funds comprised about 5 percent of funds awarded by ONNSFA in 2019. Policies for trust funds including the Graduate Trust Fund, the Navajo Engineering & Construction Authority Trust Fund, the Vocational Education Trust Fund and

Tucson Electric Funds stipulate that "10% of the fund [market value] shall be used as scholarship and financial assistance." Interest revenue from these sources fluctuate from year-to-year based upon market value.

### **Corporate Funds**

Total: \$542,666

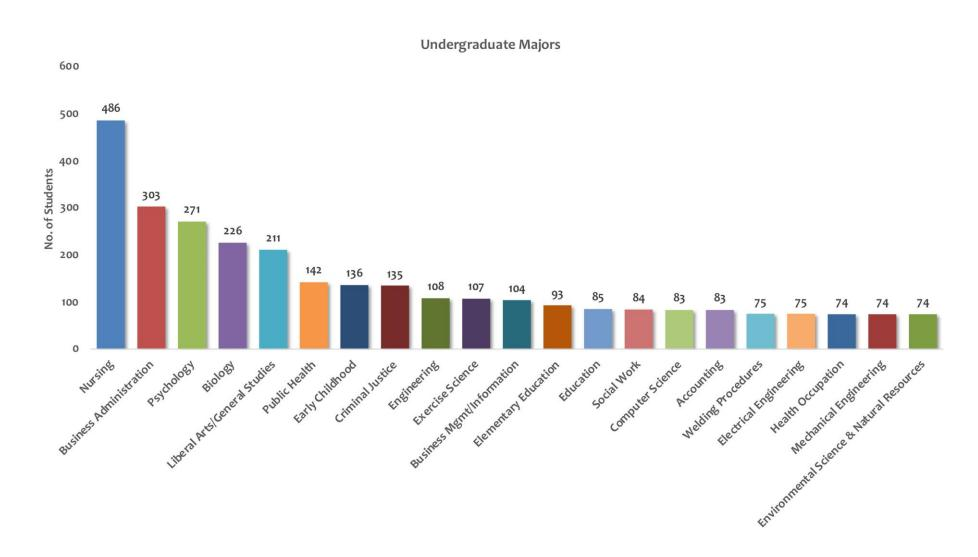
No. Students Awarded: 000

No. of Awards: 354

Contributions from corporations comprised about 2 percent of the total funds awarded by ONNSFA in 2019. Navajo Nation Oil & Gas contributed \$31,000, Leases with companies including Chevron Mining, Inc., and Kinder Morgan/El Paso Natural Gas include a provision that companies make a contribution to the scholarship fund.

Note: The total number of students awarded from all funding sources (6,598) differs from the total number of awards (9,251) as students may have received awards from a combination of funding sources and are counted in each source.

# 2019 ONNSFA Awards

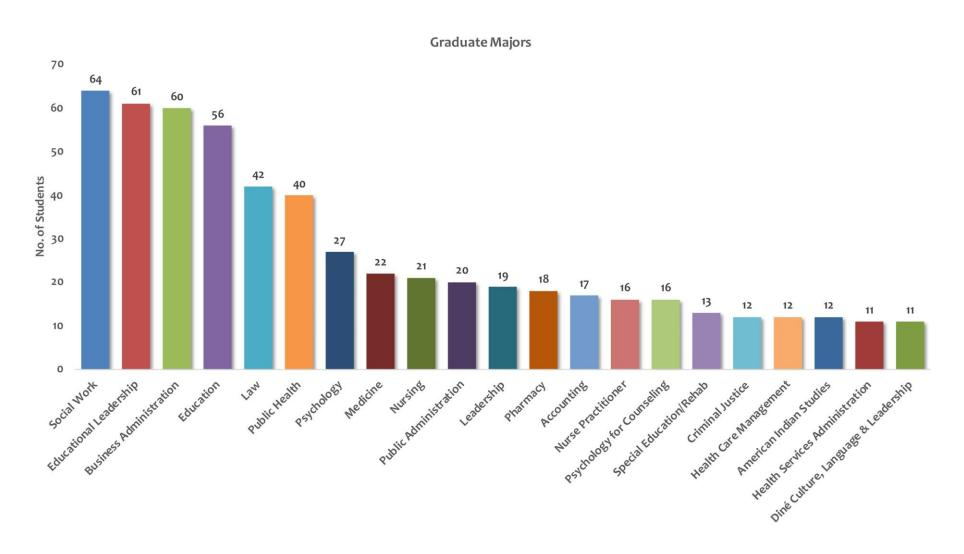


## Undergraduates

In 2019, ONNSFA awarded a total of \$20,077,668 to 5,648 undergraduates. A majority of the 20 institutions listed are located within the Four Corners area.

Institution	Amount Funded	No. Students	Institution	Amount Funded	No. Students
University of New Mexico	\$1,852,596	111	New Mexico State University	462,841	111
Arizona State University	1,767,642	111	New Mexico Highlands University	301,266	111
Northern Arizona University	1,679,669	111	Coconino Community College	287,452	111
Diné College	1,639,111	111	Mesa Community College	261,427	111
Fort Lewis College	1,514,095	111	Central NM Community College	208,118	111
Navajo Technical University	1,272,328	111	University of Phoenix	190,041	111
University of Arizona	950,109	111	Brigham Youg University	188,919	111
University of New Mexico - Gallup	778,432	111	University of Utah	183,500	111
San Juan College	744,652	111	Utah State University	177,750	111
Utah State University - Blanding	567,506	111	* Other 422 Institutions	4,489,127	111
Grand Canyon University	561,087	111	Total:	\$20,077,668	5,648

# 2019 ONNSFA Awards



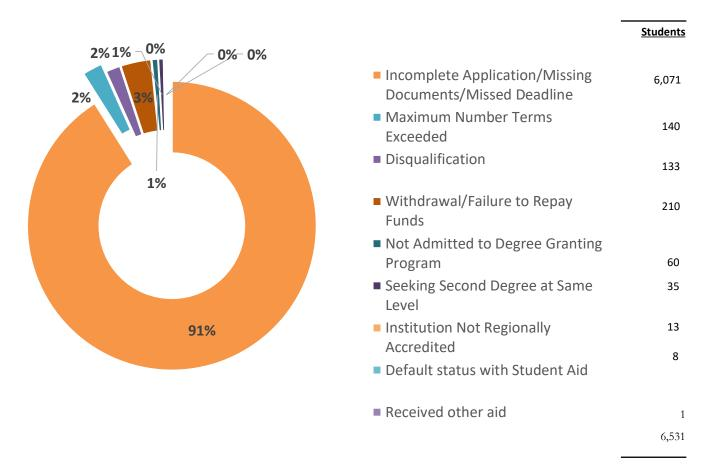
## **Graduates**

In 2019, there were 950 graduate students who were awarded by ONNSFA. These are the institutions and majors listed in Top 20 order. The top 20 graduate account for 16% of total funding and enrollment.

Institutions	S	tudents
UNIV OF NEW MEXICO	\$	755,104
ARIZONA STATE UNIVERSITY	\$	750,895
GRAND CANYON UNIVERSITY	\$	526,705
FIELDING GRADUATE UNIVERSITY	\$	297,500
UNIVERSITY OF ARIZONA	\$	292,414
NORTHERN ARIZONA UNIVERISTY	\$	281,500
NEW MEXICO HIGHLANDS UNIV	\$	242,500
UNIVERSITY OF PHOENIX	\$	170,393
UNIV OF ARIZ-COL OF MEDICINE	\$	136,567
NEW MEXICO STATE UNIVERSITY	\$	82,845

Institutions	Students	
UNIVERSITY OF UTAH	\$	81,000
WESTERN NEW MEXICO UNIV	\$	72,750
NAVAJO TECHINCAL UNIV	\$	72,500
INST OF AMERICAN INDIAN ARTS	\$	53,500
COLORADO STAE UNIV-FT COLLIN	\$	48,500
UNIV OF OKLAHOMA-NORMAN	\$	36,500
UNIVERSITY OF WASHINGTON	\$	36,168
UNIVERSITY OF DENVER	\$	35,167
UNIV SOUTHERN CALIF-LOS ANGL	\$	30,250
UNIV OF MONTANA	\$	26,000
Other 143 Institutions	:	\$1,169,415.31

# **2019 ONNSFA Denials**



# 50 Percent of All Applicants Denied

In 2019, a total of 13,269 students submitted applications to the Office of Navajo Nation Scholarship & Financial Assistance (ONNSFA).

Approximately 50 percent or 6,598 students who applied received an award. Another 50 percent or 6,531 applicants were denied. Applicants were denied for several reasons including:

### **Incomplete/Missing Documents**

Ninety-one percent (6,071 students) either submitted incomplete applications or failed to provide all required documents.

### Withdrawal/Failure to Repay Funds

o percent or o applicants were denied due to outstanding debts to the ONNSFA arising from withdrawing from school without proper justification. All applicants with outstanding debts to the ONNSFA are disqualified.

### **Maximum Number of Terms Exceeded**

Two percent or 133 applicants were denied due to exceeding the maximum number of terms which generally are:

- Undergraduates: Ten semesters or fifteen quarters;
- Graduates: Five semesters or seven quarters;
- Two-Year Institutions: Five academic terms or sixty-four semester credit hours, or equivalent amount of quarter or trimester credit hours.

### Disqualification

One percent or 210 applicants were denied due to violation of the ONNSFA's polices including not maintaining the required grade point average, repeating courses, or falsifying information.

### **Not Admitted Into Degree Program**

A total of 60 applicants were denied due to not gaining admission to a degree program. Graduate applicants are required to submit a regular Letter of Acceptance to the graduate program of study in addition to a Regular Letter of Admission from the graduate university.

### **Seeking Second Degree at Same Level**

A total of 35 applicants were denied as they were requesting additional funds toward a second undergraduate, graduate or post-graduate degree at the same level.

### **Institute Not Regionally Accredited**

A total of 13 applicants were denied as the institutions they sought to attend were not accredited by a regional accrediting association or the appropriate accrediting association for highly specialized majors.

### **Default Status WIth Student Aid**

Eight applicants were denied due to default status. Students who are in default on a federal student loan are ineligible for additional federal student aid.

### **Received Other Aid**

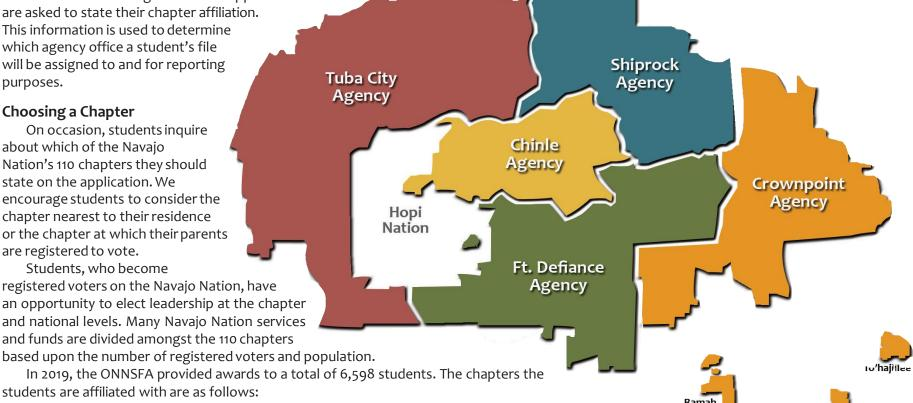
One applicant was denied due to receiving aid for other sources.

## Student Awards (by Chapter)

### **Chapter Affiliation**

Students submitting an ONNSFA application This information is used to determine which agency office a student's file will be assigned to and for reporting purposes.

about which of the Navajo Nation's 110 chapters they should state on the application. We encourage students to consider the chapter nearest to their residence are registered to vote.



### Ft. Defiance **Agency** 1,652 Students

Cornfields - 35 Coyote Canyon-59

Crystal - 59

Dilkon - 51 Ft. Defiance - 357

Ganado - 82

Greasewood Springs - 44

Houck - 38

Indian Wells - 37

Jeddito - 38

Kinlichee - 61

Klagetoh-38

Low Mountain - 41

Lupton - 25

Mexican Springs - 42

Nahata Dziil - 27

Naschitti - 63

Oak-Pine Springs - 35

Red Lake - 43

Sawmill - 55

St. Michaels - 120

Steamboat-48

Teestoh - 50

### (Ft. Defiance Agency)

Tohatchi - 66 Twin Lakes - 62 White Cone - 46

Wide Ruins - 30

### Crownpoint Agency 1,301 Students

Alamo - 26 Baca/Haystack - 36 Bahaali-40

Becenti - 49

Casamero Lake - 25

Chichiltah - 50

Church Rock - 107

Counselor - 27

Crownpoint - 197

Huerfano - 59

Iyanbito - 41

Lake Valley - 11

Littlewater - 17

Manuelito - 34 Mariano Lake - 36

Nageezi - 44

Nahodishgish - 15

### (Crownpoint Agency)

Ojo Encino - 27

Pinedale - 29

Pueblo Pintado -24

Ramah - 31

Red Rock - 62

Rock Springs - 57

Smith Lake - 12

Standing Rock - 21

Thoreau - 59

Tohajiilee - 53

Torreon/Star Lake - 37

Tsayatoh - 48

White Rock - 11

Whitehorse Lake - 16

### Shiprock Agency 1,355 Students

Aneth-103

Beclabito - 22 Cove - 20

Gad íí'ahí - 26

Mexican Water - 28

Nenahnezad - 102 Newcomb - 21

Red Mesa - 83

Red Valley-20

### (Shiprock Agency)

Rock Point - 98

San Juan - 38

Sanostee - 41

Sheepsprings - 26

Shiprock-448

Sweetwater - 45

Teec Nos Pos - 46

T'iis Tsoh Sikaad - 29

Tsé Daa K'aan - 51

Toadlena/

Two Grey Hills - 21 Upper Fruitland - 87

**Tuba City Agency** 

## 1,221 Students

Birdsprings - 29

Bodaway/Gap - 41

Cameron - 47

Chilchinbeto - 40

Coalmine Canyon - 44

Coppermine - 45

Dennehotso - 27 Inscription House - 22

Kaibeto - 29

Kayenta - 147

Lechee - 60

### (Tuba City Agency)

Leupp - 72

Navajo Mountain - 40

Oljato - 80

Shonto - 62

Tolani Lake - 25

Tonalea - 54

Tó naneesdizí- 365

Unknown - 3

### **Chinle Agency** 1,066 Students

Black Mesa - 21

Chinle - 361

Forest Lake - 28

Hard Rock - 24

Lukachukai - 97

Many Farms - 84

Nazlini - 42

Piñon - 70

Rough Rock - 43

Round Rock - 59

Tachee/Blue Gap - 55

Tsaile/Wheatfields - 95

Tselani/Cottonwood - 52

Whippoorwill Springs - 35