# **Roadbed Materials**



John Burchnall **Mike Tener Brad Jonas** 

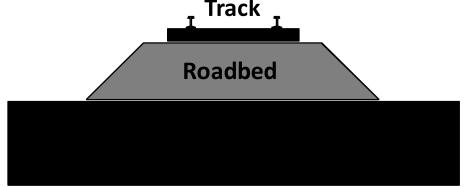


October 2014



# **Track**

**Nomenclature** 



**Roadbed Purposes** or Functions?



#### **Roadbed Functions**

- Smooth support for track
- Provide the ballast contour
- Hold track nails, spikes and/or glue
- Sound deadening
- Others?



#### **Roadbed Materials**

- How many ways to construct roadbeds for model railroads?
- Can you believe at least 18!
- What types of categories?
- How do you decide which to use?
- What cross section dimensions?

## **Types of Roadbeds**

#### **Commercial Roadbed Products**

- Bendable Materials
- Rigid Materials

#### **Make It Yourself Roadbeds**

- Bendable Materials
- Rigid Materials

#### **Other Methods**

Integral w/ Subroadbed



#### **Commercial Roadbeds**

#### **Bendable**

Cork Strips	Midwest, etc.
Flexxbed (Vinylbed) Strips	Vinyl Dense Foam
Woodland Scenics Track-Bed	Sponge Foam


#### Rigid

Homabed (Ca. Roadbed Co.)	Pressed Paper Fibers
Tru-Scale (Trout Creek)	Milled Basswood w/ Ties
Bachmann Easy-Track	Injection Molded Plastic

All pre-formed, with beveled edges




#### **Commercial Roadbeds**




Cork








#### **Commercial Roadbeds**











#### **Make It Yourself Roadbeds**

#### **Bendable**

Cork Strips – from sheets	Flooring Product
EasyMat Strips – from sheets	PP/PVC Tile Underlayment
Foam Tape – truck cap/RV	Sponge Foam or Rubber
Butyl Tape – Aerotape, etc.	Butyl Rubber
Dynamat – car insulation	Butyl Rubber


Form roadbeds by slitting sheets or wide strips




#### **Make It Yourself Roadbeds**







Butyl Tape



#### **Make It Yourself Roadbeds**

#### Rigid

Upson Board	High Density Cardboard
Homasote Board	Pressed Paper Fibers
Expanded PVC Sheets	"Foamed" PVC Plastic
Rigid Rubber Flooring	Recycled Rubber Sheets
Foamboard or Gatorboard	Polystyrene Foam Core

- Cut or saw to form straight strips
- Cookie-cut or kerf (except PVC) to get curves



#### **Make It Yourself Roadbeds**









**Rubber Flooring** 



#### **Other Roadbed Methods**

#### **Integral Methods**

Spline	Homasote, Hardboard or Wood
<b>Precision Carved Foam</b>	Hot Wire Cut Foamboard

Both integral with sub-roadbed



# **Evaluation Criteria**

# Ease of Fabrication/Installation Performance/Durability

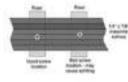
- Ability to hold spikes or nails
- Stiff vs. spongy track support
- Stability over time (aging, ozing)
- Appearance

Cost



## **Spline Roadbeds**











Lots of clamps!





## **Commercial Options**

Bendable	\$/ft	Pros	Cons
Cork	0.37	easy, traditional, firm	brittle, organic
Flexxbed	0.70	inert, solid, 1 piece	2X cost cork
Track-Bed	0.29	inert	too spongy

Rigid	\$/ft	Pros	Cons
Homabed	0.80	pre-made, spike hold	cost
Tru-Scale	2.23	pre-made, self-gauge	cost, turnout 2X+ \$s
Easy-Track	4.43	pre-made, w/ track	cost, appearance

- Cork best overall commercial option
- Flexxbed and Homabed next best options



## **Make It Yourself Options**

Pros

Cons

\$/ft **Cork Strips** 0.12 lowest cost brittle. hard to slit self stick, inert, firm must slit yourself **EasyMat Strips** 0.22 **Foam Tape** self stick, easy curve 0.54 too spongy self stick, easy curve cost, oozing? **Butyl Tape** 1.60 self stick, easy cut cost, too thin, ooze? **Dynamat** 1.78 **Upson Board** 0.18 spike holding scrap, rigid, cutting spike holding scrap, rigid, cutting **Homasote Brd** 0.26 **PVC Sheets** 0.24 no sawdust scrap, hard to cut sound deadening scrap, hard to cut **Rubber Mats** 0.28 easy cut straights scrap, crush, water Foamboard 0.25 Gatorboard easy straights, inert cost, scrap, cutting 0.72

EasyMat best, if easy to slit

#### Other Roadbed Methods

	\$/ft	Pros	Cons
Spline	0.39	smooth track	difficult, time
<b>Carved Foam</b>	0?	cost, smooth track	difficult, spike hold

- Both integral with sub-roadbed
- Both require special skills and tools, and both difficult to change once made



#### **Head to Head Comparisons**

	\$/ft	Pros	Cons
Cork	0.37	easy, traditional, firm	brittle, organic
Flexxbed	0.70	inert, solid, 1 piece	2X cost cork
Track-Bed	0.29	inert	too spongy
Homabed	0.80	pre-made, spike hold	cost
Tru-Scale	2.23	pre-made, self-gauge	cost, turnout 2X+ \$s
Cork Strips	0.12	lowest cost	brittle, hard to slit
EasyMat Strips	0.22	self stick, inert, firm	must slit yourself
<b>Upson Board</b>	0.18	spike holding	scrap, rigid, cutting
Homasote Brd	0.26	spike holding	scrap, rigid, cutting

- EasyMat Strips best, if slitting easy
- Upson & Homasote best as sub-roadbed



#### **Best-of-Best Comparisons**

\$/ft **Pros** Cons Commercial

Cork	0.37	easy, traditional, firm	brittle, organic
Flexxbed	0.70	inert, solid, 1 piece	2X cost cork
Homabed	0.80	pre-made, spike hold	cost

#### Make It Yourself

EasyMat Strips	0.22	self stick, inert, firm	must slit yourself
<b>Upson Board</b>	0.18	spike holding	scrap, rigid, cutting
<b>Homasote Brd</b>	0.26	spike holding	scrap, rigid, cutting

- Cork best pre-made option
- EasyMat Strips best overall, if slitting easy
- Upson & Homasote best as sub-roadbed



## **EasyMat**





#### What is it?

- PP foam beads bonded with PVC
- 1 side black adhesive & release paper
- Made for <u>tile/stone</u> underlayment
- 5mm thick (3/16") in 10' x 4' rolls
- Order at Home Depot for about \$56
- 3mm (1/8") & 12mm (1/2") also made by Custom Building Products

How slit to make roadbeds?

#### **Model Railroader Article**



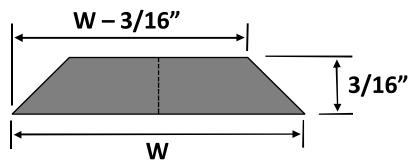




Jim Richards, Oct 2010



#### **HO Roadbed Dimensions**



1-15/16" Midwest Cork

1-3/4" Flexxbed

~1-5/8" Homabed

2-1/8" article

We used W = 1-7/8"



## **EasyMat Slitting Setup**

#### **Slit with Utility Blade Sleds**


- One with 90° blade (vertical cuts)
- One with 45° blade (bevel cuts)
- Spacer blocks and long straight edge

#### **Our improvements**

- Bi-directional sleds (2 blades each)
- Zero trim scrap
- One half strip up, other down



## **Slitting Tools**



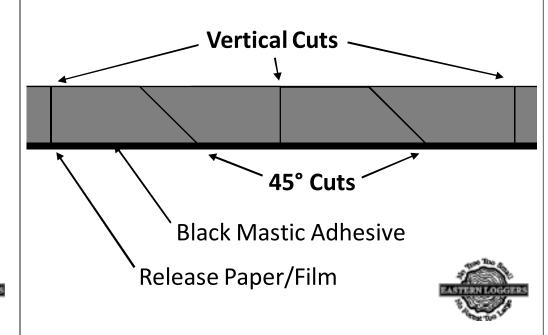
Vertical Cut Spacer Blocks



45° Cut Spacer Blocks



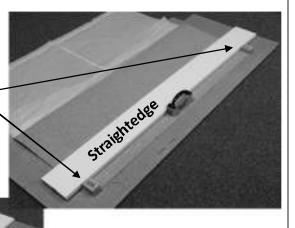
## **Alternate Roadbed Cuts**



# **Slitting Jig**


Use one set of spacers for vertical cuts

Straightedge



Use other set of spacers for 45° cuts


# **Roadbed Laying Ingredients**



3M or Loctite Spray Adhesives EasyMat Surface Bond Primer









## **Track Nailing Tips**


- Use finish head brads to hide nail
- Metal rod is better nail set tool




# **Track Nailing Tips**

- Drill nail holes to match head size
- Use small screwdriver to raise tie





#### **End Result**









## **EasyMat Advantages**

- Low Cost (about half cost of cork)
- Zero trim scrap
- Inert material (stability over time)
- Self adhesive on 1 side
- Automatic track laying centerline
- Quick/Easy to slit once sleds made
- Works for all scales and track widths
  - 3 thicknesses (1/8", 3/16", 1/2")
  - Vary spacer block lengths