

# **HOLIDAY SHOOT**

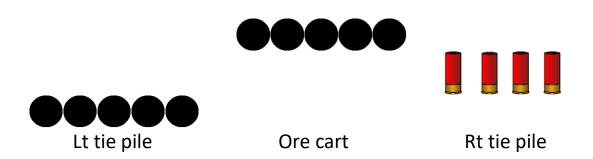
**DECEMBER 9<sup>TH</sup> & 10<sup>TH</sup>, 2022** 

**HOSTED BY THE DIXIE DESPERADOS** 

# HOLIDAY SHOOT 2022 BAY 1/STAGE 1 THE MINE

Pistols 5 rnds ea holstered shot from Lt Tie Pile Rifle 10 rnds staged on Ore cart Shotgun 4+ staged On Rt tie pile. SHELLS staged in the bucket

#### ALL SHOTGUN SHELLS MUST BE RETRIEVED FROM THE BUCKET!!



Shooter starts: Jingling the bells Shooter says: "Jingle Bells"

ATB engage **PISTOL** targets in two (2) sweeps.


Engage **RIFLE** targets with Pistol instructions.

Engage **SHOTGUN** targets any order.

#### **SHOTGUN MUST BE SHOT LAST!!!!**

# HOLIDAY SHOOT 2022 BAY 2/STAGE 2 THE WAGON

Rifle 10 rnds staged on Box Pistols 5 rnds ea holstered Shotgun 4+ staged on Wagon



### **SHOOTING BOX FOR RIFLE/PISTOLS FROM BOX TO WAGON**

Shooter starts: Hands on Rifle


Shooter says: "Reindeer Stampede"

ATB Engage the 14 **RIFLE/PISTOL** targets @ LEAST once each with twenty (20) rounds.

Move to wagon to engage **SHOTGUN** any order.

# HOLIDAY SHOOT 2022 BAY 3/ STAGE 3 THE OUTHOUSE

Rifle 10 rnds in hands at Center table Pistols 5 rnds ea shot from Rt shelf Shotgun 5+ staged on Lt shelf



Shooter starts: SASS Default Shooter says: "HO! HO! HO!"

ATB engage **RIFLE** targets in a 2-5-3 sweep, from Front to Back <u>OR</u> Back to Front.

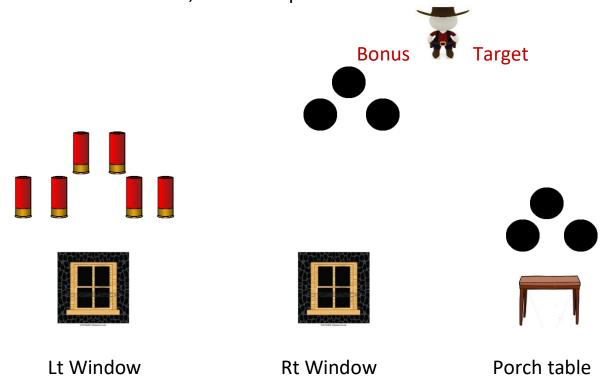
### **MOVE TO EITHER PISTOLS OR SHOTGUN**

Engage **PISTOLs** with Rifle instructions.

Engage **SHOTGUN** any order.

# BAY 4/ STAGE 4 THE PONY EXSPRESS

Shotgun 6+ stage @ Lt window Rifle 10 rnds staged @ Rt window Pistols 5 ea holstered, shot from porch



Shooter starts: Holding Candy Cane Shooter says: "Candy Cane Lane"

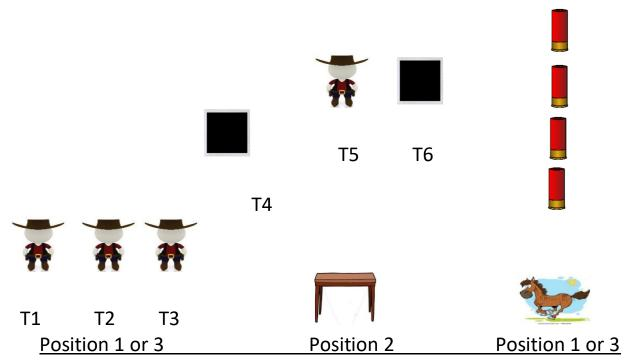
ATB engage the (2) center **SHOTGUN** targets First . Then alternate last four (4) targets. e.g. (1 on Lt pair then 1 on Rt pair) & repeat.

Engage **RIFLE** targets 3 on each, with one (1) round on Cowboy Engage **PISTOLS** with Rifle instructions.

BONUS COWBOY=5 seconds for R & P. If a miss it's a NO call.

# HOLIDAY SHOOT 2022 BAY 5/STAGE 5 THE WESTERN UNION/TELEGRAPH OFFICE

Pistols 5 ea holstered (<u>may start with Pistols</u>)
Rifle 10 rnds + 1 reload staged on Center table.
Shotgun 2+ staged on Center table (<u>may start with Shotgun</u>)



Shooter starts: Pistol(s) or Shotgun in hand

Shooter says: "Here comes the Polar Express"


ATB engage **PISTOLS** in a Progressive sweep, starting on the **Left** 1on T1, 2 on T2, 3 on T3, 4 on T4.

Engage **RIFLE** targets by continuing the Progressive sweep, 5 on T5 and 6 on T6.

Engage **SHOTGUN** in any order. Starting w/ **RIFLE** must engage Progressive sweep in a 6-5-4-3-2-1

# HOLIDAY SHOOT 2022 BAY 6/STAGE 6 THE MISSION

Rifle 10 rnds in hands, standing between doorway and rocks. Shotgun 2+ stage on table Pistols 5 rnds ea shot from Red line



#### Mission doorway

Shooter starts: Rifle in hands between Mission door and rocks

Shooter says: "Ringing Bells"

ATB engage **RIFLE** targets in a 1-8-1 sweep, engage back (2) Blue bells and Blue Square target. (Restage pointing @ Left Berm)


Move to table engage **SHOTGUN** targets any order. (Restage pointing @ Left Berm)

Move to Red line, engage **PISTOL** targets with Rifle instruction. Shooting the (2) front inner Red bells with Red short square target.

# Bay 7/ Stage 7 THE SHERIFF OFFICE

Rifle 10 rnds staged on desk Pistols 5 rnds ea staged on desk Shotgun 6+ staged on desk

### **RESTAGE GUNS ON TABLE AFTER SHOOTING!!!!!!**



Shooter starts: Hands behind back

Shooter says: "Santa's in Jail!" (START W/ANY GUN)

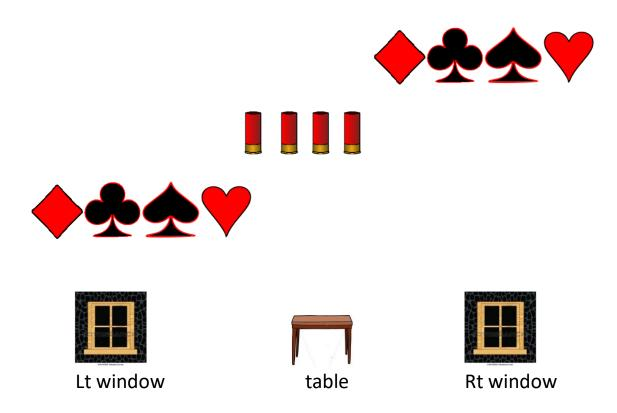
ATB engage **SHOTGUN** any order.

Engage **PISTOL** targets in a 1-2-4-2-1 any order.

Engage **RIFLE** targets with Pistol instructions.

# BAY 8/ STAGE 8 THE TOWN HALL

Rifle **8** rnds staged on Rt window Shotgun 4+ staged on doorway table Pistols 5 rnds ea holstered shot from Lt window



Shooter starts: Hands flat on table

Shooter says: "Santa is coming to Town"

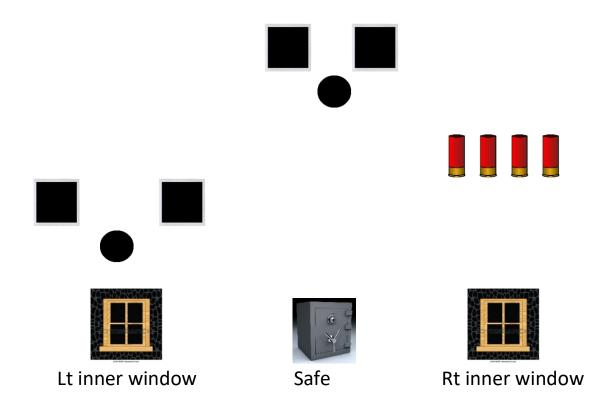
ATB engage **RIFLE** targets in a Double tap sweep from either end.

Engage the **SHOTGUN** targets any order.

Engage the **PISTOL** targets with a Double tap sweep from either end. Last two (2) rounds, one(1) on each center target.

# HOLIDAY SHOOT 2022 BAY 9/ STAGE 9 THE BANK

Pistols 5 rnds ea holstered, shot from Lt inner window
Rifle 10 rnds staged on the Safe
Shotgun 4+ staged on Rt inner window (Bucket with cards to draw)



Shooter starts: Hands on hips at Lt inner window

Shooter says: "Christmas Money"


ATB engage **PISTOL** targets in a 4-2-4 sweep either end. Engage **RIFLE** targets with Pistols instructions.

#### **MOVE TO BUCKET DRAW CARD**

Joker=0, Ace=shoot 1, 2=shoot 2, 3=shoot 3, 4=shoot 4 Engage **SHOTGUN** targets as indicated on the card.

# HOLIDAY SHOOT 2022 BAY 10/ STAGE 10 BATH HOUSE/BROTHEL

Shotgun 4+ in hands @ Bath house doorway Rifle 10 rnds staged on Center table Pistols 5 rnds ea hostlered, shot inside Brothel









**Brothel shelf** 

Bath doorway

Shooter starts: Shotgun in hands @ Bath house doorway

Shooter says: "Santa need a bath"

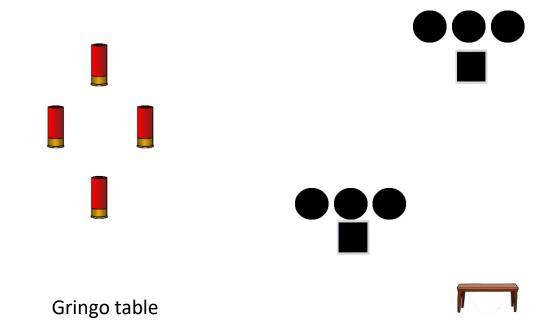
ATB engage **SHOTGUN** targets any order.

Move to table engage **RIFLE** targets in a continuous Neveda sweep, From either end.

Move to Brothel, engage **PISTOLS** with Rifle instructions.

# HOLIDAY SHOOT 2022 BAY 11/ STAGE 11 THE LIVERY

Rifle 10 rnds staged on Livery table Pistols 5 rnds holstered. Shot inside Livery Shotgun 4+ staged on Gringo table



Shooter starts: Thumbs in belt at Livery table Shooter says: "Where are the Reindeer?"

ATB engage **RIFLE** targets, starting on the square alternating with each circle (e.g. Square, Lt circle, Square, Middle circle, Square, Rt circle, Square, Middle circle, Square, Lt circle) for 10 rounds.

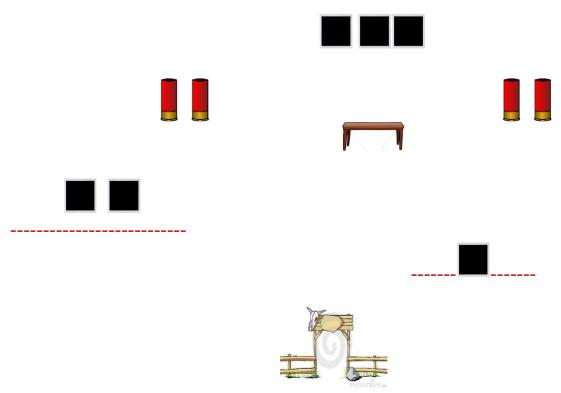
Engage **PISTOLs** with Rifle instructions.

#### SHOTGUN ORDER

Engage **SHOTGUN** in a **chris-cross manner**. Can start with Hortizonal or Vertical.

# HOLIDAY SHOOT 2022 BAY 12/ STAGE 12 THE CEMETARY

Pistols 5 rnds ea holstered Rifle **9** rnds staged on up-range table Shotgun 4+ staged on up-range table



Shooter starts: Sass default at Cemetary entrance

Shooter says: "See Ya next Year!!"

ATB move Right Red line to engage single PISTOL target with 5 rounds. Then move to Left Red line and engage Two (2) PISTOLS targets 5 rounds on 2 targets.

Move to table, engage **RIFLE** targets with 3 rounds on each.

Engage **SHOTGUN** targets any order.