



Make a statement, your statement.

Emtek is dedicated to helping bring your personal style to life. Door hardware is more than a way to open, close, and secure a space. To us, it is an integral part of a room's design theme. It is an extension of your personal style and we want it to do more than blend in. Door hardware should make a statement, your statement.

Emtek's products are a cut above in terms of craftsmanship and design. Each order is custom assembled in our Southern California facility. There is no predetermined combination of levers, trims and finishes; we let you mix and match according to your own taste. Emtek custom assembled locks are typically shipped within 2 - 3 business days to decorative hardware dealers throughout North America. Most dealers receive orders within five business days. We make your order how you want it and we get it to you quickly.

Founded in 1981, Emtek has decades of experience creating door hardware. We keep our finger on the pulse of the market and regularly release new designs. Our style is current, but we never forget about the classics. From traditional to contemporary, transitional, or rustic, we have hardware to match every style.

In this brochure, you will find examples of Emtek's extensive range of products. Everything you see can be customized with numerous options for levers, trims, and finishes. To see Emtek's complete product offering, visit our website at emtek. com or your local Emtek dealer.

Emtek is part of the ASSA ABLOY Group, the global leader in access solutions. Experience a safer and more open world.

SELECT BRASS



MODERN BRASS





TRADITIONAL AND TRANSITIONAL BRASS



ARTS & CRAFTS BRASS




*Note: You will need to ensure the necessary opening/closing clearance when using certain lever designs. Dimensions from the center of the stem to the end of the lever overhang have been provided: T-Bar ¾", Geneva 11/8", Myles ¾", Freestone 1".


SANDCAST BRONZE



LOST WAX CAST BRONZE



STAINLESS STEEL



*Note: You will need to ensure the necessary opening/closing clearance when using certain lever designs. Dimensions from the center of the stem to the end of the lever overhang have been provided: Yuma 11/8".



Polished Brass -Lifetime (US3)



Satin Brass (US4)



French Antique (US7)



Oil Rubbed Bronze (US10B)



Polished Nickel -Lifetime (US14)



Satin Nickel (US15)



Pewter (US15A)



Flat Black (US19)



Polished Chrome (US26)



Flat Black Bronze Patina (FB)



Medium Bronze Patina (MB)



Tumbled White Bronze (TWB)

Bronze Patina is a living finish that will gracefully age, revealing the underlying bronze over time. Because of this characteristic, no finish warranty is offered on bronze patina products.




Brushed Stainless Steel (SS)

Brushed Stainless Steel carries a five-year finish warranty. All stainless steel will require some periodic cleaning to keep your hardware looking like new.



Unlacquered Brass (US3NL)

Unlacquered Brass (US3NL) is a custom, made-to-order finish. It is available with an upcharge, per item and requires an additional 2-3 day lead time. This living finish will gracefully age and evolve in appearance over time. Because of this characteristic, no finish warranty is offered on unlacquered brass products.



Large Multi Point Entry Set





Modern Rectangular 2½" x 17½" Plate, American Cylinder Dumont Lever, Satin Brass (US4)

Modern Rectangular 2½" x 17½" Plate, Euro Cylinder Myles Lever, Satin Nickel (US15)

Brass Lever Options (See more lever options on pages 4 and 5)



L-Square Straight Knurled









Myles Lever

Finish Options















Large Multi Point Entry Set



Large Multi Point Entry Set



Melrose

27/8" x 171/2" Plate, American Cylinder

Melrose

2%" x 17½" Plate, Euro Cylinder SELECT Hammered Lever, Polished Nickel - Lifetime (US14)

Sandcast Bronze Arched

3" x 17½" Plate, American Cylinder

Sandcast Bronze Arched

3" x 17½" Plate, Euro Cylinder

Brass Lever Options (See more lever options on pages 4 and 5)



Cortina Lever



Merrimack Lever



Coventry Lever



Milano Lever





Ribbon & Reed Lever

Finish Options













Finish Options





Sandcast Bronze Lever Options (See more lever options on page 6)









Durango Lever



Cimarron Lever

Lariat Lever





10 emtek.com 800.356.2741 11

Contemporary Brass

Contemporary Stainless Steel



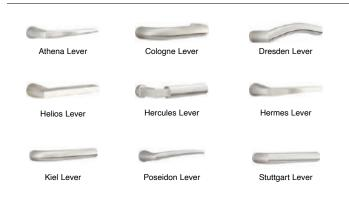
Modern 11/2" x 11" Plate, Keyed, Helios Lever, Satin Nickel (US15) Modern 2" x 10" Plate, Non-Keyed, Stuttgart Lever, Polished Chrome (US26)

Stainless Steel 11/2" x 11" Plate, Keyed, Athena Lever, Stainless Steel (SS) Stainless Steel 2" x 10" Plate, Non-Keyed, Stuttgart Lever, Stainless Steel (SS)

Brass Lever Options (See more lever options on pages 4 and 5)



Stainless Steel Lever Options



Finish Options















Finish Option



12 emtek.com 800.356.2741 13

Traditional Brass

Traditional Brass




Concord 11/2" x 11" Plate, Non-Keyed, Elan Lever, Satin Nickel (US15)

Concord 2" x 10" Plate, Non-Keyed, Turino Lever, Oil Rubbed Bronze (US10B)

Brass Lever Options (See more lever options on pages 4 and 5)

Rope Lever

Turino Lever



Rustic Lever

Arts & Crafts Lever



14 emtek.com 800.356.2741 15

Santa Fe Lever

Hammered Lever

Sandcast Bronze


Sandcast Bronze



Rectangular 1½" x 11" Plate, Keyed, Cimarron Lever, Medium Bronze (MB)
Rectangular 2" x 10" Plate, Non-Keyed, Lariat Lever, Tumbled White Bronze (TWB)

Arched 1½" x 11" Plate, Keyed, Durango Lever, Medium Bronze (MB)
Arched 2" x 10" Plate, Non-Keyed, Teton Lever, Flat Black Bronze (FB)

Sandcast Bronze Lever Options



Finish Options







16 emtek.com 800.356.2741 **17**

Tuscany Bronze



Tuscany 11/2" x 11" Plate, Keved, Medici Lever, Medium Bronze (MB) Tuscany 2" x 10" Plate, Non-Keyed, Octagon Lever, Flat Black Bronze (FB)

Tuscany Lever Options



Medici Lever



Octagon Lever



Padua Lever

Finish Options







Choose Trimsets For 8 Door & Lock Configurations

Both Keyed And Non-Keyed Functions Available For Each Configuration

Door Configuration #1

American Cylinder Hub Below Handle, 35/8" Center to Center ref. Atrium®, G-U®, KML by Andersen®, Andersen®, Marvin Integrity®, Paddock Lockmaster™, Superior®

Door Configuration #2

American Cylinder Hub Above Handle, 35/8" Center to Center ref. BiltBest®, G-U®, Hurd® (Energy Saver), Andersen®

Door Configuration #3

American Cylinder Hub Above Handle, 41/8" Center to Center ref. Andersen®

Door Configuration #4

American Cylinder Hub Above Handle, 35%" Center to Center ref. Ashland®, Caradco®, G-U®, JELD-WEN®, Jeldwen® Custom Collection (formerly Pozzi®), Marvin®, PGT®, Premium Collection (formerly Norco®), Weathershield®

Door Configuration #5

Euro Profile Cylinder Below Handle, 35/8" Center to Center ref. Crestline®, Hoppe®, Hurd®, KFV®, Kolbe & Kolbe®, Lincoln®, Loewen®, Paddock Lockmaster™, Oknoplast®, Peachtree®, Semco®, Sierra Pacific®, Signature®, Simpson®, Therma-Tru®, Vetter®, Willmar®, Windsor®, Weathershield®

Door Configuration #6

American Cylinder Hub Below Handle, 35/8" Center to Center ref. Milgard®, Pella®

Door Configuration #7

American Cylinder Hub Above Handle, 6" Center to Center ref. Trillenium® (formerly W&F Manufacturing)

Door Configuration #8

American Cylinder Hub Above Handle, 51/4" Center to Center ref. Neuma Doors®

Disclaimer:


Door Manufacturers listed under each configuration are for reference only and are subject to change. Some retrofitting may be necessary. Please contact an Emtek authorized dealer to confirm the configuration.

.....

......







DONNA

940 W EXPY 83 DONNA, TX 78537 (956) 464-3371

MISSION

2400 W INTERSTATE HWY 2 MISSION, TX 78572 (956) 519-1700

ITSSION

HOUSTON 3485 W 12th ST HOUSTON, TX 77008 (713) 842-7102

BROWNSVILLE

4668 RUBEN M. TORRES BLVD BROWNSVILLE, TX 78526 (956) 831-0340

LAREDO

6412 POLARIS DRIVE LAREDO, TX 78041 (956) 723-0026

CORPUS CHRISTI

6525 AYERS ST CORPUS CHRISTI, TX 78415 (361) 857-7770

SAN ANTONIO

2233 NW LOOP 410 SAN ANTONIO, TX 78230 (210) 905-0005

www.texaswoodsupply.com