



Contact your local dealer for price and availability

10-year Limited Hull Warranty









Seating Options:



Hardware Features:


Easy grip Stainless Steel spoke steering wheel.

Polished Stainless Steel hardware with though hull 5/8 Stainless Steel rod bolting bow eye to internal lifting eye.

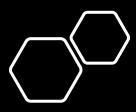
Polished Stainless Steel rubrail insert, end caps, ski eyes and Stainless Steel transom guard.











Control Panel with BLUE SEA switches, USB 4.8a charging ports and fuse box. With additional fuse space for future accessories and 12-volt power access.

Wiring is routed through hull via internal conduit and with wire loom protective covering when exposed.
















Johnson pump automatic bilge pump 500 GPH With manual override on control panel.

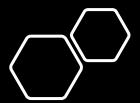
Restrained battery box with 40 amp auto resetting breaker.

Front Storage/Cooler

Port and Starboard fuel tank storage locations to avoid tank movement during rough water trips or aggressive direction changes.







McKee Craft 14' standard specifications.

Overall Length	14'
[Beam	5′ 5″
Transom Height	20"
Draft	7"
Persons capacity	4
Max power	60hp
Recommended power	50hp
Minimum power	25hp
Transom height	20"