

This document explains new product enhancements added to the ADMINS Unified Community for Windows **Budget Module**.

The ADMINS Support staff will install these changes to your system on **December 6, 2014.**

TABLE OF CONTENTS

1. MAINTENANCE			
		Budget Group Account List	
		PORTS	
		Screen Changes-Totals By Tab	
		Change to Report Numbers in the Budget Report Library	
		Benefit Categories	
		BLES	
	3.1.	Position Maintenance	
		P REFERENCE LIBRARY	
		New or Updated Documentation	

1. MAINTENANCE

To prevent users from inadvertently changing data when viewing the cost breakdown screens in the budget module, the **Budget** Maintenance Operating Budget (Cost Item Breakdown) screen was removed from sites where it was not in use.

[ADM-AUC-BU-3777]

1.1. Budget Group Account List

To run this report, select **Budget** Maintenance Maintain Budget Accounts and click on the **Reports** By Account button.



Prior to the software update, this report was printing headings only when the budget group changed. The headings now display at the top of each page. In addition, the full ten character budget group name appears on the Total line.

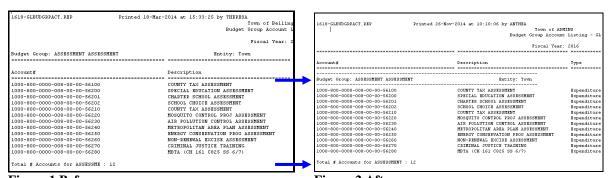


Figure 1 Before Figure 2 After

[ADM-AUC-BU-3764]

2. REPORTS

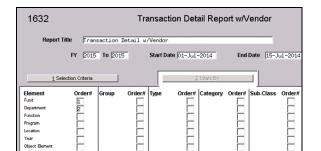
2.1. Screen Changes—Totals By Tab

Reports have always had the option to do a page break, and users could specify the field on which the report would break. To clarify this, the text on the screen was changed from "Eject at Sort Order #" to "Page Break at Sort Order #". The screen still behaves exactly the same way, only the wording was changed.



Figure 3 Before

Page Break at Sort Order#




Print Individual Account Lines?



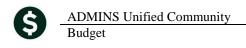
Figure 4 After

In the example shown, the report will sort by Fund and within each Fund by Department; each department will begin on a new page because a 2 is typed into the Page Break at Sort Order # box. The report excerpt shows that there is a page break each time the department number changes.



This change affects reports run in the General Ledger, Job Stream and Budget Reports screens.

[ADM-AUC-GL-656]



2.2. Change to Report Numbers in the Budget Report Library

The **Standard Budget Reports** in the **Budget Report Library** were changed to match the number on the Report Name with the actual report number. Prior to this change, the screen number was appearing. This correction makes it easier for users to find a report that they have run previously by matching the number of the report to the same number in the report library. The example shows report **12571**, **Standard Budget Report**.

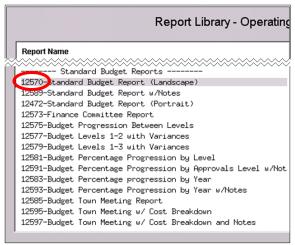


Figure 5 Before

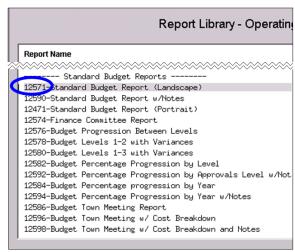
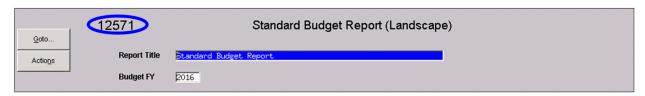
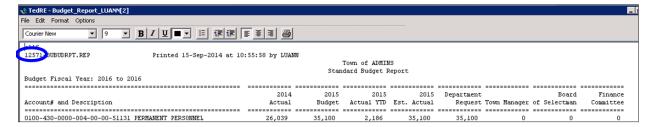


Figure 6 After





[ADM-AUC-BU-3771]

2.3. Benefit Categories

This report, accessed via Human Resources ▶ Reports ▶ Reports Library ▶ Pay Check/Other Menu ▶ #7225 Benefit Categories, is used in budgeting payroll expenditures. The report was corrected to display all fields listed in the Category Table. (This report is also available on the Site Payroll Reports—OPTIONAL menu during payroll processing).

For a given benefit category, in this case "TSA", the table has been filled in with the columns needed for the report as shown here:

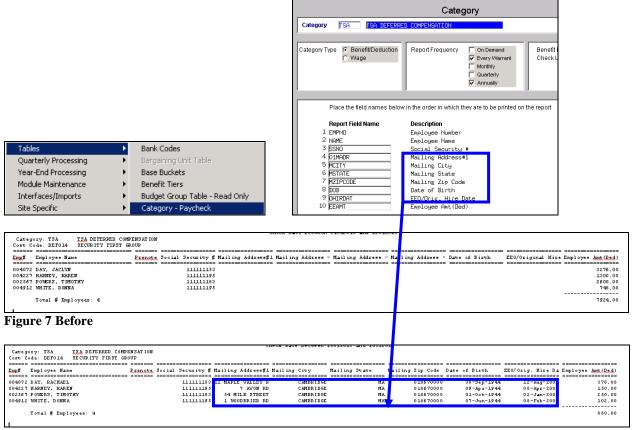


Figure 8 After

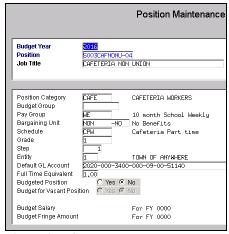
[DNV-AUC-BU-11]

3. TABLES

Position Maintenance

When creating a position in the **Budget** > **Tables** > **Position Maintenance** screen, the workman's compensation code was not available for data entry. The field was added to the screen.





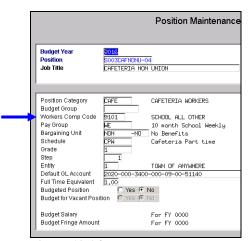


Figure 9 Before

Figure 10 After

[ADM-AUC-BU-3775]

4. HELP REFERENCE LIBRARY

4.1. New or Updated Documentation

The following new or updated documentation was added to the Help Reference Library.

Not applicable for this software update.