





Homequest Home Inspections PROPERTY INSPECTED



El Paso, TX 79936

D.O.M : 2017 SQ FT : 12,070 Commercial (Retail) Inspection Inspector Christopher Juarez 915-588-9399 www.homequesthomeinspections.com



PROPERTY INSPECTION REPORT

(Name of Client)

Concerning

(Address or Other Identification of Inspected Property)

By:

Christopher Juarez, Lic #22663NM#HI007809/24/2021(Name and License Number of Inspector)(Date)

(Name, License Number of Sponsoring Inspector)

PURPOSE, LIMITATIONS AND INSPECTOR / CLIENT RESPONSIBILITIES

This property inspection report may include an inspection agreement (contract), addenda, and other information related to property conditions. If any item or comment is unclear, you should ask the inspector to clarify the findings. It is important that you carefully read ALL of this information.

This inspection is subject to the rules ("Rules") of the Texas Real Estate Commission ("TREC"), which can be found at www.trec.texas.gov.

The TREC Standards of Practice (Sections 535.227-535.233 of the Rules) are the minimum standards for inspections by TREClicensed inspectors. An inspection addresses only those components and conditions that are present, visible, and accessible at the time of the inspection. While there may be other parts, components or systems present, only those items specifically noted as being inspected were inspected. The inspector is NOT required to turn on decommissioned equipment, systems, utility services or apply an open flame or light a pilot to operate any appliance. The inspector is NOT required to climb over obstacles, move furnishings or stored items. The inspection report may address issues that are code-based or may refer to a particular code; however, this is NOT a code compliance inspection and does NOT verify compliance with manufacturer's installation instructions. The inspection does NOT imply insurability or warrantability of the structure or its components. Although some safety issues may be addressed in this report, this inspection is NOT a safety/code inspection, and the inspector is NOT required to identify all potential hazards.

In this report, the inspector shall indicate, by checking the appropriate boxes on the form, whether each item was inspected, not inspected, not present or deficient and explain the findings in the corresponding section in the body of the report form. The inspector must check the Deficient (D) box if a condition exists that adversely and materially affects the performance of a system or component or constitutes a hazard to life, limb or property as specified by the TREC Standards of Practice. General deficiencies include inoperability, material distress, water penetration, damage, deterioration, missing components, and unsuitable installation. Comments may be provided by the inspector whether or not an item is deemed deficient. The inspector is not required to prioritize or emphasize the importance of one deficiency over another.

Some items reported may be considered life-safety upgrades to the property. For more information, refer to Texas Real Estate Consumer Notice Concerning Recognized Hazards or Deficiencies below.

THIS PROPERTY INSPECTION IS NOT A TECHNICALLY EXHAUSTIVE INSPECTION OF THE STRUCTURE, SYSTEMS OR COMPONENTS. The inspection may not reveal all deficiencies. A real estate inspection helps to reduce some of the risk involved in purchasing a home, but it cannot eliminate these risks, nor can the inspection anticipate future events or changes in performance due to changes in use or occupancy. It is recommended that you obtain as much information as is available about this property, including any seller's disclosures, previous inspection reports, engineering reports, building/remodeling permits, and reports performed for or by relocation companies, municipal inspection departments, lenders, insurers, and appraisers. You should also attempt to determine whether repairs, renovation, remodeling, additions, or other such activities have taken place at this property. It is not the inspector's responsibility to confirm that information

Promulgated by the Texas Real Estate Commission (TREC) P.O. Box 12188, Austin, TX 78711-2188 (512) 936-3000 (http://www.trec.texas.gov).

obtained from these sources is complete or accurate or that this inspection is consistent with the opinions expressed in previous or future reports.

ITEMS IDENTIFIED IN THE REPORT DO NOT OBLIGATE ANY PARTY TO MAKE REPAIRS OR TAKE OTHER ACTIONS, NOR IS THE PURCHASER REQUIRED TO REQUEST THAT THE SELLER TAKE ANY ACTION. When a deficiency is reported, it is the client's responsibility to obtain further evaluations and/or cost estimates from qualified service professionals. Any such follow-up should take place prior to the expiration of any time limitations such as option periods. Evaluations by qualified tradesmen may lead to the discovery of additional deficiencies which may involve additional repair costs. Failure to address deficiencies or comments noted in this report may lead to further damage of the structure or systems and add to the original repair costs. The inspector is not required to provide follow-up services to verify that proper repairs have been made.

Property conditions change with time and use. For example, mechanical devices can fail at any time, plumbing gaskets and seals may crack if the appliance or plumbing fixture is not used often, roof leaks can occur at any time regardless of the apparent condition of the roof, and the performance of the structure and the systems may change due to changes in use or occupancy, effects of weather, etc. These changes or repairs made to the structure after the inspection may render information contained herein obsolete or invalid. This report is provided for the specific benefit of the client named above and is based on observations at the time of the inspection. If you did not hire the inspector yourself, reliance on this report may provide incomplete or outdated information. Repairs, professional opinions or additional inspection reports may affect the meaning of the information in this report. It is recommended that you hire a licensed inspector to perform an inspection to meet your specific needs and to provide you with current information concerning this property.

TEXAS REAL ESTATE CONSUMER NOTICE CONCERNING HAZARDS OR DEFICIENCIES

Each year, Texans sustain property damage and are injured by accidents in the home. While some accidents may not be avoidable, many other accidents, injuries, and deaths may be avoided through the identification and repair of certain hazardous conditions. Examples of such hazards include:

- malfunctioning, improperly installed or missing ground fault circuit protection (GFCI) devices for electrical receptacles in garages, bathroom, kitchens, and exterior areas;
- malfunctioning arc fault protection (AFCI) devices;
- ordinary glass in locations where modern construction techniques call for safety glass;
- malfunctioning or lack of fire safety features such as, smoke alarms, fire-rated doors in certain locations, and functional emergency escape and rescue openings in bedrooms;
- malfunctioning carbon monoxide alarms;
- excessive spacing between balusters on stairways and porches;
- improperly installed appliances;
- improperly installed or defective safety devices;
- lack of electrical bonding and grounding; and
- lack of bonding on gas piping, including corrugated stainless steel tubing (CSST).

To ensure that consumers are informed of hazards such as these, the Texas Real Estate Commission (TREC) has adopted Standards of Practice requiring licensed inspectors to report these conditions as "Deficient" when performing an inspection for a buyer or seller, if they can be reasonably determined.

These conditions may not have violated building codes or common practices at the time of the construction of the home, or they may have been "grandfathered" because they were present prior to the adoption of codes prohibiting such conditions. While the TREC Standards of Practice do not require inspectors to perform a code compliance inspection, TREC considers the potential for injury or property loss from the hazards addressed in the Standards of Practice to be significant enough to warrant this notice.

Contract forms developed by TREC for use by its real estate licensees also inform the buyer of the right to have the home inspected and can provide an option clause permitting the buyer to terminate the contract within a specified time. Neither the Standards of Practice nor the TREC contract forms requires a seller to remedy conditions revealed by an inspection. The decision to correct a hazard or any deficiency identified in an inspection report is left to the parties to the contract for the sale or purchase of the home.

INFORMATION INCLUDED UNDER "ADDITIONAL INFORMATION PROVIDED BY INSPECTOR", OR PROVIDED AS AN ATTACHMENT WITH THE STANDARD FORM, IS NOT REQUIRED BY THE COMMISSION AND MAY CONTAIN CONTRACTUAL TERMS BETWEEN THE INSPECTOR AND YOU, AS THE CLIENT. THE COMMISSION DOES NOT REGULATE CONTRACTUAL TERMS BETWEEN PARTIES. IF YOU DO NOT UNDERSTAND THE EFFECT OF ANY CONTRACTUAL TERM CONTAINED IN THIS SECTION OR ANY ATTACHMENTS, CONSULT AN ATTORNEY.

ADDITIONAL INFORMATION PROVIDED BY INSPECTOR						
Present at Inspection:	Buyer	Selling Agent	Listing Agent	Cccupant Occupant		
Building Status:	🛛 Vacant	Owner Occupied	Tenant Occupied	☑ Other		
Weather Conditions:	🗹 Fair	Cloudy	🗆 Rain	Temp: <u>65</u>		
Utilities On:	🗹 Yes	No Water	No Electricity	🛛 No Gas		
Special Notes: Pharma	cy, manager	office, minute clinic w	ere not inspected per l	HPPA policy.		
INACCESSIBLE OR OBSTRUCTED AREAS Sub Flooring Attic Space is Limited - Viewed from Accessible Areas Floors Covered Plumbing Areas - Only Visible Plumbing Inspected Walls/Ceilings Covered or Freshly Painted Siding Over Older Existing Siding						
Behind/Under Furniture and/or Stored Items Crawl Space is limited - Viewed From Accessible Areas						

Mold/Mildew investigations are NOT included with this report unless they are requested and the property is located in **New Mexico**. Any reference of water intrusion is recommended that a professional investigation be obtained.

NOTICE: THIS REPORT IS PAID FOR BY AND PREPARED FOR THE CLIENT NAMED ABOVE. THIS REPORT IS NOT VALID WITHOUT THE SIGNED SERVICE AGREEMENT AND IS NOT TRANSFERABLE.

• Safety and maintenance links are included where safety may be a concern. Please refer to them for additional information.

Statement about Thermal Imaging -

Although Infrared Thermal Imaging is a far better diagnostic tool than the naked eye, it does not guarantee 100% accuracy, unless removal or destruction of components can be achieved to validate findings. When possible, other tools are used to verify Thermal Images, but even with these considerations we do not claim to have x-ray vision nor guarantee that a deficiency exists. Conditions may change and cause the apparent temperature readings revealed in Thermal Images to be different at any given time. Thermal bridging of building materials will also reveal differing temperature anomalies that can appear to be deficiencies.

About Your Inspection Report -

While we expect homes to be built according to the standard practices and building codes that were in use at the date of construction, as they grow older, they are not required to automatically be upgraded to comply with current building codes. While I endeavor to discover and point out deficiencies according to the requirements of the Texas Real Estate Commission (aka TREC) Standards of Practice (aka SOP) for property inspections, I do not inspect for building code compliance.

- Pictures are included to help you understand and see what I saw at the time of the inspection. Also note that not all deficiencies or areas of concern will be photographed. Do not rely on pictures alone.
- As stated in the Pre-Inspection agreement, this was a basic visual inspection and not exhaustive. It is impossible to identify all deficiencies in a limited time span.

Five areas of the report to focus on -

- 1. Electrical Service : Its important and can be expensive to repair. Pay close attention to any deficiencies in the Service Entrance section of this report dealing with the Main and Sub Panels. Branch systems like outlets and GFCI devices are not as critical and are easy fixes. "Handy Man" or improper wiring is more of an issue. In any case all electrical issues should be repaired by qualified licensed electrician. Thermal Imaging is utilized.
- 2. Roof and Chimney : El Paso builders do not construct the best roofs. Probably because it just does not rain

that much here but times are changing and they are getting better. Roofs can be expansive to fix. Pay attention to any water intrusion into the home. Missing shingles or tiles. Improper roofing system and flashing that is missing or damaged. We get a a lot of questions about Hail Damage. In some instances when it is obvious we will say damage consistent with Hail Strikes but we are not insurance adjusters and can not make that definitive opinion.

- **3.** Foundation : Probably the most expensive repair but luckily not a very common problem. If the report says you need an engineer to look at the foundation I highly recommend you get an engineer.
- 4. **HVAC** Heating and Cooling. Its HOT in El Paso. If the cooling has deficiencies I would definitely look into the deficiencies further. Most are minor and can be easily fixed but the last thing you want is the AC breaking in August. Swamp Coolers require maintenance but when operating properly they are very efficient. If they are leaking water onto the roof we recommend they be repaired. Thermal Imaging is utilized.
- 5. **Plumbing**: Not speaking of fixtures so much but major leaks and improper drainage. A leaky faucet or visible plumbing water leaks under a sink are easy fixes. Right now talking about underground leaks that show themselves during the inspection. Although we cannot see the pipes under the house we do run the water at all fixtures while inspecting for leaks and draining efficiency. Thermal Imaging is utilized.
- Recovery of any claim arising from this inspection for whatever cause is strictly limited to the total amount of the fee paid to the inspector or this company by the client. Acceptance of this report confirms acceptance of these conditions.



I=Inspected	NI=Not Inspected	NP=Not Present	D=Deficient	
I NI NP D				
	I.	STRUCTURAL	SYSTEMS	

A. Foundations

Type of Foundation(s): Slab on Grade *Comments*:

• The inspection of the foundation may show it to be providing adequate support for the structure or having movement typical to this region, at the time of the inspection. This is a limited cursory and visual survey of the accessible general conditions and circumstances present at the time of this inspection. Opinions are based on general observations made without the use of specialized tools or procedures. Therefore, the opinions expressed are one of apparent conditions and not of absolute fact and are only good for the date and time of this inspection. 100% of the foundation cannot be inspected due to foliage, grading or items blocking field of view.

Performance Opinion:

 In my opinion, the foundation appears to be providing adequate support for the structure at the time of this inspection. I did not observe any apparent evidence that would indicate the presence of adverse performance or significant deficiencies in the foundation.

 $\boxdot \Box \Box \Box$

 $\square \square \square$

B. Grading and Drainage

Comments: Level lot.



I=Inspected	NI=Not Inspected	NP=Not Present	D=Deficient	
I NI NP D				
	C. Roof Covering Material Type(s) of Roof Covering	: EDPM (membrane)		

Viewed From: Roof Level *Comments*:

- Roof leaks may develop any time after the inspection.
- This was a non intrusive limited visual inspection of the roofing system and inspector is not a roofing specialist. When deficiencies are noted, we recommend that a qualified roofing specialist be consulted to further evaluate any deficiencies noted along with the entire roofing system including flashing, penetrations, parapets, underside of the sheathing (if accessible) and condition of roofing system. This inspection does not include an inspection of the entire system. There are components of the roof that are not visible or accessible at all, including the underlayment, decking, fastening, flashing, age, shingle quality, manufacturer installation recommendations, etc.

For information on roof maintenance go to -

https://westroofingsystems.com/roof-maintenance-101-keeping-your-flat-roof-safe/

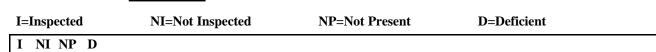
Flat Roofs

Note:

- It has been my experience that inspection and re-sealing of seal coated or the edges of asphalt rolled roofing should be done every three to seven years if deterioration or de-bonding is evident. It is recommended to consult a roofing contractor.
- Inspector cannot inspect the interior of every drain scupper. A representative amount are inspected only.
- Inspector cannot inspect every seam for adherence. We recommend further evaluation of the roofing system if evidence (i.e.: ceiling leaks) are observed.
- A representative number of scuppers are inspected. It is recommended to further evaluate the roof system when evidence of moisture is present.









I=Inspected	NI=Not Inspected	NP=Not Present	D=Deficient	
I NI NP D				



DEFICIENCIES

- 1. Debris in some areas.
- 2. Membrane is loose on the parapet wall at the right rear.



D. Roof Structures and Attics

Viewed From: No attic access Approximate Average Depth of Insulation: NA Approximate Average Thickness of Vertical Insulation: NA Insulation Type: NA Comments:

☑ □ □ □ E. Walls (Interior and Exterior)

Comments:

- Inspector is not required to report on cosmetic wall deficiencies / cracks (ie: hairline, wall finish) and an exhaustive inspection of the walls is not be performed.
- This was a non intrusive visual inspection of the interior / exterior walls and inspector is not a structural specialist. When deficiencies are noted, we recommend that a qualified residential general contractor be consulted.

Interior Walls

• No deficiencies observed.

 Vinyl Aluminum Asbestos Cement Board Adobe Cinder / Stucco No deficiencies observed. F. Ceilings and Floors Comments: Ceilings - Cracks (hairline) smaller than three-sixteenth of an inch are not considered a deficiency sealing and monitoring them is recommended. Cosmetic deficiencies such as nail-pops, scuff marks, dents, dings, blemishes or issues to normal wear and tear on ceiling surfaces and coverings are not reported. Flooring - Inspector cannot exhaustively inspect all tiles for adherence to the sub-floor, missing grocracked tiles. 	I=Inspected	NI=Not Inspected NP=Not Present D=Deficient
Siding Materials:	I NI NP D	
 Vinyl Aluminum Asbestos Cement Board Adobe Cinder / Stucco No deficiencies observed. 7 Cettings and Floors Comments: Centracks (hairline) smaller than three-sixteenth of an inch are not considered a deficiency sealing and monitoring them is recommended. Cosmetic deficiencies such as nail-pops, scuff marks, dents, dings, blemishes or issues to normal wear and tear on ceiling surfaces and coverings are not reported. Flooring - Inspector cannot exhaustively inspect all tiles for adherence to the sub-floor, missing gracracked tiles. If structural deficiencies are noted, we recommend consultation with a structural speciality. Normal wear and tear of the floor finish is not reported. Ceilings DEFICIENCIES 1. Front: Two tiles are loose above the front entry. Output Deficiencies are loose above the front entry.		Exterior Walls
 Section 1 Section 1 Section 1 Section 2 Section 2 Cracks (hairline) smaller than three-sixteenth of an inch are not considered a deficiency sealing and monitoring them is recommended. Cosmetic deficiencies such as nail-pops, scuff marks, dents, dings, blemishes or issues to normal wear and tear on ceiling surfaces and coverings are not reported. Inspector cannot exhaustively inspect all tiles for adherence to the sub-floor, missing group cracked tiles. If structural deficiencies are noted, we recommend consultation with a structural special to Normal wear and tear of the floor finish is not reported. Normal wear and tear of the floor finish is not reported. Section 2 Front : Two tiles are loose above the front entry. 		□ Vinyl □ Aluminum □ Asbestos ☑ Cement Board □ Adobe
 Connectist: Cracks (hairline) smaller than three-sixteenth of an inch are not considered a deficiency sealing and monitoring them is recommended. Cosmetic deficiencies such as nail-pops, scuff marks, dents, dings, blemishes or issues to normal wear and tear on ceiling surfaces and coverings are not reported. Flooring - Inspector cannot exhaustively inspect all tiles for adherence to the sub-floor, missing grocracked tiles. If structural deficiencies are noted, we recommend consultation with a structural speciality. Normal wear and tear of the floor finish is not reported. Ceilings DEFICIENCIES Front : Two tiles are loose above the front entry. 		No deficiencies observed.
 Inspector cannot exhaustively inspect all tiles for adherence to the sub-floor, missing grocracked tiles. If structural deficiencies are noted, we recommend consultation with a structural speciality. Normal wear and tear of the floor finish is not reported. Ceilings DEFICIENCIES 1. Front : Two tiles are loose above the front entry.		 Comments: Ceilings - Cracks (hairline) smaller than three-sixteenth of an inch are not considered a deficiency bu sealing and monitoring them is recommended. Cosmetic deficiencies such as nail-pops, scuff marks, dents, dings, blemishes or issues due to the sealing and monitoring them is recommended.
DEFICIENCIES 1. Front : Two tiles are loose above the front entry.		 Inspector cannot exhaustively inspect all tiles for adherence to the sub-floor, missing grout cracked tiles. If structural deficiencies are noted, we recommend consultation with a structural specialist.
		DEFICIENCIES

DEFICIENCIES

1. Carpets are stained in several areas.

I=Inspected	NI=Not Inspected	NP=Not Present	D=Deficient
I NI NP D			







$\boxdot \Box \Box \Box$

G. Doors (Interior and Exterior)

Comments:

• This is a general non-exhaustive inspection of function and condition of interior and exterior doors. Cosmetic condition is not reported.

Interior Doors

• No deficiencies observed.

Exterior Doors

• No deficiencies observed.

$\boxdot \Box \Box \Box$

H. Windows

- Comments:
- This is an inspection of windows and components. Inspector is not required to provide an exhaustive list of locations of deficiencies, failed thermal-pane seals, lifts, water penetrations, cracks or missing screens.

Window Type

Dual Pane

□ Combination

• No deficiencies observed.

✓ Tempered

I=Inspected	NI=Not Inspected	NP=Not Present	D=Deficient	
I NI NP D				





- $\boxdot \Box \Box \Box$
- I. Stairways (Interior and Exterior) Comments:
- J. Fireplaces and Chimneys **Comments**
- K. Porches, Balconies, Decks, and Carports
 - Comments:

 - Inspector is not required to report on all cosmetic related surface cracks. Concrete is . susceptible to cracks. Even concrete in newly-built homes is prone to cracking, which normally occurs from settling and normal expansion and contraction (Shrinkage).
 - There are 56 spaces. •

Parking Area(s)

I=Inspected	NI=Not Inspected	NP=Not Present	D=Deficient
I NI NP D			



$\boxdot \Box \Box \Box$

L. Other

Comments:

- Inspector cannot determine how cabinets are anchored or if anchored appropriately to walls.
- Mechanical damage of counters, doors and drawers is reported only. Cosmetic condition and wear / tear of stated items are not reported.



No deficiencies observed.

I=Inspected I NI NP D	NI=Not Inspected	NP=Not Present	D=Deficient
	Ι	I. ELECTRICAL S	SYSTEMS
	receptacles, are n placement of smol Upon taking occup alarms should be listed should be Inspector will not r main panels and s Panel face covers Deverhead Service Breaker Size : 600 a Panel Location : Ex Service : 120/240 vo Service Conductor	are not of standard 110 vol oot tested and are excluded ke and carbon monoxide al pancy, proper operating and verified and batteries shoul made by a licensed elect reset any circuit breaker that sub-panels. s were not removed . Safety I Underground Service amps xterior rear olts 3 phase Type : Aluminum	at is found switched off or is tripped. This include / protocol followed. e
			9/24/2021 8:11
	And and		A STATE OF A DESCRIPTION OF A DESCRIPTIO

I=Inspected	NI=Not Inspected	NP=Not Present	D=Deficient	
I NI NP D				



I=Inspected	NI=Not Inspected	NP=Not Present	D=Deficient	
I NI NP D				



Thermal Imaging results -

• I did not observe any indications of electrical overloads or other anomalies during my inspection of the main and sub panels.

 $\Box \Box \Box \Box$

B. Branch Circuits, Connected Devices, and Fixtures

Type of Wiring: ☑ Copper Comments:

- er 🛛 Aluminum
- Furnishings and personal items may limit access to outlets / receptacles in a furnished dwelling. This is not an exhaustive inspection of the electrical system. A qualified, licensed electrical contractor should be selected to address any deficiencies noted.
- If panel access is blocked, inspector will not move items to inspect it. 36" access rule applies.

Outlets and Switches

• No deficiencies observed.

For additional information about GFCI safety go to https://safeelectricity.org/ground-fault-circuit-interrupters-gfcis/ For additional information about AFCI safety go to https://www.afcisafety.org/

For additional information about tamper resistant receptacles go to https://www.esfi.org/resource/what-is-a-tamper-resistant-receptacle-538

I=Inspected	NI=Not Inspected	NP=Not Present	D=Deficient
I NI NP D			

Fixtures

- All missing fixture covers / lenses are not reported.
- Inspector cannot verify operation of motion activated lighting.

DEFICIENCIES

1. One fixture in the office is detached from the ceiling.



Smoke and Carbon Monoxide Detectors For smoke alarm safety tips go to https://www.usfa.fema.gov/prevention/outreach/smoke_alarms.htm

Note: This excludes alarms, or detectors, that are a part of a monitored security systems. Monitored alarms typically do not have an integral Test button. When there is doubt that these are unmonitored, we may depart from the standard and not test these devices, but will report that below. Otherwise, all accessible devices are tested with the integral Test button as recommended by the manufacturer.

III. HEATING, VENTILATION AND AIR CONDITIONING SYSTEMS

A. Heating Equipment

Type of System: Zoned (4 Packaged Units) *Energy Source*: Gas *Comments*:

- Inspector is not required to ignite standing pilots if unit is off at time of inspection. Report will state "visual inspection only".
- It is recommended to replace the air intake filter(s) every 6 months.
- Inspection of the heating system was basic. We recommend that the HVAC unit(s) be serviced by a licensed specialist prior to initial use.
- Unable to locate the thermostats. The shift supervisor assisted with no success. Heating was not tested.

RTU-1

I=Inspected	NI=Not Inspected	NP=Not Present	D=Deficient
I NI NP D			





RTU-2



RTU-3



RTU-4

I=Inspected	NI=Not Inspected	NP=Not Present	D=Deficient	
I NI NP D				



$\blacksquare \square \square \blacksquare$

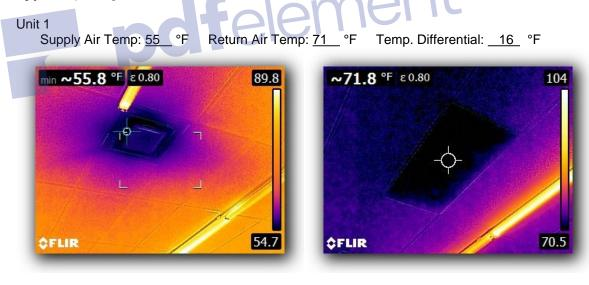
B. Cooling Equipment *Type of System*: Zoned

Comments:

- Temperature differential must be between 14-23 Deg . Evaporative coolers do not apply.
- Inspection of the cooling system was basic. We recommend that the HVAC unit(s) be serviced by a licensed specialist prior to initial use.

Manufacturer : Trane

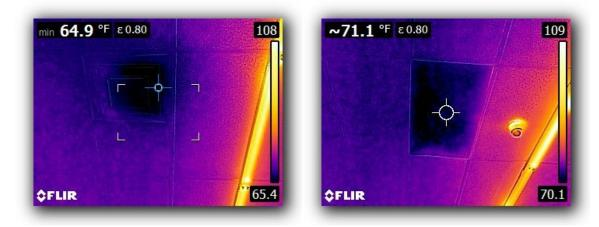
Type : 4 packaged units



Unit 2

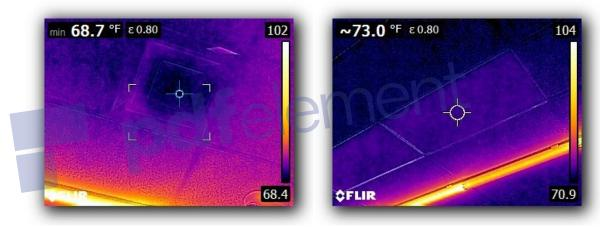
Supply Air Temp: <u>64</u> °F Return Air Temp: <u>71</u> °F Temp. Differential: <u>7</u> °F

I=Inspected	NI=Not Inspected	NP=Not Present	D=Deficient
I NI NP D			



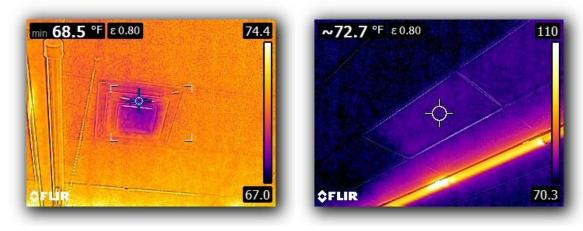
Unit 2

Supply Air Temp: <u>68</u> °F Return Air Temp: <u>73</u> °F Temp. Differential: <u>5</u> °F





Supply Air Temp: <u>68</u> °F Return Air Temp: <u>72</u> °F Temp. Differential: <u>4</u> °F



DEFICIENCIES

I=Inspected	NI=Not Inspected	NP=Not Present	D=Deficient
I NI NP D			

- 1. Temperature differential is not within range of 14-23 degrees Fahrenheit on three units. Servicing is recommended.
- Units above the pharmacy were not inspected.



 $\boxdot \Box \Box \Box$

C. Duct Systems, Chases, and Vents

Comments:

Inspection of the duct system was limited due to it's complexity. Inspector will visually inspect
one branch vent as close to the riser / plenum as possible. If your home uses evaporative
cooling, the duct system will be rusted in some areas. It is less likely to have corrosion with
refrigerated air.

Type of Ducting:

□ Flex Ducting □ Duct Board IV. PLUMBING SYSTEMS No Ducting

Metal

A. Plumbing Supply, Distribution Systems and Fixtures Location of water meter: Curb by street Location of main water supply valve: NA Static water pressure reading: <u>NA</u> Piping Material -

□ Galvanized/Metal □ Copper ☑ PEX/PVC

Comments:

- Inspector can only visually inspect plumbing fixtures and related components and is often limited due to personal items blocking visual access.
- Plumbing leaks may develop anytime after the inspection and leaks within walls may not get detected with Thermal Imaging.
- Water pressure must be between 40-80 psi.

For plumbing maintenance tips go to -

https://www.houselogic.com/organize-maintain/home-maintenance-tips/plumbing-systemmaintenance/

Water Source: 🗹 Public 🗆 Private 🗆 Community 🛛 Sewer Type: 🗹 Public 🗔 Septic

Sinks

I=Inspected	NI=Not Inspected	NP=Not Present	D=Deficient
I NI NP D			
	No deficiencies obs	erved.	
	CommodesNo deficiencies obs	erved.	
	Thermal Imaging resI did not observe ar		es that would indicate a deficiency.
	 based on general o Inspector cannot de attic access, this ins 	bection of the vent systems bservations made without etermine if vents / stacks a spection is often limited.	s. All visible vents are inspected. Opinions are the use of specialized tools or procedures. re disconnected in the attic space. If there is out placement is not performed.
	C. Water Heating Equipmo Energy Source: Electric Capacity: NA Comments:	ent	





I=Inspected	NI=Not Inspected	NP=Not Present	D=Deficient
I NI NP D			

Water heater Temperature and Pressure Relief Valve

• T/P valve inspected / verified, but NOT TESTED.



	V	V	
$\overline{\mathbf{N}}$			П

D. Hydro-Massage Therapy Equipment *Comments*:

E. Other

Comments:

- Gas meter is located at the rear of structure.
- Inspector does not inspect propane tanks and related components.
- If a gas leak develops, immediately contact the gas company.

Note: If there is evidence of a gas leak (odor) during an inspection, the source is detected utilizing advanced Combustible Gas Leak Detector and reported.

Piping Material -

Black/Galvanized Pipe	\checkmark	Copper		PVC]
-----------------------	--------------	--------	--	-----	--	---

Gas Service



V. APPLIANCES

I=Inspected	NI=Not Inspected	NP=Not Present	D=Deficient	
I NI NP D				
	 A. Other Comments: Beverage Coolers No deficiencies observation 	erved.		





44


Freezer

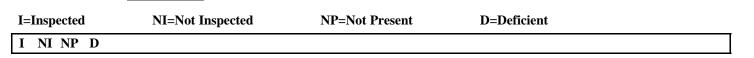



I=Inspected NI=Not Inspected NP=Not Present D=Deficient

I NI NP D

General Images







I=Inspected	NI=Not Inspected	NP=Not Present	D=Deficient	
I NI NP D				



pdfelement

Summary Of Deficiencies

(Please read entire report. Do not rely on this list alone)

1.1 ROOF COVERING MATERIALS

- 1. Debris in some areas.
- 2. Membrane is loose on the parapet wall at the right rear.

1.2 CEILINGS AND FLOORS

- 1. Front : Two tiles are loose above the front entry.
- 2. Carpets are stained in several areas.

1.3 BRANCH CIRCUITS, CONNECTED DEVICES, AND FIXTURES

1. One fixture in the office is detached from the ceiling.

1.4 COOLING EQUIPMENT

1. Temperature differential is not within range of 14-23 degrees Fahrenheit on three units. Servicing is recommended.