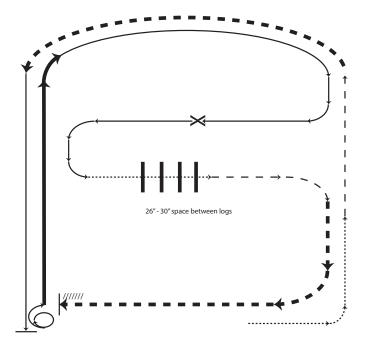


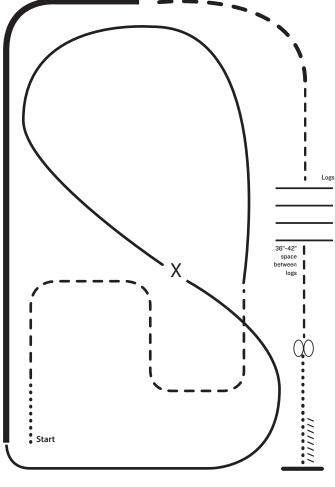
- I. Walk
- 2. Trot
- 3. Extend the trot, at the top of the arena ,stop
- 4. 360 degree turn to the left
- 5. Left lead I/2 circle, lope to the center
- 6. Change leads (simple or flying)
- 7. Right lead I/2 circle
- 8. Extended lope up the long side of the arena (right lead)
- 9. Collect back to a lope around the top of the arena and back to center
- IO. Break down to an extended trot
- II. Walk over logs
- I2. Stop and back





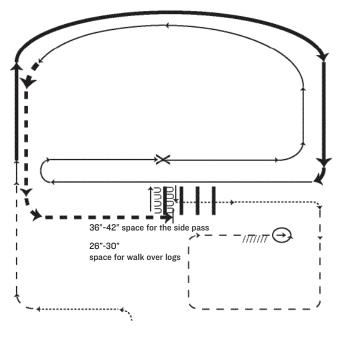
- I. Walk
- 2. Trot
- 3. Extended trot
- 4. Left lead lope
- 5. Stop, I I/2 turn right
- 6. Extended lope
- 7. Collect to working lope-right lead
- 8. Change leads (simple or flying)
- 9. Walk
- IO. Walk over logs
- II. Trot
- I2. Extended trot
- 13. Stop and back

© 2020 AMERICAN QUARTER HORSE ASSOCIATION



X Lead Change
• • Walk
- Trot
Ext trot
Lope
Ext Lope
/////// Back

- I. Walk
- 2. Trot serpentine
- 3. Lope left lead around the end of the arena and then diagonally across the arena
- 4. Change leads (simple or flying) and
- 5. Lope on the right lead around end of the arena
- 6. Extend lope on the straight away and around corner to the center of the arena
- 7. Extend trot around corner of the arena
- 8. Collect to a trot
- 9. Trot over logs
- IO. Stop, do 360 degree turn each direction (either direction Ist) (L-R or R-L)
- II. Walk, stop and back

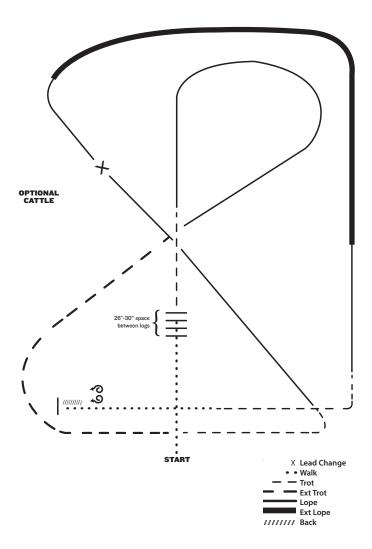




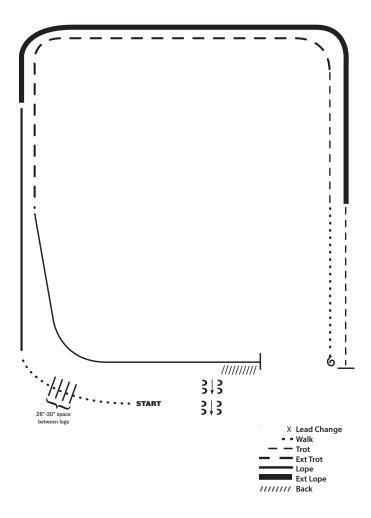
- I. Walk
- 2. Trot
- 3. Extended lope-right lead
- 4. Lope-right lead
- 5. Change leads(simple or flying)
- 6. Lope left lead
- 7. Extended trot
- 8. Stop, side pass left, side pass right, I/2 way
- 9. Walk over logs
- IO. Walk
- II. Trot square
- I2. Stop, 360° turn left, back

136

© 2020 AMERICAN QUARTER HORSE ASSOCIATION



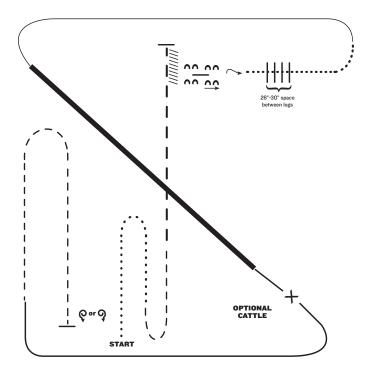
- I. Walk
- 2. Walk over logs
- 3. Trot
- 4. Lope right lead
- 5. Extended trot
- 6. Trot
- 7. Lope left lead
- 8. Change leads (simple or flying)
- 9. Right lead, extended lope
- IO. Collect Lope
- II. Trot
- I2. Walk
- 13. Stop and back
- 14. 360 degree turn each direction (either direction 1st) (L-R or R-L)



- I. Walk
- 2. Walk over logs
- 3. Lope right lead
- 4. Extended lope (right lead)
- 5. Trot
- 6. Stop, I I/2 turns right
- 7. Walk
- 8. Trot
- 9. Extended trot
- IO. Lope left lead
- II. Stop and Back
- Side pass right

pattern is only intended for the general depiction of the pattern. Exhibitors should utilize the arena space to best exhibit their horses.

Note: The drawn description of this





- I. Walk
- 2. Trot
- 3. Extended trot
- 4. Stop and back
- 5. Side pass over log right
- 6. I/4 turn right, walk over logs
- 7. Walk
- 8. Lope left lead
- 9. Extended lope (left lead)
- 10. Collect lope, change leads (simple or flying)
- II. Lope right lead
- I2. Trot
- 13. Stop, one 360 degree turn either direction