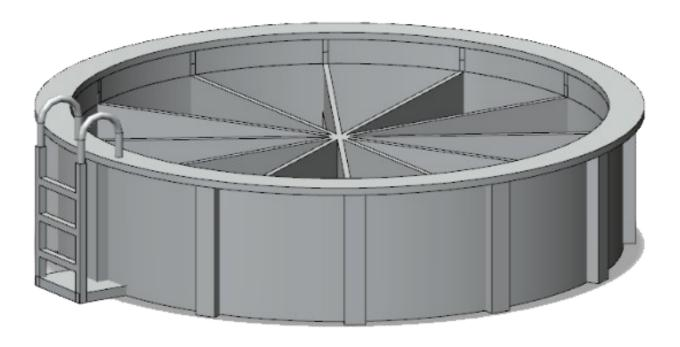
(Part # DBSP-001)



Suggested Materials







White Glue



Testor's White Model Paint




Testor's Aluminum Model Paint

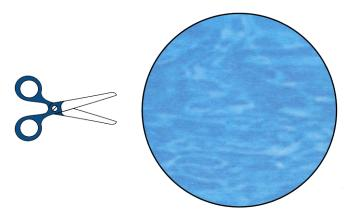




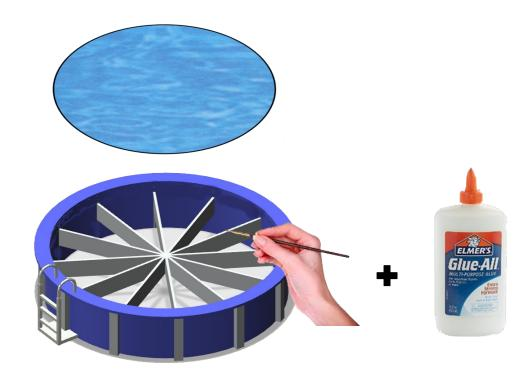
Painter Tape



- Paint the entire pool royal blue.
- Paint the ladder assembly aluminum color.
- Paint the external ribs white or aluminum.
- Paint the rim white or leave it royal blue.



 Print this page on glossy photo paper and carefully cut out the above water surface image with a sharp pair of scissors.



- Be sure the water image fits easily onto the cross supports.
- Use a brush to apply a liberal amount of white glue to the tops of the cross supports and immediately place the water image on top. Place a small plastic glass on top as a little weight until the glue dries.



Sample Diorama