



Steel feet options available upon request

e∆rly ye∆rs

Animal Posts

Product Dimensions

280-462mm (L) 114mm (W) 1000mm (H)

35 Different UK animal designs available in a variety of different HDPE colours. More Animal Post designs can be found in the Stand Alone product range.








Talk Tubes Product Dimensions 1100mm (H)

Available in 2 and 3 way configurations, connected via 6m of plastic tubing 200mm below ground.





Upper Case

Alphabet

Play Panel

HDPE Play Panels

Product Dimensions

1050mm (L) 125mm (W) 1190mm (H)

HDPE Play Panels available with timber legs or as panels only. Available in a variety of colours.

Theatre

Play Panel







Upper & Lower Case Alphabet Play Panel





Hello Across the World **Play Panel**

NOPQRST

UVWXYZ

Shop

Play Panel



Number Jumble Play Panel



e∆rly ye∠rs

Seasonal Totem Poles

Product Dimensions

195mm (L) 95mm (W) 1500mm (H)

The seasonal totem poles contain playful references to each season of the year.

- Spring
- Summer
- Autumn
- Winter















Nursery Rhyme Totem Poles

Product Dimensions

195mm (L) 95mm (W) 1500mm (H)

Each totem pole contains a nursery rhyme with icons.

- Hey Diddle Diddle
- Humpty Dumpty
- Incy Wincy Spider
- Twinkle Twinkle

Play Time Totem Poles

Product Dimensions

195mm (L) 95mm (W) 1500mm (H)

Each totem pole brings a new dimension of educational play to a playground.

- Height and Hands
- Finger Maze Madness
- Minibeast Manor
- Treasure Map

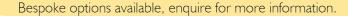
All totem poles are sold individually but can be purchased as a group.















Galleon Play Scene

Product Dimensions (Suggested Layout) 3977mm (L) 1000mm (W) 2100mm (H)

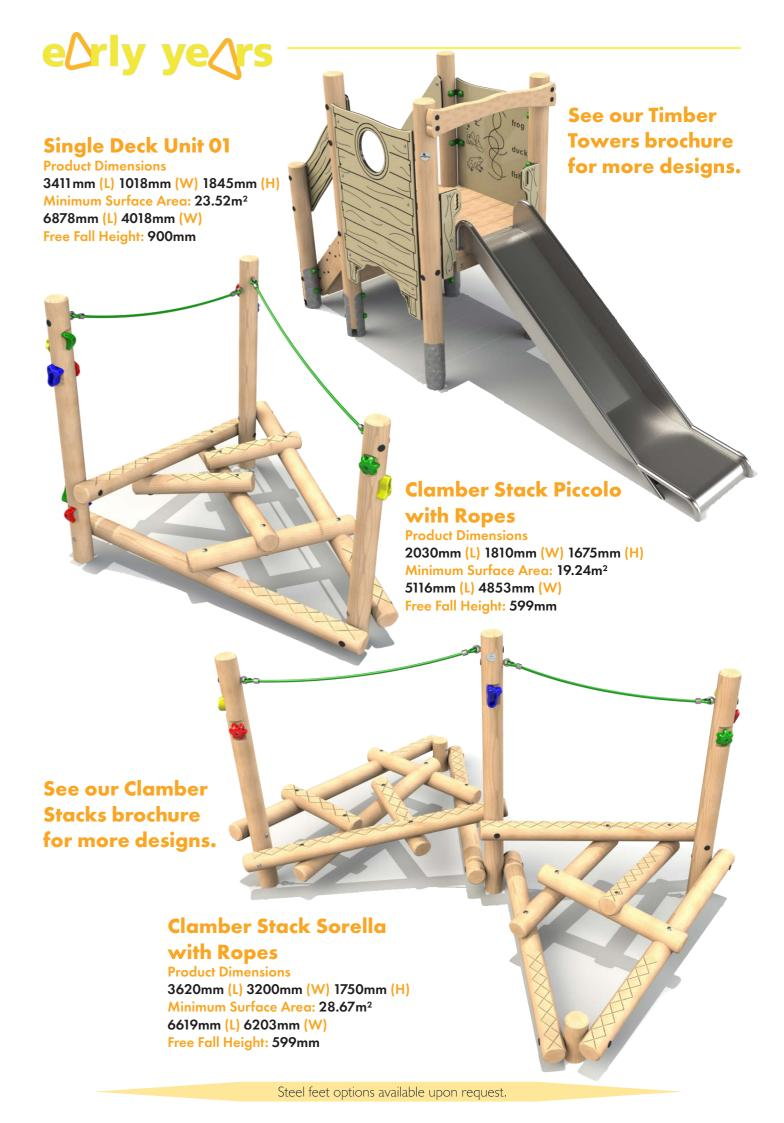
Includes 5 Individual Sections with HDPE Panels













The ability to offer unrivalled value for money whilst still ensuring exceptional quality and longevity is key. The Early Years range accommodates all budgets and play scheme sizes.

Our uncompromising approach to safety during the design and manufacturing process is paramount. With this in mind the Early Years range is designed to meet the requirements of BS EN 1176.

In order to ensure the highest level of accuracy, all units are produced on our custom made, state of the art, 6 Axis CNC machine. This technology allows us to offer unparalleled accuracy in the field of play timber production.

Tel: 01600 614041 Email: info@playwood.co.uk Web: www.playwood.co.uk Address: Playwood Ltd, 143 Ternata Drive, Monmouth, NP25 5UZ