Mini-Racking






SPIDER® MINI-RACKING SYSTEM

With a wide range of dimensions and options available, industrial-quality Mini-racking units offer an efficient way to store bulky items in a scalable system that easily adapts to specific needs.

The Spider[®] Mini-racking system is heavy duty, easy to assemble, and is the most versatile and complete solution of its type on the market.

Designed for intensive use, the system helps you to use the space you have available to its full potential, in areas such as warehouses, repair shops and distribution centers.

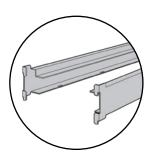


Mini-Racking

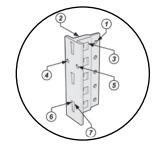
The Rousseau Advantages



Steel beams designed for several platform types: steel, wire mesh and wood.



The beams' "claw" that grips to the uprights ensures a rigid structure that can be assembled in no time.



Standard post compatible with Mini-racking and industrial shelving



MINI-RACKING

Using a combination of modular drawers with a shelving unit, joined to the Mini-racking structure, both bulky items and small parts can be stored together.



NOTE The unique shape of the Spider[®] post is a Rousseau Metal Inc. trademark.

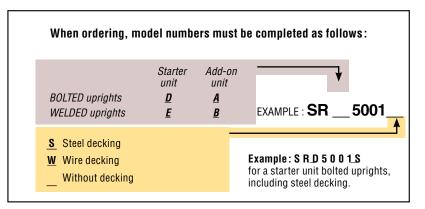
General Dimensions



SRE5127S

Mini-Racking Proposals





Mini-Racking with Choice of Decking

The beams are designed to receive steel shelves (SR40, SH20), wire decking (SR42) or wood panels at least 5/4" thick.

Steel

To order a unit with steel shelves, complete the product number with an S.



Dimensions

Wire

To order a unit with wire shelves, complete the product number with a W; Not compatible with 18" depth

SRE5127W SRB5127W Starter Add-on

For Wood Panels

To order a unit without decking (Ex.: for use with wood panels) leave the product number as is.



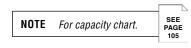
Starter

SRB5127 Add-on



<u>Tie bars</u>

Models include 1 to 3 tie bars, depending on their dimensions.



Mini-Racking with Medium-Duty Beams Number of Levels

U	DIIIGIISIOIIS		NULLINGI OL LEVELS	
W	D	Н	3	4
	18"	75"	SR_5001_	SR_5021_
	24"		SR_5002_	SR_5022_
	36" *	75"	SR_5003_	SR_5023_
48"	48" *		SR_5004_	SR_5024_
40	18"		SR_5005_	SR_5025_
	24"	87"	SR_5006_	SR_5026_
	36" *	07	SR_5007_	SR_5027_
	48"*		SR_5008_	SR_5028_
	18"	75"	SR_5051_	SR_5071_
	24"		SR_5052_	SR_5072_
	36" *		SR_5053_	SR_5073_
	48"*		SR_5054_	SR_5074_
	18"		SR_5055_	SR_5075_
60"	24"	87"	SR_5056_	SR_5076_
	36" *	07	SR_5057_	SR_5077_
	48"*		SR_5058_	SR_5078_
	24"			SR_5080_
	36" *	99"		SR_5081_
	48" *			SR_5082_

Dimensions		Number of Levels			
W	D	H	3	4	
	18"		SR_5101_	SR_5121_	
	24"	75"	SR_5102_	SR_5122_	
	36" *	75	SR_5103_	SR_5123_	
	48"*		SR_5104_	SR_5124_	
	18"	87"	SR_5105_	SR_5125_	
72"	24"		SR_5106_	SR_5126_	
	36" *		SR_5107_	SR_5127_	
	48" *		SR_5108_	SR_5128_	
	24"		—	SR_5130_	
	36" *	99"	—	SR_5131_	
	48" *			SR_5132_	

Medium-Duty Beams

Number of Tie Bars			
Steel	Wire	Wood Panels	
1	ND	1	
1	1	1	
1	1	2	
1	1	3	
		Steel Wire	

*Models are compatible with double shelving units with same depth.

Mini-Racking Proposals

Mini-Racking with Heavy-Duty Beams



Dimensions		Number of Levels		
W	D	Н	3	4
	18"	75"	SR_5151_	SR_5171_
	24"		SR_5152_	SR_5172_
	36" *		SR_5153_	SR_5173_
	48" *		SR_5154_	SR_5174_
	18"		SR_5155_	SR_5175_
72"	24"	87"	SR_5156_	SR_5176_
	36" *	07	SR_5157_	SR_5177_
	48" *		SR_5158_	SR_5178_
	24"		—	SR_5180_
	36" *	99"	—	SR_5181_
	48" *		—	SR_5182_
	18"	75"	SR_5201_	SR_5221_
	24"		SR_5202_	SR_5222_
	36" *		SR_5203_	SR_5223_
	48" *		SR_5204_	SR_5224_
	18"		SR_5205_	SR_5225_
96"	24"	87"	SR_5206_	SR_5226_
	36" *	07	SR_5207_	SR_5227_
	48" *		SR_5208_	SR_5228_
	24"		_	SR_5230_
	36" *	99"		SR_5231_
	48" *		—	SR_5232_

Heavy-Duty Beams

Models include 1 to 3 tie bars, depending on their dimensions. SEE PAGE 105 **NOTE** For capacity chart.

		Number of Tie Bars			
Width	Depth	Steel	Wire	Wood Panels	
	18"	1	ND	2	
72"	24"	1	1	2	
12	36"	1	1	3	
	48	1	1	3	
96"	18"	1	ND	2	
	24"	1	1	2	
	36"	1	1	3	
	48	2	2	3	

Mini-Racking for Standard-Sized Wood Panels

<u>Tie bars</u>

units with same depth.

*Models are compatible with double shelving



Model dimensions are designed to reduce the need to cut wood panels;

4 long-span levels with heavy-duty beams;

Bolted uprights	(require assembly).

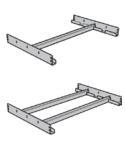
Starter	Add-On	WxDxH
SRD7031	SRA7031	72" x 48½" x 87"
SRD7032	SRA7032	72" x 48½" x 99"
SRD7033	SRA7033	96½" x 24" x 87"
SRD7034	SRA7034	96½" x 24" x 99"
SRD7035	SRA7035	96½" x 48" x 87"
SRD7036	SRA7036	96½" x 48" x 99"
SRD7037	SRA7037	96½" x 48½" x 87"
SRD7038	SRA7038	96½" x 48½" x 99"

NOTE Wood decking are not provided by Rousseau.

Mini-Racking Accessories

300 lb. capacity per rail;

Hanging Rail



Installs on Spider[®] post with hooks, no bolts; Includes security mechanism to keep from accidentally unhooking; 3 installation positions possible : one in the middle

and two closer to the edges; Compatible with SR63-02 hooks (not included);

Hooks pivot once installed on the rail. They can be put on and taken off the rail at all times, even when the rail is in place on the adaptors;

Rail and adaptors in galvanized steel;

Note: When doing a side-to-side combination with a mini-racking and a back-to-back shelving, call the customer service department for compa-tibility of SR62 hanging rails.

Single Rail	WxD
SR62-601801	60" x 18"
SR62-602401	60" x 24"
SR62-603601	60" x 36"
SR62-721801	72" x 18"
SR62-722401	72" x 24"
SR62-723601	72" x 36"
SR62-961801	96" x 18"
SR62-962401	96" x 24"
SR62-963601	96" x 36"

Double Rail	WxD
SR62-602402	60" x 24"
SR62-603602	60" x 36"
SR62-722402	72" x 24"
SR62-723602	72" x 36"
SR62-962402	96" x 24"
SR62-963602	96" x 36"

Hook for Rail

SR62

50 lb. capacity per hook; Hooks pivot once installed on the SR62 rail; Can be put on and taken off even when the rail is in place on the adaptors. n .. II Ρ

SR63

SR48

SH74

Product #	UXH
SR63-02	2 ½" x 5"



Label Holder

	Attaches to SR21 medium-duty or SR22 heavy- duty beams; For use with self-adhesive labels only.				
	Product #	Width			
	NC32-3601	36"			
	NC32-4201	42"			
DL057437	NC32-4801	48"			
	NC32-6001	60"			
	NC32-6601	66"			
_	NC32-7201	72"			
	NC32-9601	96"			

NC32

SR90

Back-to-Back Spacers

Sold in pairs;

Used to attach two sections of Mini-Racking, backto-back, with a 1" space between posts for beam adjustment.

Product # SR48

Laminated Hardwood Top for Shelving

	Designed to be ins units;	talled between two sl	helving
		vith a pair of SH74 sup e unit with work surfa	
maria	Product #	W x D	
1.1	SB90-6024A	60" x 24"	

Frouuci #	WXD	
SR90-6024A	60" x 24"	
SR90-7224A	72" x 24"	
SR90-9624A	96" x 24"	

Wood Top Support



Sold in pairs;
Installed with hook system, without tools, onto the sides of SH or SR uprights;
Designed to support a SR90 laminated hardwood top between two shelving units.

Product #	Width	
SH74-24	24"	



Mini-Racking Accessories

Single Divider

SR61 Double Divider

SR60



Divides those parts that lean vertically against the back of the Mini-racking; Installs on medium-duty (SR21) or heavy-duty (SR22) beams; Divider can be adjusted laterally (left to right)

without tools; Compatible with 24" deep shelving and deeper.

Product #	Depth
SR61-2401	24"

I



Supports parts and boxes that are stored vertically in a Mini-racking unit. Parts lean against "D" shape of the divider; Attaches on two medium-duty (SR21) or two

heavy-duty beams (SR22); Space between the two beams must be 14" c/c;

Divider can be adjusted laterally (left to right) without tools; Compatible with 24" deep shelving and deeper;

Designed to support lateral load.

Product #	DxH
SR60-2415	24" x 15"

Full Height HD Utility Panel

SH69



HD utility panel for end of aisle unit;		
Holes at every 1" c/c;		
Fast and easy hook-o	on assembly;	
Polished look;		
Available in 4 widths: 18" (15 holes) and 24	: 12'' (9 holes), 15" (13 holes), " (21 holes)	
	n light and heavy-duty hooks: H, WM9J, WM9A and WM9B;	
Also compatible with WM9N supports and	WM9C, WM9D, WM9M, WM21 shelf;	
Capacity: 50 lb./squa per panel, evenly dist	are foot, maximum of 500 lb. tributed load;	
Compatible with certa plications. Contact or	ain multi-level shelving ap- ır customer service;	
Complete the produc desired depth: 15", 1	t number by choosing the 8", 24" or 36".	
Product #	Height	
SH6951	51"	

Product #	Height
SH6951	51"
SH6975	75"
SH6987	87"

Side Utility Panel

SH68



The SH68 utility panel for shelving installs on either the inside or the outside upright; Simple assembly, no tools required; Available in 4 widths: 12" (8 holes), 15" (12 holes), 18" (14 holes) and 24" (22 holes) Compatible with both light and heavy-duty hooks: WM9F, WM9G, WM9H, WM9J, WM9A and WM9B; Compatible with WM9C, WM9D, WM9M and WM9N supports; Compatible with WM21 shelf; Capacity: 50 lb./square foot, maximum of 300 lb. per panel, evenly distributed load; Complete the product number by choosing the desired depth: 15", 18", 24", 36" or 48". Bradwat 4

Product #	Height
SH6814	14"
SH6820	20"
SH6832	32"



SRE4542M





Mini-Racking Components

Structural Components



Perforations on fro adjustment;	nt side, every 2" c/c, for beam
14 gauge steel.	
Product #	Height
SR10-039	39"
SR10-051	51"
SR10-075	75"
SR10-087	87"
SR10-099	99"
SR10-111	111"
SR10-123	123"

SR10



R5XEE-4001

SR30 / SR32

Mini-Racking Ladder Braces

Single ladder brace for

15" to 24" depths

Double, interlocked ladder brace for 30" to 48 1/2" depths Sold in pairs;

Recommendations: – 1 pair per upright assembly up to 99" in height

 For upright assemblies over than 99" in height, please contact your customer service representative;

For depths of 30", 36", 48" and 48 ½", ladder braces interlock as shown. Pairs of ladder braces supplied with these models are double ladder braces.

Product #	Depth
SR30-15	15"
SR30-16	16"
SR30-18	18"
SR30-24	24"
SR30-30	30"
SR30-32	32"
SR30-36	36"
SR30-48	48"
SR32-4801*	48 ½"

* The SR32 ladder brace is used to accommodate 48" D wood panels without cutting.

TE	<i>15", 16", 30" and 32" ladder braces are suitable for record storage.</i>	SEE PAGE 234

Welded Mini-Racking Upright Assembly

pright Assembly SR13

Two heavy-duty ladder braces, factory welded onto two universal posts;

Other heights available. Please contact your cust-omer service representative.

· · · · ·	
Product #	DxH
SR13-180752	18" x 75"
SR13-180872	18" x 87"
SR13-240752	24" x 75"
SR13-240872	24" x 87"
SR13-240992	24" x 99"
SR13-300752	30" x 75"
SR13-300872	30" x 87"
SR13-300992	30" x 99"
SR13-360752	36" x 75"
SR13-360872	36" x 87"
SR13-360992	36" x 99"
SR13-480752	48" x 75"
SR13-480872	48" x 87"
SR13-480992	48" x 99"





104

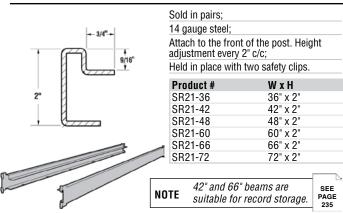
NO.

Mini-Racking Components

SEE PAGE 235

Beams and Tie Bars

Medium-Duty Beams



Medium-Duty Tie Bar

NOTE 15", 16", 30" and 32"

tie bars are suitable for

record storage.

SR21

SR25 / SR26

Hook to the inside of SR21 beams; Made in galvanized steel.

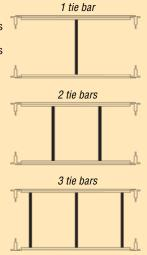
Product #	Depth
SR25-15	15"
SR25-16	16"
SR25-18	18"
SR25-24	24"
SR25-30	30"
SR25-32	32"
SR25-36	36"
SR25-48	48"
SR26-4801*	48 ½"

* The SR26 tie bar is used with SR32 ladder braces to accommodate a 48" D wood panel without cutting.

Beam Capacity Chart

*Shelving load capacity tests are based on ANSI MH28.2 Shelving Manufacturer Association (SMA) standards. Capacities incorporate a safety factor and are valid for an equally distributed load. Capacities are indicated in pounds.





Medium-Duty Beams											
Decking	Width Number of										
Type	Depth	36"	42"	48"	60"	66"	72"	Tie Bars			
Wood Decking *	15" to 24"	1000	1000	975	800	725	650	1			
	30" to 32"	1075	1025	925	775	700	625	2			
	36"	850	875	900	750	700	625	2			
	48"	875	825	775	775	750	650	3			
Steel	15" to 24"	900	900	900	800	750	650	1			
Decking *	30" to 48"	1125	1125	1000	800	750	650	1			
Wire Decking	24" to 48"	600	700	800	800	750	650	1			

Heavy-Duty Beams

Decking	Width Number										
Туре	Depth	60"	72"	96"	Tie Bars						
	15" to 24"	1650	1600	1225	2						
Wood	30" to 32"	1850	1575	1225	2						
Decking *	36"	1750	1600	1225	3						
	48"	1225	1225	1225	3						
Steel	15" to 24"	1350	1350	1225	1						
Decking *	30" to 48"	1925	1600	1225**	1						
Wire Decking	24" to 48"	1000	1200	1200**	1						

**96" x 48" dimensions with steel decking or wire decking require 2 tie bars.

Heavy-Duty Beams

2 1/2



Heavy-Duty Tie Bar

SR27 / SR28

Hook to the inside of SR22 and SR23 beams; Made in galvanized steel

made in garranizou sie	01.
Product #	Depth
SR27-15	15"
SR27-18	18"
SR27-24	24"
SR27-30	30"
SR27-32	32"
SR27-36	36"
SR27-48	48"
SR28-4801*	48 ½"

ladder braces to accommodate a 48" D wood panel without cutting.

Sold in pairs; 3/4"-> 9/16"

12 gauge steel; Attach to the front of the post. Height adjustment every 2" c/c; Held in place with two safety clips. W v U

Flounci #	WXN
SR22-60	60" x 2 ½"
SR22-72	72" x 2 ½"
SR22-96	96" x 2 ½"
SR23-96*	96 ½" x 2 ½"

SR23 beams can accommodate a 96" wide panel without cutting.

* The SR28 tie bar is used with SR32

Mini-Racking Components

Mini-Racking Decking

Steel Decking

SH20: Quadruple folds at the front and back and single fold on the sides; SR40: Triple folds on the sides and single fold at the front and back; Steel decking improves shelf strength.

For standalone Mini-racking or joined together

These dimensions are suitable for a standalone Mini-racking unit or one joined to another.



ATTENTION

To order depending on unit dimensions and for each level of shelving, order the appropriate quantity of shelves and the product number(s) specified in the chart.

SR40 / SH20

Mini-racking ^{or}



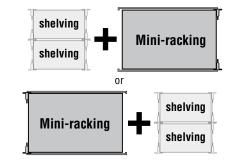


	Beam Width														
Upright		36"	42"			48"	60"		66"		72"			96"	
Assembly	Qty	Product #	Qty	Product #	Qty	Product #	Qty	Product #	Qty	Product #	Qty	Product #	Qty	Product #	
15"	2	SR40-1815	1+	SR40-1815	2	SR40-2415	2+	SR40-1815	1+	SR40-1815	3	SR40-2415	4	SR40-2415	
10	2	3640-1015	1	SR40-2415	2	3840-2413	1	SR40-2415	2	SR40-2415	3	3640-2413	4	3640-2415	
16"	2	SR40-1816	1+	SR40-1816	2	CD40 0416	2+	SR40-1816	1+	SR40-1816	3	SR40-2416	4	SR40-2416	
10	2	3640-1010	1	SR40-2416	2	SR40-2416	1	SR40-2416	2	SR40-2416	3	5R40-2416	4	5R40-2416	
18"	2	SR40-1818	1+	SR40-1818	0	2 SR40-2418	2+	SR40-1818	1+	SR40-1818	3	SR40-2418	4	SR40-2418	
10	2	3640-1010	1	SR40-2418	2		1	SR40-2418	2	SR40-2418					
24"	2	SR40-1824	1+	SR40-1824	0	2 SR40-2424	2+	SR40-1824	1+	SR40-1824	3	SR40-2424	4	SR40-2424	
24	2	3640-1024	1	SR40-2424	2		1	SR40-2424	2	SR40-2424					
30"	2	SH20-3018	1+	SH20-3018	4	SH20-3012	12 4		SH20-3015	1+	SH20-3018	4	SH20-3018	4	SH20-3024
30	2	3020-3010	1	SH20-3024	4	3020-3012		4 5020-3015	2	SH20-3024	4	SH20-3018	4	SH20-3024	
32"	2	SR40-1832	1+	SR40-1832	2	SR40-2432	2+	SR40-1832	1+	SR40-1832	3	SR40-2432	4	CD 40 0400	
32	2	3640-1032	1	SR40-2432	2	3840-2432	1	SR40-2432	2	SR40-2432	3	3840-2432	4	SR40-2432	
36"	2	CH00 2610	1+	SH20-3618	4	SH20-3612	4	SH20-3615	1+	SH20-3618	4	SH20-3618	4	CH00 2604	
30	2	SH20-3618	1	SH20-3624	4	3020-3012	5012 4 5H2U-3015	2	SH20-3624	4	3020-3018	4	SH20-3624		
48"	2	SH20-4818	1+	SH20-4818	4	SH20-4812	4	SH20-4815	1+	SH20-4818	4	01100 4040	4	01100 4004	
48	2	3020-4010	1	SH20-4824	4	3020-4012	4	3020-4815	2	SH20-4824	4	SH20-4818	4	SH20-4824	

For Mini-racking joined to two shelving units

These dimensions are suitable for joining a Mini-racking unit and two shelving units back to back.

		Beam Width										
Upright	48"			60"		72"	96"					
 Assembly	Qty	Product #	Qty	Product #	Qty	Product #	Qty	Product #				
30"	4	SH20-3012	4	SH20-3015	4	SH20-3018	4	SH20-3024				
36"	4	SH20-3612	4	SH20-3615	4	SH20-3618	4	SH20-3624				
48"	4	SH20-4812	4	SH20-4815	4	SH20-4818	4	SH20-4824				



For Mini-racking joined to four shelving units

These dimensions are suitable for joining a Mini-racking unit and two shelving units back to back, on both sides of the Mini-racking unit.

		Beam Width									
Upright		72"		96"							
Assembly	Qty	Product #	Qty Product								
30"	6	SH20-3012	2+	SH20-3012							
30	0	3020-3012	4	SH20-3018							
36"			2 +	SH20-3612							
30	6	SH20-3612	4	SH20-3618							
48"	c	SH20-4812	2+	SH20-4812							
40	6	3020-4012	4	SH20-4818							



106

MINI-RACKING

107

SR42

Mini-Racking Components

Wire Decking



Grid-pattern shelves made from 1/4" steel rods welded togethe;r Product meets fire code standards;

Wire decking offers an interesting alternative to steel decking.

ATTENTION

To order depending on unit dimensions and for each level of shelving, order the appropriate quantity of shelves and the product number(s) specified in the chart.

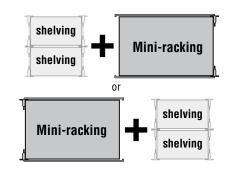
For standalone Mini-racking or joined together



For Mini-racking joined to four shelving units



For Mini-racking joined to two shelving units



		Beam Width														
Upright		36"		42"		48"		60"	60"		66"		72"			96"
Assembly	Qty	Product #	Qty	Product #	Qty	Product #	Qty	Product #	Qty	Product #	Qty	Product #	Qty	Product #		
24"	2	SR42-1824	1+	SR42-1824	ŋ	SR42-2424	2 +	SR42-1824	1+	SR42-1824	3	SR42-2424	4	SR42-2424		
24	2	3042-1024	1	SR42-2424	2		1	SR42-2424	2	SR42-2424	3					
30"	2	SR42-1830	1+	SR42-1830	0	2 SR42-2430	2 +	SR42-1830	1+	SR42-1830	3	SR42-2430	4	SR42-2430		
30	2	3642-1030	1	SR42-2430	2		1	SR42-2430	2	SR42-2430	3	3642-2430	4			
0.0"	0	0040 1000	1+	SR42-1836	<u> </u>	2 SR42-2436	2 +	SR42-1836	1+	SR42-1836	0	SR42-2436	4	0040.0400		
36"	2	SR42-1836	1	SR42-2436			1	SR42-2436	2	SR42-2436	3			SR42-2436		
4.01	2	00404040	1+	SR42-1848	0	0040.0440	2 +	SR42-1848	1+	SR42-1848	•	0040.0440	4	0040.0440		
48"	2	SR42-1848	1	SR42-2448	2	SR42-2448	1	SR42-2448	2	SR42-2448	3	SR42-2448	4	SR42-2448		

Wood Decking Dimensions

Dimensions of 30", 36" and 48" deep units are suitable for Mini-racking and two back-to-back units (except for 96 $\frac{1}{2}$ " W). Please see the S52 technical guide. Some dimensions are suitable for Mini-racking and back to back shelving. See the S52 technical guide.

Wood panels are not provided by Rousseau.IMPORTANTBeams are designed for plywood or particleboard panels
of at least 5%" thick.

