## Aurifil 2020 Designer of the Month Layout

Hosted by Pat Sloan for Aurifil

### Layout Directions

#### **Supply List**

3 yds Background fabric ½ yd binding fabric

- Scraps for squares and 1 x 14" strips from the other fabrics used to make the frames and setting Blocks.
- -Backing 5 yds

#### **Cutting Directions** Frames for Blocks

- Cut 24 strips 1" x 13.5"
- Cut 24 strips 1" x 12.5"

#### **Color squares**

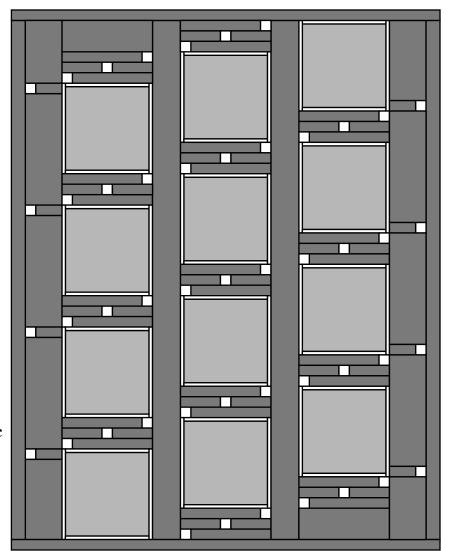
- Cut 47 squares 2" x 2"

### **Layout Setting Block background Fabric**

- Cut 26 strips 2" x 12"
- Cut 26 strips 2" x 6.25"

#### The Rest of the Background Fabric

- Cut 2 strips 4.5" x 75"
- Cut 2 strips 2.5" x 75"
- Cut 2 strips 2" x 62"
- Cut 6 strips 5.75" x 16.5"
- Cut 2 strips 5.75" x 12"
- Cut 2 strips 5.75" x 9.5"
- Cut 2 strips 5" x 13.5"
- Cut 8 strips 2" x 4.25"



Quilt - 61.5" x 77.5"

I Love to Make Quilts.com

A site for Passionate Quilters Hosted by Pat Sloan

I hope you enjoy making this quilt. These instructions may not be reproduced by any mechanical or electronic means, including photocopying.

Making copies for any purpose other than your own personal use is a violation of copyright laws. ©2020 Pat Sloan & Co. LLC, All rights reserved.

(Page - 1)

# I Love to Make Quilts.com

A site for Passionate Quilters Hosted by Pat Sloan

#### **LAYOUT Directions** Frames for Blocks

#### Side border units

1) **Following the diagram** Sew a 2" x 4.25" strip and a 2" color square to each other. Measure 2" x 5.75" Make 8 units

I Love to Make Quilts.com

www.patsloan.com I hope you enjoy making this quilt. These instructions may not be reproduced by any

mechanical or electronic means, including photocopying. Making copies for any purpose other than your own personal use is a violation of copyright laws. ©2020 Pat Sloan & Co. LLC, All rights reserved.

A site for Passionate Quilters Hosted by Pat Sloan

(Page - 2)

# I Love to Make Quilts.com

A site for Passionate Quilters Hosted by Pat Sloan

#### Sew the top Together

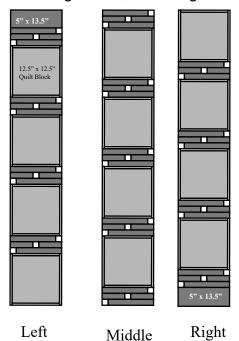
1) **Follow the diagram** sew the 3 quilt blocks into vertical strips.

Left strip - 1 rectangle 5" x 13.5", 4 quilt block units, 4 layout setting blocks Middle strip - 4 quilt block units, 5 layout setting blocks

Right strips - 4 quilt block units, 4 layout setting blocks, 1 rectangle 5" x 13.5"

Make 1 of each

Each Measures 13.5" x 75"



### 2) **Follow the diagram** Sew the 2 side borders **Left border** -

—Use 1 rectangle 5.75" x 9.5" at the top, then alternate 3 border units and 1 rectangles 5.75" x 12" at the bottom —Sew a 2.5" x 75" strip to the left side

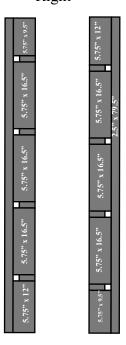
#### Right border -

— Use 1 rectangle 5.75" x 12", at the top, then alternate 4 border units and 3 rectangles 5.75" x 16.5". Sew a 1 rectangle 5.75" x 9.5" at the bottom ——Sew a 2.5" x 75" strip to the right side Make 1 of each Each Measures 7.25" x 75"



I hope you enjoy making this quilt. These instructions may not be reproduced by any mechanical or electronic means, including photocopying.

Making copies for any purpose other than your own personal use is a violation of copyright laws. ©2020 Pat Sloan & Co. LLC, All rights reserved.



Left Right

(Page - 3)

# I Love to Make Quilts.com

A site for Passionate Quilters Hosted by Pat Sloan

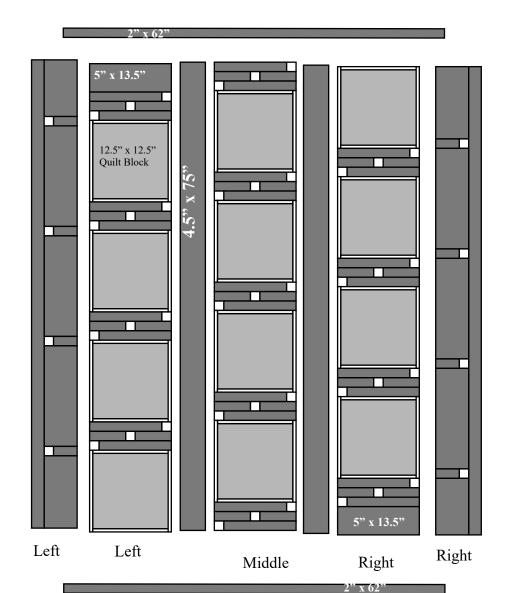
#### 3) Follow the diagram sew

Left border, Left block strip, 4.5" x 75" strip, Middle Block strip, 4.5" x 75" strip, right block Strips and then the Right border.

Add the 2" x 62" top and bottom borders on

Make 1

Measures 61.5" x 77.5"





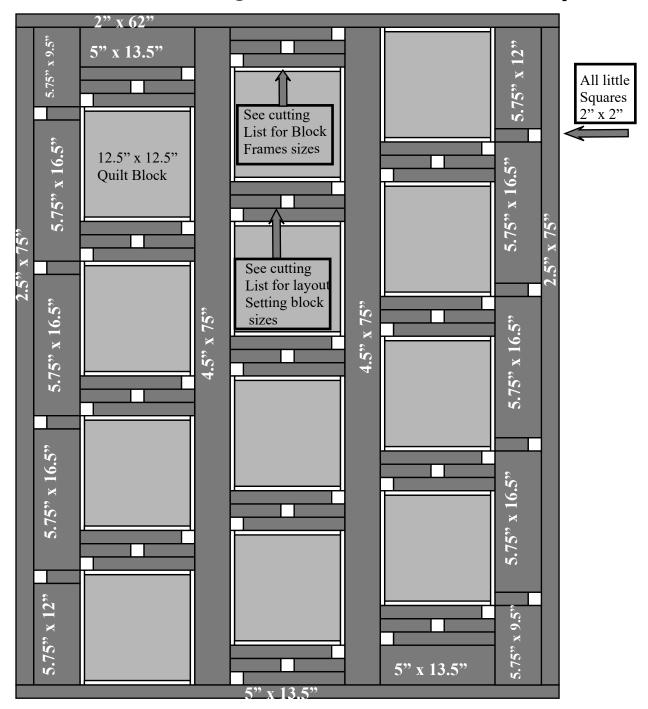
1 Love to Make Quilts.com

I hope you enjoy making this quilt. These instructions may not be reproduced by any mechanical or electronic means, including photocopying.

Making copies for any purpose other than your own personal use is a violation of copyright laws. ©2020 Pat Sloan & Co. LLC, All rights reserved.

A site for Passionate Quilters Hosted by Pat Sloan (Page - 4)

## Aurifil 2020 Designer of the Month Layout





Quilt - 61.5" x 77.5"

J Love to Make Quits.com
A site for Passionate Quilters
Hosted by Pat Sloan

I hope you enjoy making this quilt. These instructions may not be reproduced by any mechanical or electronic means, including photocopying.

Making copies for any purpose other than your own personal use is a violation of copyright laws. ©2020 Pat Sloan & Co. LLC, All rights reserved.

(Page - 5)