
Carrara Quarry Wonky Block



12 1/2" Block Inspired by the Aurifil Carrara Color Builders Collection



Designed by Shannon & Jason Mullett-Bowlsby The Shibaguyz

Materials Needed

Color A - Robert Kaufman Kona Cotton: White


Color B - Robert Kaufman Kona Cotton: Gray

Color C - Robert Kaufman Essex Yarn Dyed


Charcoal


Color **D** - Robert Kaufman Kona Cotton: Black

Step 1 - Cut out pieces to size shown below.




A: White Cut 12 3"x 4"





C: Essex Charcoal Cut 12 1.5"x 4"





Step 2 - Assemble small blocks.

- a. Lay 1 piece of color **B** on top of 1 piece of color **A** slightly wonky (1/4" to 1/2") being sure to center color **B** on color **A** and sew together using a 1/4" seam allowance.
- b. Trim excess allowance to 1/4".
- c. Press seam to darker fabric.
- d. Continue this process laying color **C** on color **B**, sewing then pressing, followed by color **D** on color **C**. Note: when placing subsequent pieces be sure to lay each piece wonky in the opposite direction of the previous piece, e.g. if color **B** is wonked (yes that's a technical term) to the left, color **C** will be wonked to the right. Also center each piece along the center line of Color **A**
- e. Trim each small block to 3.5" tall by 4.5" wide.









3 - Assemble the large block.


- f. Sew 3 small blocks together in a strip using a 1/4" seam allowance.

 Note: Make sure that color A is on the left side of each block as you sew.
- g. Repeat 1-3 times for a total of 4 strips.
- h. Lay strips out in 4 rows to look at the layout.
- i. Turn every other row 180 $^{\circ}$
- j. Sew strips together into one large block
- k. Trim to 12.5" x 12.5" if needed





h. j.



Finished Block













Email Us

Facebook

Twitter

Instagram

Newsletter

Copyright © 2020 Shibaguyz Designz. All rights reserved. This publication is protected under federal copyright laws. Reproduction or distribution of any part of this publication in any form including, but not limited to, print, photocopying, scanning, or on the internet through posting or email is prohibited without written authorization from The Shibaguyz. Please respect the designer, don't copy this.