STEP 1:

Go to www.huntandfishontario.com



STEP 2:



Ontario Fishing & Hunting Licences

For the best experience using this service, use the latest version of Google Chrome. More information on supported browsers is available in the "Helpful Links" - Support and Resources.

If you have not purchased a product on the new online licensing service since November 2018, you must first create your account. See the "Helpful Links" menu above and select "Support and Resources", then select "How to Create Your Online account" tip sheet for more information.



STEP 3:



Login

PRIVACY NOTIFICATION - Personal information is collected under the authority of the Fish and Wildlife Conservation Act, 1997, SO 1997 and will be used for the purposes of identification, enforcement, research, communications and administration. While some of the personal information may be stored outside Canada and is subject to the laws of the jurisdiction where it is stored, private companies under contract to provide the licensing services are contractually obligated to comply with Ontario's Freedom of Information and Protection of Privacy Act with regard to personal information in their custody. For information about collection practices contact. Manager, Licensing and Client Services Section, Fish and Wildliffs Services Branch, Ontario Ministry of Natural Resources and Forestry, 300 Water Street, Peterborough, Ontario, KyJ 3C7, 1-800-387-7011.

☑ I acknowledge and accept the privacy notification

* It is an offence to make a false statement on this application

Email or Outdoors Card Number (Required):

Password (Required):

Forgot your password?



STEP 4:



Create Account

Create with Existing Outdoors Card

Create with New Outdoors Card

You must have an existing Outdoors Card number in order to create an account with that card number.

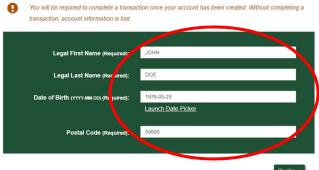
If you have never purchased an Outdoors Card before, you will be required to complete a transaction after creating an account.

STEP 5:





Create Account with a New **Outdoors Card**



STEP 6:



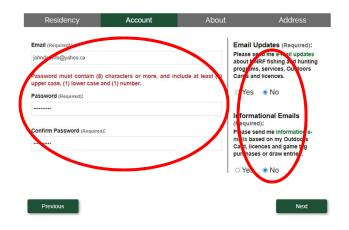
Create Your Account



STEP 7:



Create Your Account

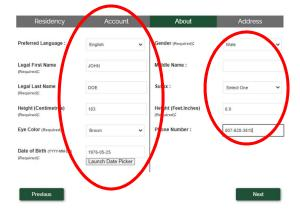


STEP 8: STEP 9:



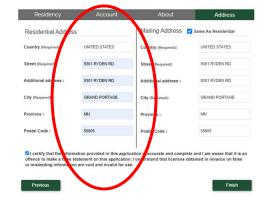


Create Your Account



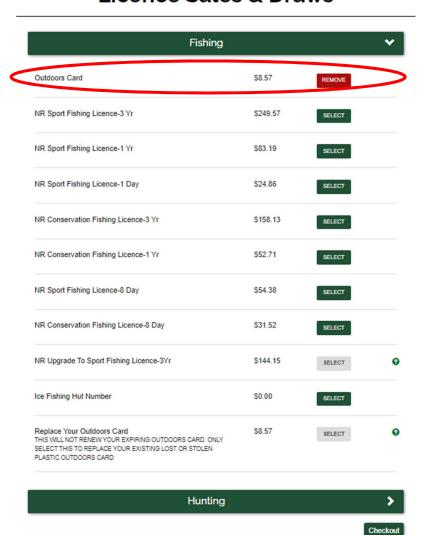


Create Your Account



STEP 10:

Licence Sales & Draws





Make Your Payment

Please review your Items. ₩ Shopping Cart **Client Information** Outdoors Card \$8.57 Outdoors Card Nur 708158278718045 Service Fee(s) \$0.00 Mailing Address: 9301 RYDEN RD. Subtotal \$8.57 HST GRAND PORTAGE \$1,11 \$9.63 Residency Type: Non-Canadian Resident Billing Address Cards Accepted Last Name VISA Country (Required): VISA Address (Required):



STEP 11:

E-mail an original or certified copy of your hunter accreditation along with your outdoors card number to NRISC@ontario.ca. It takes approximately 15 business days to process. Once you've received your accreditation you can move on to Step 12.

STEP 12:

Log back into your account and click on

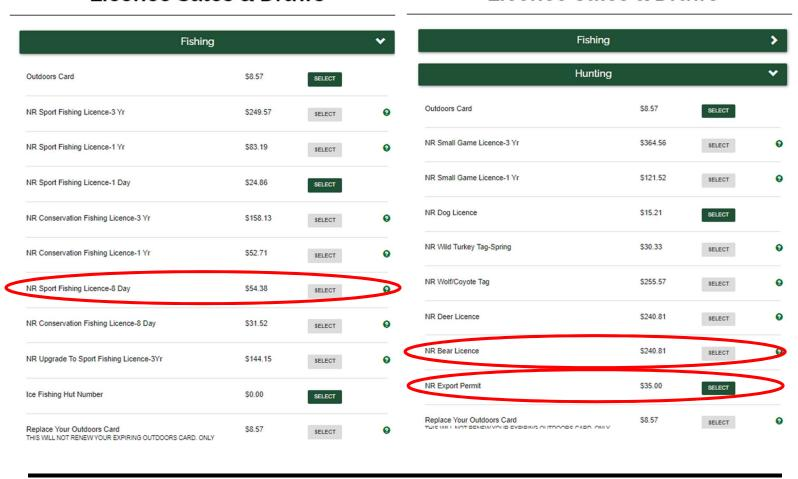
Buy Licence & Enter Draws





Licence Sales & Draws

Licence Sales & Draws







Once your purchase is complete, click on "My Active Licenses" at the top of the page.



Click on "Print Licence Summary" and print...then click on "Preview/Print Available Tags" and print your bear tag. Keep these pages with you when you're traveling into Canada and during your hunt.



My Active Licences

Check out our Tip Sheet on how to print a licence summary and tag from your online account located in the Helpful Links menu - > Support and Resources

