

Deck Building Manual



A guide to Outdoor living from



Table of Contents

Foreword	3
Deck Design	4
Materials	
Railing	
Privacy Screens	12
Deck Skirt	13
Pergolas	15
Planter Boxes	
Lighting	19
Deck Care & Maintenance	21
Outdoor Kitchens	23
Pavers	25
3-Season Rooms	27
Outdoor Tv & Audio Systems	29
Conclusion	

Foreword

Adasd

Deck Design



Designing a deck involves a thoughtful process that integrates functionality, aesthetics, and practical considerations to create an outdoor space that complements your lifestyle while enhancing the beauty and value of your home.

Firstly, consider the layout and purpose of your deck.

Determine how you plan to use the space—whether it's for entertaining, dining, relaxation, or a combination of activities. This understanding will dictate the deck's size, shape, and the incorporation of specific features like seating areas, built-in planters, fire pits, or cooking spaces. A well-thought-out layout ensures efficient use of space and caters to your specific needs and preferences.

Secondly, pay attention to the materials and style that will harmonize with your home's architecture and your personal taste. The choice of decking material, railing design, color schemes, and textures should complement the existing aesthetics of your house while reflecting your design preferences. Whether you opt for the warmth of natural wood, the modern appeal of composite materials, or a blend of different materials, ensure that the design cohesively ties into your home's overall look.



Lastly, consider the practical aspects of your deck design. Evaluate factors such as sun exposure, privacy, and accessibility. Strategically place the deck to take advantage of sunlight or create shaded areas as needed. Incorporate features like pergolas, screens, or landscaping to enhance privacy and create a comfortable, inviting atmosphere. Accessibility considerations,

such as entrances and pathways leading to the deck, are crucial for ensuring ease of use for everyone using the space.



In summary, a well-designed deck integrates functionality, aesthetics, and practical considerations. By carefully planning the layout, selecting suitable materials and styles, and addressing practical aspects, you can create an outdoor space that not only complements your home but also serves as a versatile and enjoyable area for various activities and gatherings.

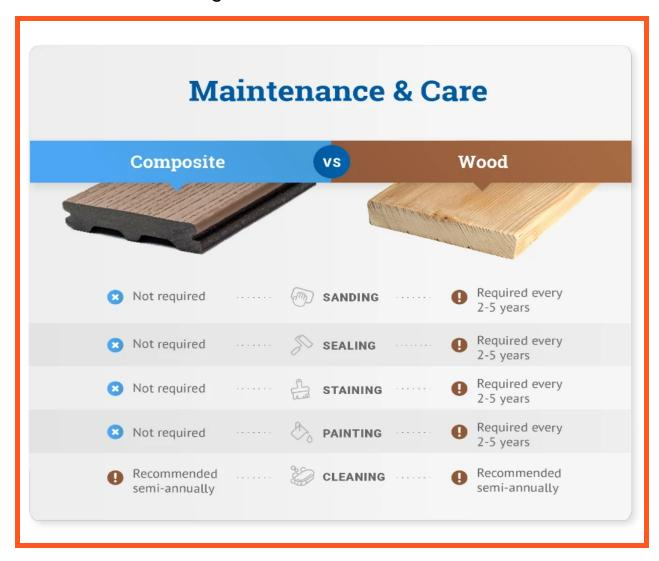
Materials

Choosing the right deck materials involves careful consideration of various factors to ensure that your deck meets both your functional needs and aesthetic preferences. The selection process often revolves around balancing aspects such as durability, maintenance requirements, cost, and environmental impact.



Firstly, consider the climate and location where the deck will be installed. Different materials behave differently in various climates. For instance, wood decking might be prone to decay or warping in humid environments, while PVC or composite decking could withstand moisture better. Understanding how each material reacts to your local weather conditions can help in making an informed decision.

Secondly, assess the level of maintenance you're willing to commit to. While some materials like pressure-treated wood might be cost-effective initially, they often demand regular maintenance, such as staining or sealing, to prolong their lifespan. On the other hand, composite or PVC decking requires minimal maintenance, making them more convenient options for homeowners seeking hassle-free solutions.




Thirdly, factor in the aesthetic appeal and the overall look you desire for your deck. Wood decking, especially cedar, redwood, or tropical hardwoods, offers a natural, warm appearance with various grain patterns and color options. Composite or PVC decking comes in a wide range of colors and textures, providing flexibility to match your home's style.




In essence, the selection of deck materials involves a careful analysis of durability, maintenance, aesthetics, and sustainability. By evaluating these factors in conjunction with your preferences and local conditions, you can make an informed decision that aligns with your needs and values, ensuring a deck that not only looks great but also stands the test of time.

Railing



Deck railing serves as an essential safety feature while also contributing significantly to the aesthetic appeal of your deck. Its primary function is to provide a barrier that prevents accidental falls, especially in elevated or raised deck areas. When considering railing options, you'll find a variety of materials and styles to choose from. Wood, aluminum, composite, glass, and wrought iron are among the popular materials used for deck railings, each offering its own set of advantages in terms of durability, maintenance, and visual appeal. For instance, wood railings offer a classic look and can be customized to match the

deck's design, while aluminum and composite railings often require less maintenance and come in various colors and styles, providing a more modern aesthetic.



Beyond its safety aspect, deck railing also plays a significant role in enhancing the deck's overall appearance. The style and design of the railing can greatly impact the visual appeal of your outdoor space. Baluster choices, railing height, and decorative elements all contribute to the deck's character. Whether you opt for a sleek, minimalist design with clean lines or a more intricate and ornate railing pattern, selecting a railing that complements your deck's aesthetics can elevate its beauty and create a cohesive look that ties into the overall design of your home.

Privacy Screens

Deck privacy screens offer a practical and stylish solution to enhance privacy and create a secluded outdoor space. These screens come in various materials, such as wood, vinyl, composite, or even living plants like hedges or bamboo. They serve as barriers, shielding your deck from neighbors, busy streets, or other nearby spaces while adding an element of visual appeal to your outdoor area. Privacy screens are versatile and can be freestanding, attached to existing structures like fences or walls, or even integrated directly into the deck design, providing a sense of intimacy and seclusion.



Beyond their primary function of providing privacy, these screens also contribute to the aesthetics of your deck. They offer an opportunity to incorporate design elements that complement the overall look of your outdoor space. Whether opting for a lattice pattern that allows some light and airflow while still maintaining privacy, or choosing solid panels for a more enclosed feel, privacy screens can be customized to match the style of your deck. Additionally, creative options like using decorative cutouts, incorporating climbing plants for a natural look, or choosing screens with built-in shelving or seating can further enhance both the functionality and visual appeal of your deck.



Deck Skirt

Deck skirts, also known as deck skirting or lattice panels, are functional and decorative elements that conceal the underside of a deck. These panels are typically installed around the perimeter of the deck, serving as a finishing touch that enhances the deck's appearance while also providing practical benefits. Deck skirts can be crafted from various materials such as wood, vinyl, composite, or even metal, offering a range of design options to complement your deck's style. They help conceal the structural elements, storage areas, or any exposed space beneath the deck, creating a cleaner and more finished look for the entire outdoor space.



Beyond their aesthetic contribution, deck skirts offer functional advantages. They help prevent animals or debris from accumulating beneath the deck, maintain a uniform appearance, and add a sense of cohesion to the overall deck design. Deck skirts can be customized in terms of color, pattern, or design, allowing homeowners to match them with the deck railing, incorporate decorative cutouts for visual interest, or even use them as a backdrop for planting climbing vines or hanging gardens, thereby further enhancing the deck's charm and character.



Pergolas

Pergolas are elegant outdoor structures that add a distinct charm and functionality to a deck or patio area. Typically consisting of vertical posts supporting cross-beams and an open lattice or rafters on top, pergolas create a partially shaded space that integrates well with the surrounding landscape. These structures offer a sense of definition to an outdoor area without completely closing it off, providing a balance between shelter and openness. Pergolas come in various styles and sizes, allowing for customization to suit different design preferences and space requirements.



One of the primary appeals of pergolas is their versatility in both form and function. Apart from providing partial shade, they can serve as a framework for climbing plants such as vines, wisteria, or roses, adding a natural element and further enhancing the aesthetic appeal of the outdoor space. Additionally, pergolas can create a delineated area for dining, lounging, or entertaining, effectively defining separate zones within a larger deck or patio. Some homeowners also opt to install retractable canopies or drapes on their pergolas to offer additional shade or privacy, increasing their functionality and comfort, especially during hot or sunny days.




Planter Boxes



Built-in deck planter boxes are functional and decorative elements that seamlessly integrate greenery into your outdoor living space. These planters are often custom-built and incorporated directly into the deck design, providing a convenient and stylish way to incorporate plants, flowers, or herbs into your deck area. Typically constructed from the same materials as the deck itself, such as wood, composite, or PVC, these planter boxes can be designed to match the deck's aesthetic seamlessly. They offer versatility in size, shape, and placement, allowing

homeowners to tailor them to fit specific areas or accommodate different plant varieties.



Beyond their decorative appeal, built-in deck planter boxes offer several advantages. They not only add natural beauty and color to the deck but also provide a sense of privacy and separation from neighbors or surrounding areas. These planters can serve as a barrier, creating a visual boundary while adding a touch of greenery, enhancing the ambiance of the outdoor space. Additionally, they can be strategically placed to define seating areas, frame staircases, or accentuate specific corners of the deck, contributing to the overall design and functionality of the outdoor living area.

Lighting

Outdoor lighting plays a crucial role in enhancing the functionality, safety, and aesthetics of deck spaces. There's a wide array of lighting options available, ranging from practical fixtures to decorative accents, allowing homeowners to create various atmospheres and functionalities within their outdoor areas. Deck lighting can include overhead fixtures such as pendant lights or chandeliers suspended from pergolas or







www.EvokeDB.com

covered areas, providing ambient illumination for dining or socializing. Recessed or flush-mounted deck lights installed into the deck surface or stairs offer subtle yet effective illumination, guiding pathways and ensuring safety during evening hours.



Strategically placed lighting not only extends the usability of the deck into the night but also accentuates architectural features and landscaping elements. Consideration of different lighting techniques, such as uplighting to highlight trees or plants, downlighting for pathways or steps, or even using string lights or lanterns for a cozy ambiance, can transform the deck area into an inviting and enchanting space. Moreover, energy-efficient options such as LED lights offer long-lasting illumination while being environmentally friendly and cost-effective in the long run, making them a popular choice for outdoor lighting designs.

Deck Care & Maintenance



Regular cleaning and maintenance are essential for preserving the beauty and longevity of a deck, regardless of the chosen material. The frequency and methods of maintenance vary depending on the material of the deck, local climate, and usage patterns. For instance, pressure-treated wood decks benefit from an annual cleaning to remove dirt, mildew, and stains. This typically involves using a deck cleaner and a scrub brush or pressure washer followed by a sealing or staining process to protect the wood from moisture and UV damage.

Composite decking, while low-maintenance, still requires occasional cleaning to prevent mold, mildew, or stains from accumulating. A mild soap and water solution or a specialized composite deck cleaner applied with a brush or sprayer can effectively remove dirt and grime. It's crucial to avoid using harsh chemicals or abrasive cleaners that could damage the surface of the composite material.

For decks made from PVC, aluminum, or other metal materials, regular cleaning with a mild detergent and water solution helps maintain their appearance and durability. Avoid using abrasive tools or cleaners that might scratch or damage the surface. Additionally, inspecting and tightening any loose fasteners, checking for signs of rot or decay, and addressing any issues promptly are vital steps in maintaining the structural integrity of the deck. Overall, a proactive approach to regular cleaning and timely repairs ensures that the deck remains safe, attractive, and functional for years to come.

Outdoor Kitchens

Outdoor kitchens have become increasingly popular for homeowners seeking to expand their living space and entertain guests while enjoying the outdoors. These kitchen setups typically feature cooking appliances, countertops, storage, and sometimes dining areas, all designed for outdoor use. The layout and features of an outdoor kitchen can vary widely based on personal preferences, available space, and budget. Common elements include grills, smokers, pizza ovens, refrigerators, sinks, and storage cabinets, often constructed using materials that can withstand outdoor conditions, such as stainless steel, stone, or durable outdoor-rated materials.



www.EvokeDB.com

The allure of outdoor kitchens lies in their ability to transform the backyard or patio into a multifunctional space for cooking, dining, and socializing. They offer a convenient way to prepare meals while enjoying the fresh air and company of family and friends. Moreover, outdoor kitchens add value to a home by expanding its usable square footage and creating an appealing feature for potential buyers. Their versatility allows for customization based on individual cooking preferences, whether it's for hosting large gatherings or simply enjoying casual outdoor meals with loved ones. When designing an outdoor kitchen, considerations about utility connections, shelter from the elements, and integrating the space seamlessly with the overall landscape and patio layout are crucial for creating a functional and inviting outdoor cooking area.

Pavers

Pavers are versatile and durable materials used in landscaping to create functional and visually appealing surfaces for pathways, patios, driveways, and even outdoor living spaces. Available in various materials like concrete, brick, natural stone, and permeable pavers, they offer a range of colors, shapes, and sizes, allowing for endless design possibilities. These interlocking pieces are installed over a compacted base, providing stability and flexibility while resisting cracking or shifting due to changes in temperature or ground movement.




The appeal of pavers lies in their ability to enhance outdoor aesthetics while offering practical benefits. Their diverse range of styles and textures allows homeowners to create unique patterns and designs, adding character and visual interest to outdoor areas. Additionally, pavers are relatively low-maintenance; routine cleaning with water and mild soap keeps them looking fresh. Their permeable variants are also environmentally friendly, allowing rainwater to filter through, reducing runoff, and replenishing groundwater, which is beneficial for landscaping and the environment. Overall, pavers stand out for their durability, versatility, and ability to elevate the look and functionality of outdoor spaces.



www.EvokeDB.com

3-Season Rooms

A three-season room, also known as a sunroom or enclosed porch, is a versatile addition to a home that offers a middle ground between indoor and outdoor living spaces. Typically, it's a room enclosed with large windows or screens, providing protection from the elements while allowing ample natural light and ventilation. This type of room is designed to be used during spring, summer, and fall—hence the name "three-season." It provides a comfortable space to enjoy the outdoors without being fully exposed to outdoor elements such as rain, insects, or extreme temperatures.



Three-season rooms are adaptable spaces that can serve multiple purposes, from a relaxing lounge area to a dining space or even a home office. They offer a serene environment to unwind, entertain guests, or simply enjoy nature's beauty without dealing with some of the inconveniences associated with being completely outdoors. Moreover, they can be customized with amenities like ceiling fans, heating units, or removable window panels to extend their use into cooler months, making them a versatile and inviting space for most of the year. The design and functionality of a three-season room provide homeowners with a transitional space that seamlessly integrates the comforts of indoor living with the serenity of the outdoors.

Outdoor Tv & Audio Systems



Outdoor TVs and audio systems have become popular additions to outdoor living spaces, offering entertainment and relaxation in an alfresco setting. Outdoor TVs are designed specifically to withstand various weather conditions, including rain, humidity, and extreme temperatures, featuring weatherproof casings and anti-glare screens for optimal viewing even in bright sunlight. These TVs enable homeowners to enjoy movies, sports events, or TV shows while lounging in their outdoor spaces, creating an immersive entertainment experience.

Coupled with outdoor audio systems, such as weather-resistant speakers strategically placed throughout the outdoor area, homeowners can create a captivating ambiance for social gatherings or relaxing moments. Outdoor audio systems are designed to withstand exposure to the elements while delivering high-quality sound. These systems can be integrated with smartphones, tablets, or home automation systems, allowing users to control music playlists or audio sources easily. By blending outdoor TVs and audio systems, individuals can create a personalized outdoor entertainment zone that complements their lifestyle, providing both relaxation and entertainment in their outdoor living spaces.

Conclusion

In the final pages of this comprehensive guide to planning for a new deck, it's evident that creating an outdoor space is much more than assembling wood, composite, or other materials. It's a thoughtful process that involves envisioning, designing, and crafting a functional, beautiful extension of your home. Throughout this book, we've explored the myriad aspects to consider—materials, layout, aesthetics, maintenance, and more—to help you make informed decisions.

As you embark on the journey of planning your new deck, remember that this space is an expression of your lifestyle, personality, and the way you interact with your home. Each decision, from the choice of materials to the design elements and even the maintenance routine, contributes to the deck's longevity, functionality, and charm. With proper planning and consideration, your new deck will not only enhance the value of your property but will also become a cherished haven for relaxation, entertainment, and making lasting memories with family and friends. May this guide serve as a resourceful companion in your deck-building endeavor, guiding you through every step toward creating the perfect outdoor retreat.