MONTHLY REPORT

EAST

DUNDEE

FIRE



DISTRICT

JUNE 2022

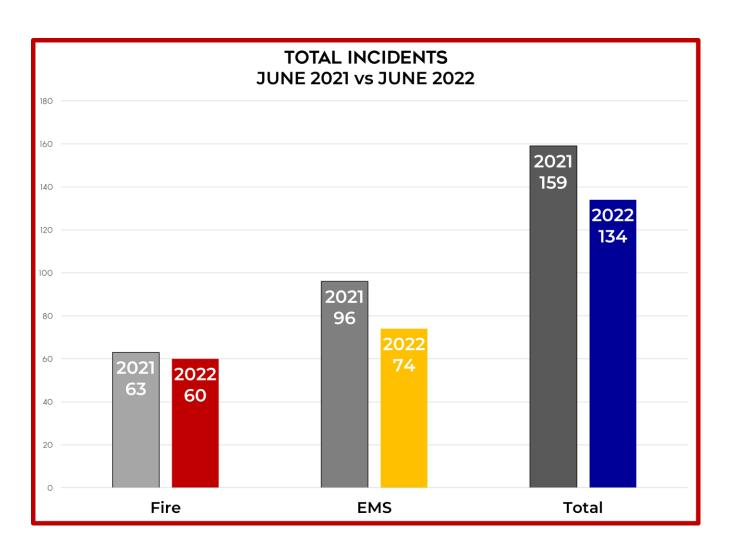
OPERATIONS

East Dundee Fire District (EDFD) responded to 134 incidents during June 2022, with a total of 210 apparatus responses, spending 110 hours and 11 minutes of time.

The ratio of EMS incidents to Fire incidents was 55% to 45%, respectively. There was a total of 60 Fire related calls for June. EMS related calls for the month were 74, including a total of 60 patients treated, with 38 of those transported to area hospitals. COVID-19 was suspected or confirmed in 1 patient.

Overlapping calls (at least one other call at the same time) represents approximately 26% (35 incidents) of the total call volume (134 incidents). Out of that total, there were 24 overlapping incidents (18%) that occurred within the EDFD district.

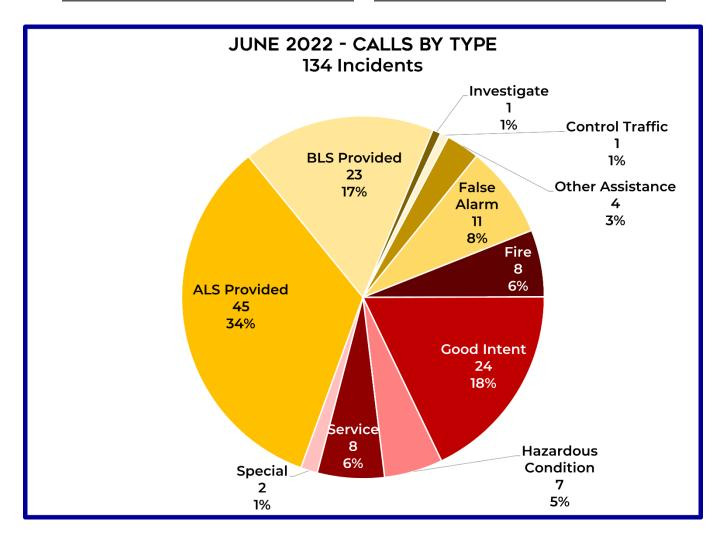
For the month of June, EDFD averaged 2.00 Fire calls per day and 2.47 EMS calls per day for an overall daily average of 4.47 calls per day which is a decrease of 16% over the same period last year.

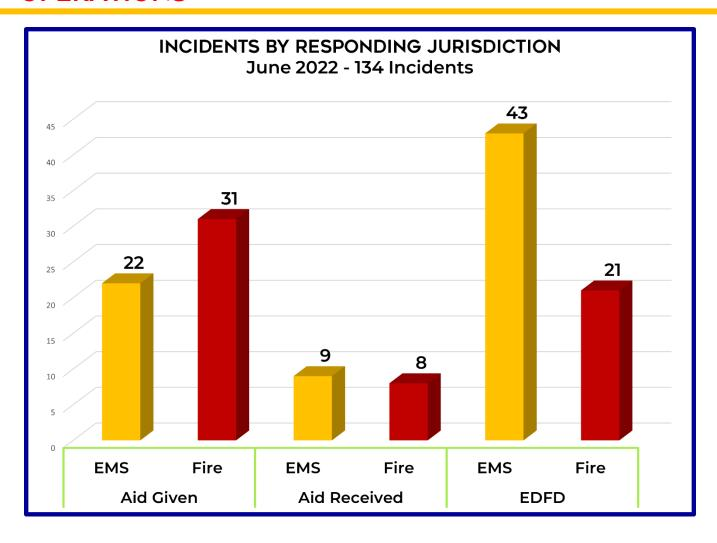


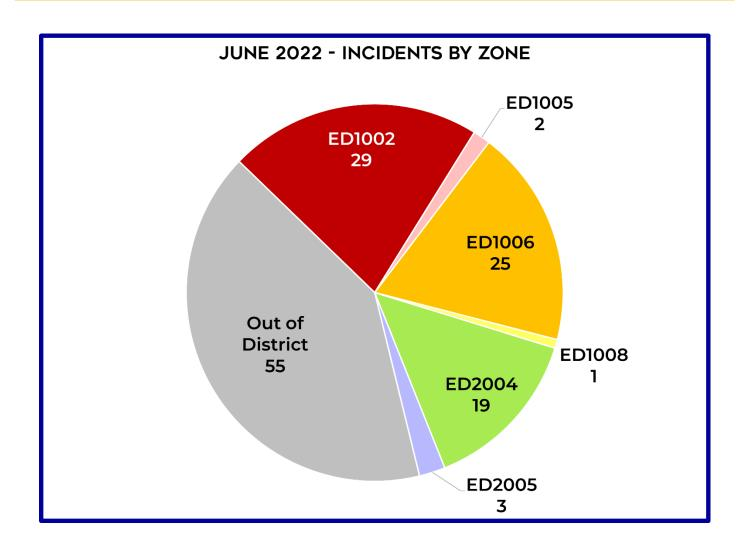
FIRE AND EMS CALL BREAKDOWN FOR JUNE 2022

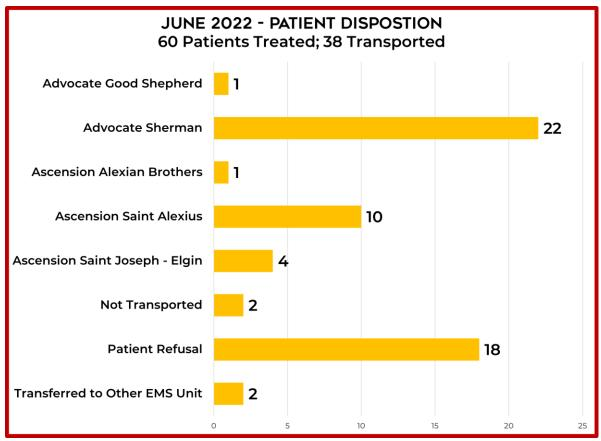
Fires	8
Hazardous Condition	7
Service Call	8
Good Intent	24
Other	2
False Alarm	11
FIRE CALLS TOTAL	60

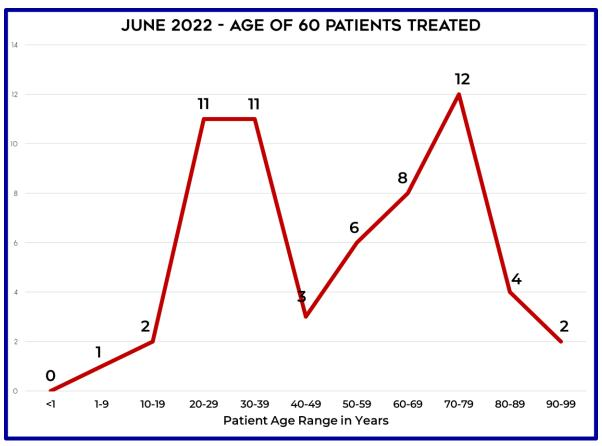
ALS Provided	44
BLS Provided	23
Investigate	1
Control Traffic	1
Standby	0
Other Assistance	5
EMS CALLS TOTAL	74

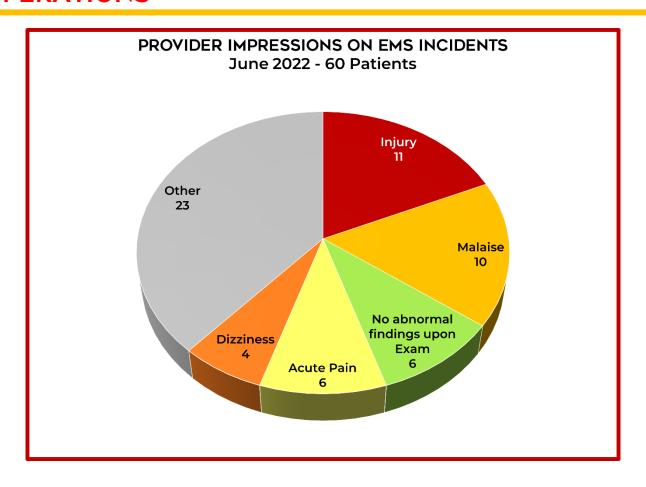




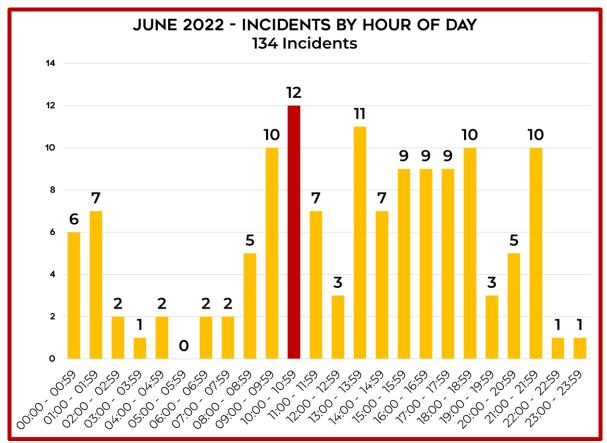


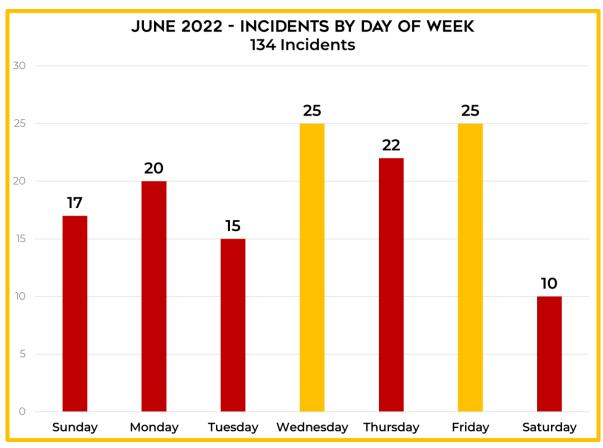


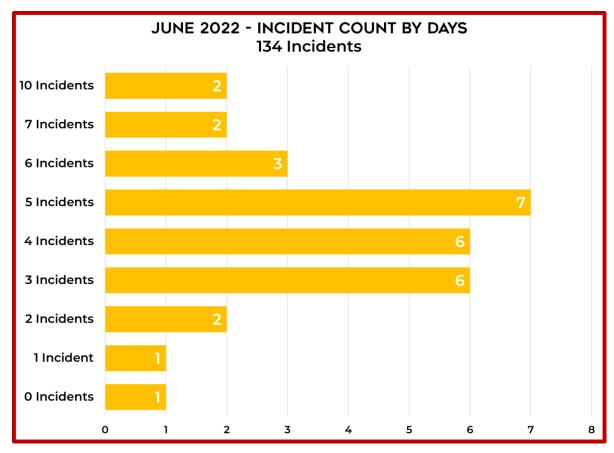


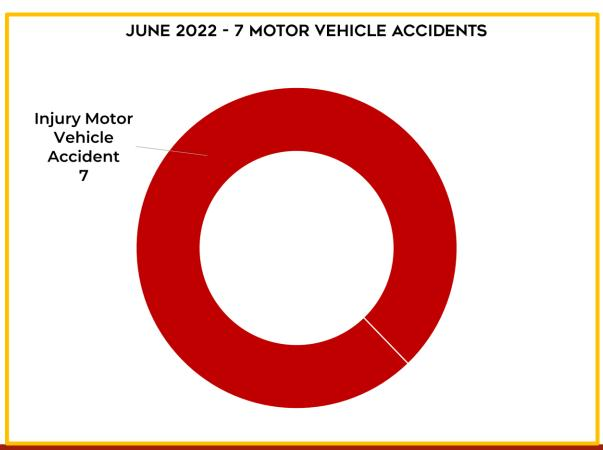


EMS PATIENTS											
Patient Count Transport Count Percentage											
April	63	41	65%								
May	77	54	70%								
June	60	38	63%								
July											
August											
September											
October											
November											
December											
TOTAL	200	133									









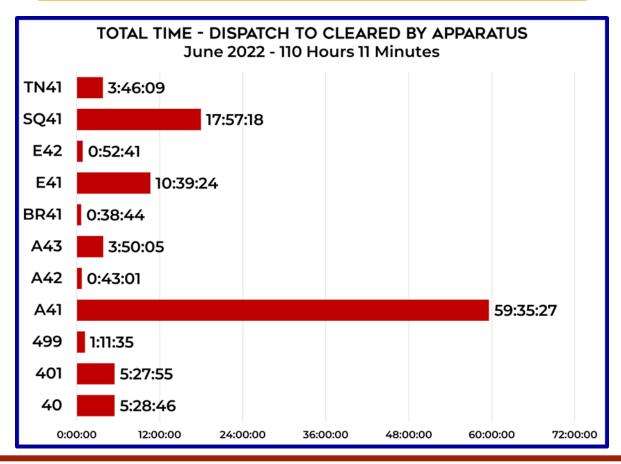
TIME UTILIZATION BY CITY AND APPARATUS IN HOURS:MINUTES:SECONDS

	MAY 2022															
Apparatus	Algonquin	Barrington Hills	Bartlett	Carpentersville	Dundee	East Dundee	Elgin	Gilberts	Hoffman Estates	Saint Charles	Sleepy Hollow	South Barrington	Streamwood	Utica	West Dundee	TOTAL
40		5:11:29		0:06:27		6:32:35						0:49:12				12:39:43
401		0:16:04		2:06:51		4:38:45			0:24:25			1:08:04				8:34:09
410						1:53:32										1:53:32
499				0:00:58		3:27:15				0:00:30		0:04:01				3:32:44
A41		2:08:38		6:08:45	4:29:15	53:38:34			0:35:23	0:01:51		14:38:17				81:40:43
A42		5:24:38				1:43:48										7:08:26
A43																0:00:00
BR41		0:24:25			0:39:47							0:33:06		4:15:46		5:53:04
E41				6:05:33		5:54:00	1:48:00		0:37:21			2:33:05				16:57:59
E42						1:55:47										1:55:47
SQ41		0:16:00		2:29:18	1:04:55	13:22:37						4:06:22				21:19:12
TN41	0:17:52	0:18:24				0:14:31		0:03:53								0:54:40
TOTAL	0:17:52	13:59:38	0:00:00	16:57:52	6:13:57	93:21:24	1:48:00	0:03:53	1:37:09	0:02:21	0:00:00	23:52:07	0:00:00	4:15:46	0:00:00	162:29:59

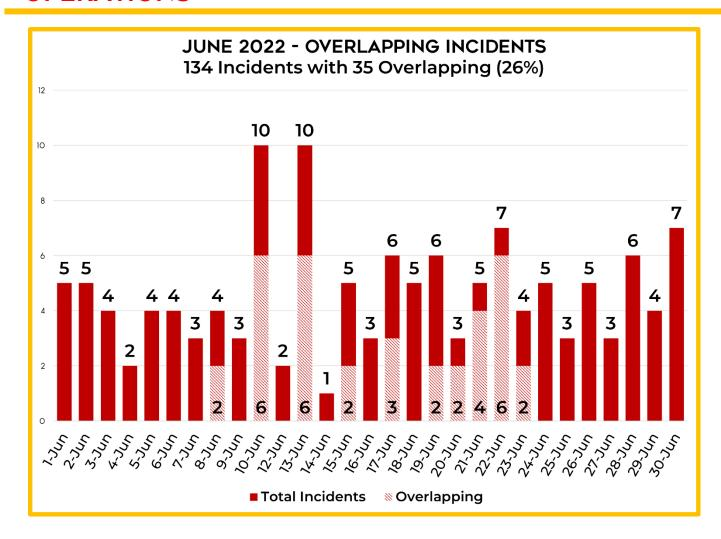
								JUL	NE 2022							
Apparatus	Algonquin	Barrington Hills	Bartlett (Carpentersville	Dundee	East Dundee	Elgin	Gilberts	Hoffman Estates	Saint Charles	Sleepy Hollow	South Barrington	Streamwood	Utica	West Dundee	TOTAL
40		0:23:59		0:14:32		1:38:36						1:12:15			1:59:24	5:28:46
401		0:07:35		1:33:44	0:14:42	0:53:41						2:27:55			0:10:18	5:27:55
410																0:00:00
499						0:49:44						0:21:51				1:11:35
A41		0:05:36		2:13:01	1:51:21	31:15:20	3:58:24		1:34:06	0:02:51		13:58:53	1:11:15		3:24:40	59:35:27
A42						0:43:01										0:43:01
A43						2:13:20						1:36:45				3:50:05
BR41												0:38:44				0:38:44
E41				4:18:52	0:15:17	1:31:11						2:19:15			2:14:49	10:39:24
E42						0:13:40						0:39:01				0:52:41
SQ41		0:25:19		3:58:55	0:34:31	9:00:53						3:57:40				17:57:18
TN41	0:02:14		1:18:38			0:16:02					0:44:05	1:25:10				3:46:09
TOTAL	0:02:14	1:02:29	1:18:38	12:19:04	2:55:51	48:35:28	3:58:24		1:34:06	0:02:51	0:44:05	28:37:29	1:11:15	0:00:00	7:49:11	110:11:05

MONTHLY REPORT JUNE 2022 PAGE 9 OF 15

Apparatus	May	June	TOTAL
40	12:39:43	5:28:46	18:08:29
401	8:34:09	5:27:55	14:02:04
410	1:53:32		1:53:32
499	3:32:44	1:11:35	4:44:19
A41	81:40:43	59:35:27	141:16:10
A42	7:08:26	0:43:01	7:51:27
A43	0:00:00	3:50:05	3:50:05
BR41	5:53:04	0:38:44	6:31:48
E41	16:57:59	10:39:24	27:37:23
E42	1:55:47	0:52:41	2:48:28
SQ41	21:19:12	17:57:18	39:16:30
TN41	0:54:40	3:46:09	4:40:49
TOTAL	162:29:59	110:11:05	272:41:04



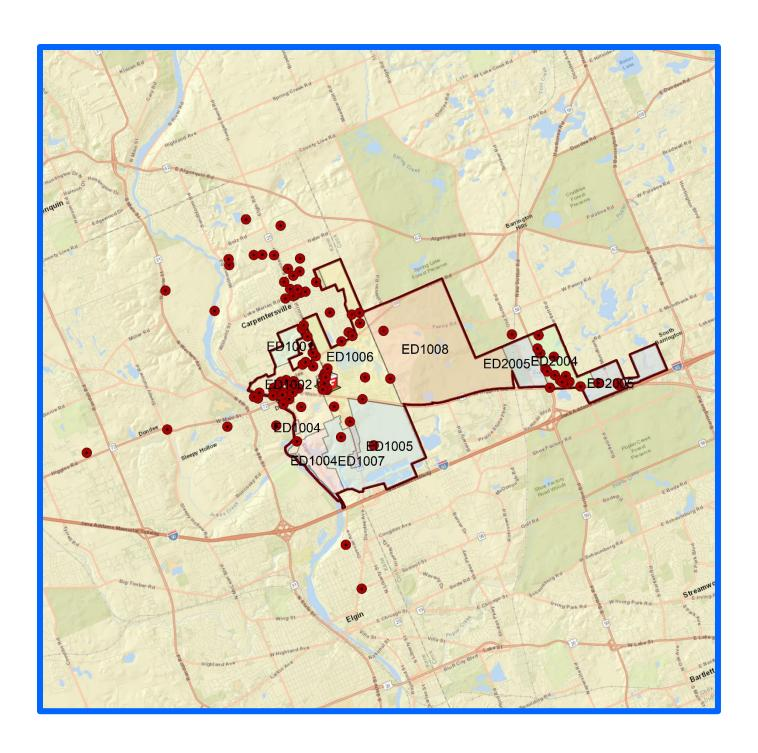
MONTHLY REPORT JUNE 2022 PAGE 10 OF 15



		2022									
	April	May	June	July	August	September	October	November	December		
Total Incidents	114	166	134								
Overlapping Incidents	28	63	35								
Percentage	25%	38%	26%								
Overlapping Incidents - in District	17	43	24								
Percentage	15%	26%	18%								

MONTHLY REPORT JUNE 2022 PAGE 11 OF 15

JUNE 2022 - 134 INCIDENTS



MONTHLY REPORT JUNE 2022 PAGE 12 OF 15

FIRE PREVENTION BUREAU

INSPECTION TYPE	JUNE 2022
Consultation – Hazardous Operation or Complaint	1
Inspection – Final Development	1
Inspection - Occupancy (C of O / Construction)	2
Inspection - Regular Occupancy	77
Permit Inspection - Suppression System, Paint Spray Booth	0
Plan Review - Fire Alarm System	2
Plan Review - Fire Sprinkler System	1
Plan Review – Kitchen Hood Suppression System	1
Plan Review – PreApp/Land Development	1
Re-Inspection	32
TOTAL	118

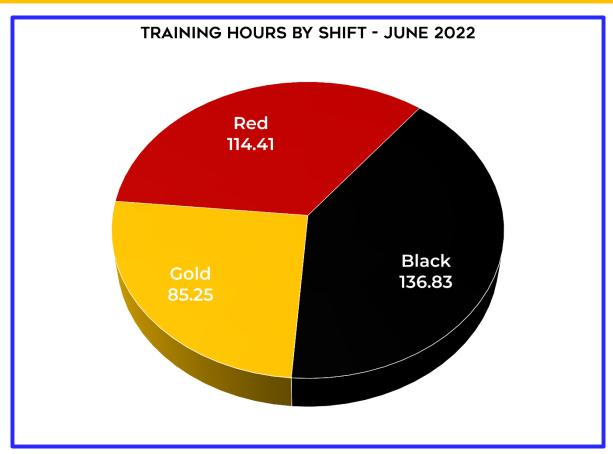
STRUCTURE FIRES - P SAVED VS POT	JUNE 2022				
Туре	Property Use	Percent Saved			
None in Jurisdiction					

MONTHLY REPORT JUNE 2022 PAGE 13 OF 15

TRAINING

ASSIGNMENT NAME	HOURS
2022 Capstone Update for Preceptors	1.00
Apparatus Driver/Operator/FAE refresher	17.00
FF-SCBAA Daily SCBA Inspections	20.00
GEAEMSS 2022 May June CNS Injuries and Neuro Shock (ALL)	18.00
GEAEMSS 2022 Policy #111 & #706 Update MANDATORY (ALL)	5.00
Hearing Conservation	1.00
Pump Training-Hydrant	5.00
Weekly Apparatus Inspections-Ambulance	45.00
Weekly Apparatus Inspections-Engine/Tender	11.00
Ambulance Driver Training	0.50
FF-PT Daily Physical Fitness	0.99
District and Building Familiarization	6.00
FAE-DRAFT Pump Training-Drafting	8.00
Drug Worksheet #1	12.00
EMS Scenarios	3.00
FAE-1410#2 Offensive Two Engines: Handline—Reverse Lead Out	10.00
FAE-1410 #2 Engine and Tender Reverse Lay	24.00
OB Pre-Eclampsia SMO	12.00
Environmental Submersion	12.00
Boat Operations	18.00
Water-Boat Boat Operations	28.00
School Bus Accident Policy #C6	12.00
Ataching the Dive Trailer to the Pick-up Truck	6.00
Standing Medical Orders Review	6.00
Drug Worksheet #2	5.00
UTV Training	28.00
Heat Emergencies	11.00
Initial Trauma Care	11.00
TOTAL	336.49

MONTHLY REPORT JUNE 2022 PAGE 14 OF 15



	Admin	Black	Gold	Red	Total
January	30.25	153.75	163.16	184.50	531.66
February	70.50	157.25	171.75	162.25	561.75
March	13.50	102.25	180.99	164.08	460.82
April	0.00	146.08	169.50	111.00	426.58
May	4.00	18.50	30.75	80.75	134.00
June	0.00	136.83	85.25	114.41	336.49
July					
August					
September					
October					
November					
December					
Total	118.25	714.66	801.40	816.99	2451.30

MONTHLY REPORT JUNE 2022 PAGE 15 OF 15