How to make: Fold along all lines, Cut along dashed line Fold the page lengthways Pull out the two central folds and place in order to make a flip up book.




After a long wait it was finally Saturday, his birthday. His friends arrived with lots of presents. Jimmy was very happy.




On Friday Jimmy went shopping with his mum to buy everything he needed for his birthday party.




On Thursday Jimmy made a shopping list for his party with his sister Jenny.






On Sunday he wrote his party invitations



On Monday he went into school and gave the invitations to his friends.



On Tuesday Jimmy made party hats with his grandma and grandad.

