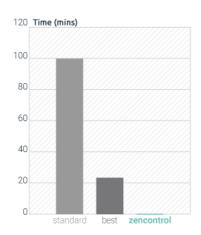


# Save time and money with the Room controller

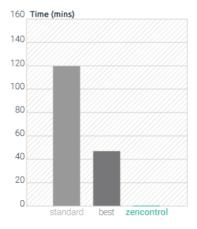
With the innovative features built into every room controller, building lighting control is easier, simpler and reduces installation risk. The below comparisons are made between zencontrol Room controller and other manufacturers DALI gateways. Times are based on the commissioning job by an agent/ engineer and not the installation by the electrician.

# Comparison



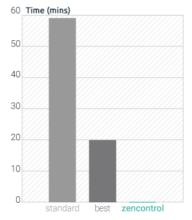
# **Room setup**

Time taken to setup a full DALI line with 10 rooms, 2 switches / room and 2 sensors / room in absence or presence mode



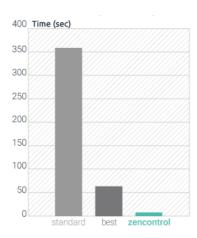
### **Addressing**

Time to address and arrange a full DALI line.
\*Due to the room controls design, devices are
addressed and assigned to rooms
automatically, removing the need for specific
address locations.



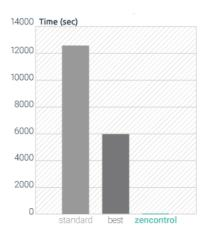
### Grouping

Time to Group a FULL DALI line into 10 rooms



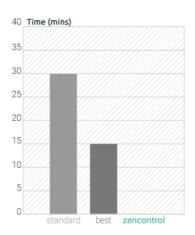
# Single change

Time taken to make a single DALI change.
Includes connecting / getting the current
value and writing value



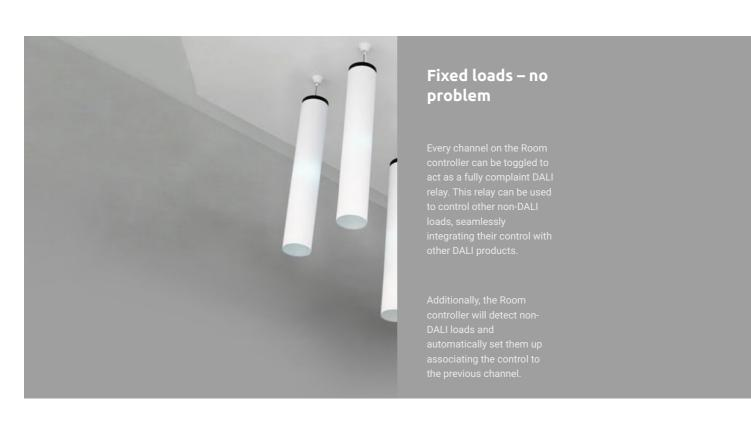
### Thousand changes

Time takes to make 1000 changes on a DALI line. Includes connecting/ getting the current value and writing value



Replace / repair

Time to setup a single DALI light fitting after failure including adding to group and allowing switch and sensor control.



The **Room controller** represents a significant paradigm shift within lighting control. Building upon traditional LCM and DALI Gateways, the Room controller makes a generational jump.







### Commissioning errors sorted

Issues associated with duplicate DALI addresses, which can be caused when relocating fittings, pre-addressed devices or poorly designed products are automatically fixed with zencontrol.

Additionally, the original device will retain its address while the newly added device will be moved to the next free location, reducing the time spent fault finding.

### Simple setup

Don't get tangled up, The Room controller groups and sets up the rooms automatically, allowing the lighting, switches and sensors to work out of the box.

Switches and sensors can work in absence or presence, with time outs of 10 / 15 / 25 / 30 minutes, without a commissioning agent.

Additionally, throughout its entire life, any additional or replaced products will also be addressed, grouped and setup automatically reducing downtime and expensive call out

## **Automatic addressing**

No more running around, zencontrol products address DALI devices automatically and is ready before you even need it.

Add additional fittings at any time knowing they will be addressed and added to the system.



# Wiring

With the zencontrol Room controller, wiring becomes simpler and easier.

Compared to traditional LCM wiring, less custom lead lengths are required making installation for the luminaire manufacturer and the installer easier.

For each room simply connect all light fittings, sensors, switches and emergency lighting together and back into a single channel on the Room controller.

Wiring the Room controller could not be easier.

# The zencontrol advantage


Control systems take a long time to set up and commission, the solution: zencontrol does all the hard parts. Save time, money and reduce risk with the automatic setup features in zencontrol products. Our smart controllers make light work of the tasks which burden installers.

Task	Other systems (conservative)	zencontrol
Random addressing of luminaires	5-10+ mins / 64 fittings	Automatic
Scanning settings from luminaires, switches and sensors	2-10 mins depending on amount of data / 64	
	fittings	Automatic

Readdressing new devices	2 <sup>+</sup> mins	Automatic
Fixing address conflicts	2 <sup>+</sup> mins	Automatic
Setup of switches and sensors	5+	Automatic
Grouping rooms	5-10⁺ mins / group	Automatic
Syncing data changes made by the installer or  1 – 10+ mins depending on what is written		Automatic
users	10 mins depending on what is written	Automatic

\*All information is per DALI line





# Integration

A modern building requires many building services to be connected. zencontrol makes integration easy with several supported methods:

- RS232 connections
- Modbus over IP
- BACnet over IP (server)
- Volt free I/O (low level triggers)
- Cloud based API

Additionally, as BACnet, Modbus and KNX support is at the application controller level, no additional controller between the lighting control system and BMS is required. This reduces cost, increases speed and removes the risk of a single point failure.

Security & Fire stairs

Security & Fire stairs

Fire stairs

Audio / Visual

Integrate via:

DALI

BACnet


RS232

Low level triggers

Cenerator

Cenerator

learn more about integrating system



# **Shorts**

From time to time manufacturers products fail, in some cases the DALI ballast or drivers can short the DALI line. In other cases, poor wiring or setup can lead to a DALI line short. Most installers know that finding a DALI short is a timely process which can sometimes leave the lights uncontrollable for some time.

The room controller is able to identify the room in which a short is present and isolate it from the rest of the DALI line. This significantly reduces the fault-finding

# Full featured and controllable

Out of the box the room controller is designed to work, however a commissioning agent can tailor the product to work for almost any custom requirement.

# Resources

Check out more information and downloads related to the Room controller.

| Room control   DALI controller |
|--------------------------------|--------------------------------|--------------------------------|--------------------------------|
|                                |                                |                                |                                |
|                                |                                |                                |                                |
|                                |                                |                                |                                |
|                                |                                |                                |                                |
|                                |                                |                                |                                |
|                                |                                |                                |                                |

Comparison presentation Indepth presentation Datasheet Product spec page

Are you ready to be part of our revolution?

Find a local supplier

Your Name

# Your Email Your Message submit

### Recent news

New 10A pwm controller

January 16, 2023

Merry Christmas from zencontrol

December 22, 2022

New Smart fan controller

December 13, 2022

New 4 Channel Relay

December 13, 2022

New smart switch touch November 21, 2022

Search...

# <

## Contact

Australia: support@zencontrol.com
Netherlands: info@less-energy.nl

United Kingdom: info@zencontrol.co.uk India: solutions@zencontrol.co.in China: +86 769 8915 0328-801

UAE/GCC/Sri Lanka:sales@zoomlux.com

Cant find your country?
See all distributors

Become a distributor
Become a Solutions provider

# Cloud sign in

Sign in or register to the Cloud to manage your building with an unprecedented level of control and functionality.

Sign in

Not signed up?

Click here.