

.

TABLE OF CONTENTS

The Fairway Difference07
Railing Technologies Overview08
Aluminum Railing10
Steel Railing12
Composite Railing13
Vinyl Railing14
Cellular PVC Railing16
Tri-Layer Railing17
Decking & Railing Combos18
Railing Accessories20
Start Your Project22
Railing Specs23



SCAN THE QR CODE WITH YOUR SMARTPHONE'S CAMERA FOR MORE INFORMATION

















EXPERIENCE THE FAIRWAY DIFFERENCE



Railing technologies for any application.

Create the view you want while maintaining safety and style. Our railing solutions are designed to meet the needs of any environment. Six technologies give you the versatility to get the style you want while ensuring the highest quality and safety standards.



Redefine your expectations.

Great design means something different to everyone. With hundreds of combinations available, you can create a space that inspires. From modern to traditional, the right mix of color and infill style helps to transform your space to become exactly what you expect.



Blend in or stand out.

Railing is the finishing touch on your outdoor space, make it your own. Whether you want to subtly complement the architecture of your home or make a bold statement that makes your neighbors jealous, the choice is yours.

RAILING TECHNOLOGIES

Choose What's Right for You!

A perfect blend of design versatility, precision craftsmanship, and the highest safety standards has led our Fairway Railing Collection to be a top choice in deck and porch railings for more than 20 years. Choose from our range of technologies, colors, and infill styles to add the perfect finishing touch to your outdoor space.

ALUMINUM RAILING







FAIRWAY RAILING ALUMINUM

With two rail styles to choose from, our aluminum railing options are engineered for design flexibility and easy installation. Powder coated for increased durability in the most extreme weather conditions and constructed with our proprietary noise-reducing technology – you get a long-lasting, low maintenance railing system in the exact style you love.

STEEL RAILING







FAIRWAY RAILING

Our steel railing is strong, durable, and low maintenance. Not only does the sleek profile look great with nearly any design style, its powder coated finish ensures a long life standing up to even the harshest weather conditions. Pre-welded, fully assembled panels ensure a fast and simple installation every time.

COMPOSITE RAILING







FAIRWAY RAILING

COMPOSITE

Engineered for durability, strength, and a low maintenance life, our composite railing pairs classic style with infill options that add a modern touch. Designed to withstand extreme weather conditions in any climate, you get the look and feel of real wood without the worry of refinishing, twisting, rotting, or splintering.

VINYL/PVC RAILING

FAIRWAY RAILING

With a robust selection of rail styles and infill designs available, our vinyl, PVC, and Tri-Layer railing options are a perfect combination of strong, sturdy, and low maintenance at a budget that works for you. Designed with strength in mind, all our Vinyl/PVC railing is engineered to last giving you the durable, safe, and reliable performance you expect in the style you want.

VINYL









CELLULAR PVC













SET THE STAGE FOR YOUR PERFECT VIEW.

Now it's time for the details. Find just the right combination of railing style, color, and infill for your space.





A210 Aluminum Railing

Refined Beauty. Unrivaled Strength.

The elegant design of the A210 aluminum railing offers a two-piece top rail, which is ideal for in-rail LED lighting, and is available in two textured colors and one matte finish with six infill options.

ALUMINUM

Railing Colors Available





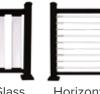


Infill Options Available









Cable




Baluster



Mesh

Panel

ADDITIONAL FEATURES



LED LIGHTING

Two-piece top rail makes LED lighting installation simple and quick.

ALUMINUM

A310 Aluminum Railing

Modern Lines. Perfect Views.

A sleek and modern style, our A310 aluminum rail delivers a variety of mounting options, three traditional colors, and five infill options to create the ultimate customized solution.

Railing Colors Available







Infill Options Available



Aluminum



Slats



Horizontal

Cable



Baluster

Mesh

Panel

ADDITIONAL FEATURES



FASCIA MOUNT

Fascia mount installation maximizes space in your outdoor areas.







S110 Steel Railing

Minimal Design. Timeless Style.

Railing with a timeless character, our S110 steel railing is durable and versatile in its application. Available in two powder coated colors, it can stand alone or be used as an infill.

Railing Colors Available





Infill Options Available



Baluster

ADDITIONAL FEATURES



S110 TOP RAIL

Easily convert top rail into a drink rail with a simple bracket addition.



PRE-WELDED PANEL

Use as an infill for wood and other railing materials.



COMPOSITE

CP310 Composite Railing

Natural Charm. Superior Strength.

A more traditional style railing, our CP310 composite railing features a larger profile, a two-piece top rail that's ideal for in-rail LED lighting, and is available in two colors with five modern infill options.

Railing Colors Available





Infill Options Available



Aluminum





Slats



Cable





Baluster




Composite

ADDITIONAL FEATURES



CP315 TOP RAIL

Easily convert top rail into a drink rail with a simple bracket addition.



LED LIGHTING

Two-piece top rail makes LED lighting installation simple and quick.





FAIRWAY RAILING VINYL/PVC

Vinyl Railing

Classic Look. Dependable Strength.

Affordable, durable, and easy to work with, our vinyl railing features an aluminum core and proprietary noise-reduction technology throughout the top and bottom rails. Several styles ranging from classic to modern offer a wide variety of low-maintenance options that are built to last.

Railing Colors Available



Infill Options Available








INCREASED STRENGTH

Reinforced with an aluminum core for added strength and stability




The timeless design of our V110 vinyl railing is dependable for any application. Available in three colors and four infill choices for a strong, custom, and budget-friendly option.





For a modern style, our V210 vinyl railing features lasting strength and smooth lines. Choose from three classic colors and five infill options to complete your design.





Inviting Detail. Lasting Value.

Diverse in its design, our V220 vinyl railing accommodates nearly any style. Available in three classic colors and six infill options, you have the flexibility to create the exact outdoor space you want.



**Available in V210 and V220 series only



FAIRWAY RAILING

P310 Cellular PVC Railing

Custom Finishes. Lasting Durability.

Our P310 cellular PVC railing can be customized to match your vision. Available in a matte white finish that can be painted, pair the two-piece top rail, ideal for in-rail LED lighting, with one of six infill options.

Railing Colors Available



Infill Options Available




**Product may be painted.

ADDITIONAL FEATURES



P315 TOP RAIL

Easily convert top rail into a drink rail with a simple bracket addition.



LED LIGHTING

Two-piece top rail makes LED lighting installation simple and quick.




FAIRWAY RAILING

TRI-LAYER RAILING

TAM-RAIL

Residential. Multi-Family. Commercial.

Our patented tri-layer railing system, TAM-RAIL offers the versatility of vinyl with the durability of PVC. Strength and durability match with classic style that's a great fit for nearly any project application.



OUTER LAYER is made from du

is made from durable cap stock for an attractive look that is weather resistant and low maintenance.



MIDDLE LAYER

is an innovative composite wood and foam core that adds stiffness.



INTERIOR LAYER

is formulated for impact resistance, offering a protective and sturdy base.

ADDITIONAL FEATURES



POST CAPS

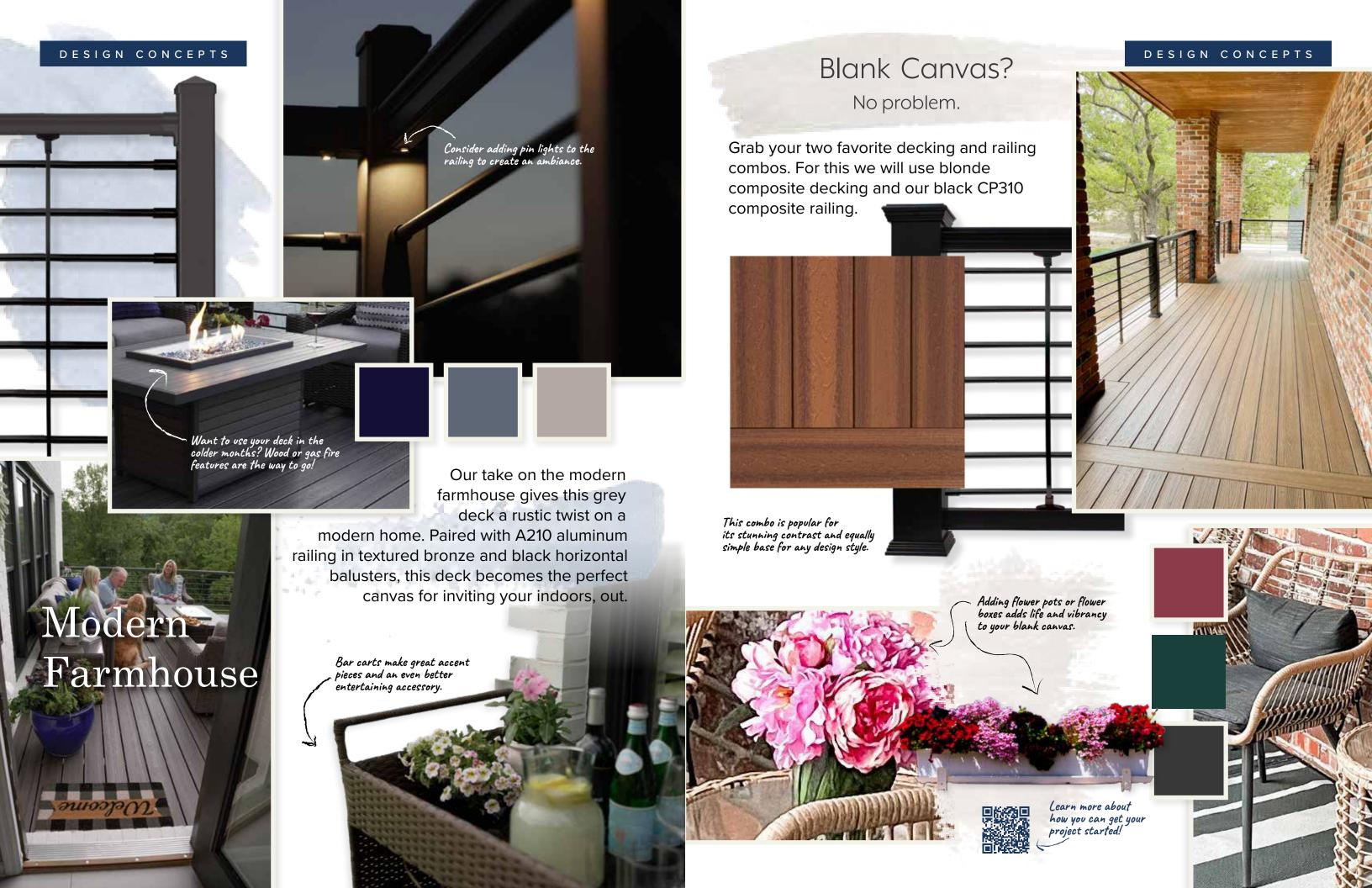
Solar and ColorCast post caps available




POST MOUNT


Wood & Concrete post mount applications





ACCESSORIES







With six different light options, you can create the perfect ambiance for after-dark enjoyment. Use one or use them all, but our daisy chain engineering takes the hassle out of set-up, installation, and usage.



VINYL FENCING

Use to surround the perimeter of your property or accent various areas within.

> Vinyl Post and Rail Fence Vinyl Pool Fence 6' Vinyl Privacy Picket Fence 3' Vinyl Level Picket Fence





PORCH POSTS & COLUMNS


Add style and support to your covered outdoor spaces.



VINYL PERGOLA

Create a beautiful, custom space for entertaining and relaxing.





21

ONLINE RESOURCES

GET YOUR PROJECT STARTED HERE:

Get Your Project Started!

We have several online resources to help Re-Envision your dream outdoor living space. Everything you need to spark inspiration, refine your design style, find the railing you love, and get your project moving is right here!



IDEA GALLERY

Our Idea Gallery is here to give you an idea of how Envision can be used to enhance your home.



VISUALIZER

Our free deck design visualizer helps you to create and imagine the perfect outdoor living space that is uniquely you.



REQUEST A QUOTE

Ready to take the next step to get your project moving? We're ready to help and will get you in touch with the right people.



WHERE TO BUY

Our decking and railing is available at lumberyards and retailers across the country. Find an Envision Dealer near you to get started.

RAILING SPECS												
	Railing Colors											
	Matte White	Textured Bronze	Textured Black	White	Black	Antique Bronze	Black Sand	Almond	Khaki			
Metal												
Aluminum												
A210	•		•									
A310	•	•	•									
Steel												
S110						•	•					
Non-Metal												
Composite												
CP310				•	•							
CP315				•	•							
Vinyl												
V110				•				•	•			
V210				•				•	•			
V215				•				•	•			
V220				•				•	•			
V410												
Cellular PVC												
P310												
P315												
Tri-Layer												
TAM-RAIL												

RAILING SPECS CONT.												
	Railing	Railing Lengths										
	Residential	Commercial	Level					Stair				
	36"	42"	4'	6'	8'	10'	Pre-Assembled Panels	4'	6'	8'		
A210	•	•					3', 4', 5', 6', 7', 8'	•	•	•		
A310	•	•	•		•			•	•	•		
CP310	•	•			•				•	•		
CP315	•	•			•	•			•	•		
S110	•	•		70"	94"		70", 94"		70"	94"		
V110	•	•							•	•		
V210	•	•								•		
V215	•	•								•		
V220	•	•								•		
P310	•	•		•	•				•	•		
P315	•	•		•	•				•	•		
TAM-RAIL	•	•			•				•	•		

	Infill Options										
	Square Baluster	Round Baluster	Glass Slats	Horizontal Cable	Horizontal Baluster	Mesh Panel	3-Rail	Turned	Colonial	Acrylic Panel	
Metal											
Aluminum											
A210	Bronze, Black, White			Stainless Steel	Anodized, Black	Mill, Black	Bronze, Black, White				
A310	Bronze, Black, White		•	Stainless Steel	Anodized, Black	Mill, Black					
Steel											
S110	Bronze, Black										
Non-Metal											
Composite											
CP310	Black	Black, Bronze, White		Stainless Steel	Anodized, Black						
CP315	Black	Black, Bronze, White		Stainless Steel	Anodized, Black						
Vinyl											
V110	White, Almond, Khaki	Black, Bronze, White		Stainless Steel				White, Almond, Khaki			
V210	White, Almond, Khaki	Black, Bronze, White		Stainless Steel					White, Almond, Khaki		
V215	White, Almond, Khaki	Black, Bronze, White		Stainless Steel					White, Almond, Khaki		
V220	White, Almond, Khaki	Black, Bronze, White		Stainless Steel			White, Almond, Khaki		White, Almond, Khaki		
V410	White							White			
Cellular PVC											
P310	White	Black, Bronze, White		Stainless Steel	Anodized, Black	Mill, Black					
P315	White	Black, Bronze, White		Stainless Steel	Anodized, Black	Mill, Black					
Tri-Layer											
TAM-RAIL	White										

For installation or technical questions please refer to EnvisionOutdoorLiving.com

