

Types of New Development

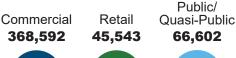
Residential: 1,401 Total Units Single-Family Planned Townhouses Detached **Apartments** Residential 905 451 Assisted-Manufactured **Twins** Living Homes Condos







Non-Residential: 2,483,942 Total Square Feet








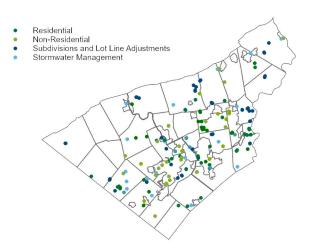
Industrial





^{*} Warehouse number is a subset of industrial total square footage.

Location of Development



Year to Date (Year to Year) Residential Units —— Non-Residential Square Footage 1,000 800 **792** 600 4.8 mil 400 3.2 mil 220 1,650,863 200 - 1.6 mil 277,392 556,687 Feb Jan Mar