Surrey Property Exchange

LOCAL MARKET UPDATE

WITH

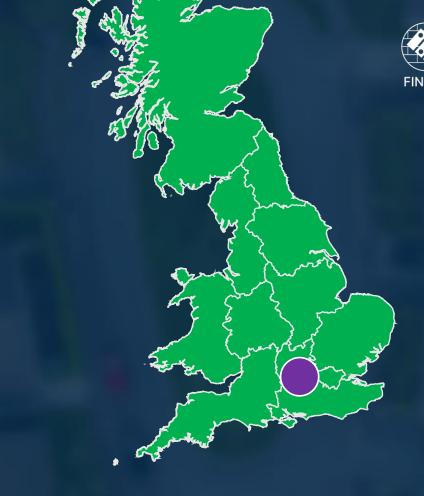


MARKET DATA - Surrey Property Exchange

Yield UK Overview

London	4.2%	+0.9%
Scotland	5.6%	▲ +1.1%
North West	4.9%	+1.9%
Wales	4.5%	+0.7%
West Midlands	4.2%	+0.2 %
South West	4.3%	+1.1%
North East	5.8%	+0.3 %
East Midlands	4.3%	▲ +0.4%
South East	4.1%	+0.6%
Yorks. & Humber	4.8%	+1.1 %
East of England	3.9%	▲ +0.3%
Meeting Surrounding	3.9%	+0.1 %

Meeting Surrounding - For Sale Data			
Av. Asking Price	£584,122	•	-0.5%
Av. Days to Sell	73	\blacksquare	-5.1%
Av. Days to Complete (STC)	66		+4.3%



Meeting Surrounding	- To Rent Data	
Av. Rent PCM	£1,918	-0.4 %
Av. Days to Let	78	+2.9 %
Av. Days in Void	58	46.2 %

Motivated Sellers & Strategies



For Sale

Last 30 Days

New listings	1704	▼ -9.3%
Fallen through	534	▲ +59.4%
Price reduced	655	▲ +19.7%
New listings > 90 day	450	▲ +18.4%
STC > 90 day	581	▲ +31.4%
STC	1430	+4.2 %
Sold	824	▲+42.3 %

To Rent

Last 30 Days

New listings	691	▼ -12.2%
Let	1358	▲ +27.2%

Strategies Stock

Buy to let	1700 ▲ +3.5%
HMO PD Conversion	2948 🔺 +7.3%
HMOs in A4 area	0 • 0.0%
BRRR & Flip	955 ▼ -0.9%
1 to 2-bed conv.	113 🔺 +4.6%
Short leases	67 ▼ -9.5%
Lease options	364 • 0.0%
Block of flats	13 • 0.0%
R2R	172 ▲ +3.0%
Com. To Resi.	150 ▼ -2.0%



Motivated Sellers & Strategies

For Sale

Last 30 Days

New listings	182	▼ -10.3%
Fallen through	51	▲ +41.0%
Price reduced	77	▲ +35.1%
New listings > 90 day	60	▲ +11.43%
STC > 90 day	51	▲+24.4 %
STC	124	▼ -24.5%
Sold	101	▲+38.4 %

To Rent	Last 30 Days
New listings	82 ▼-34.9%
Let	214 • +12.0%

Strategies Stock

Buy to let	191	▲ +0.5%
HMO PD Conversion	240	▼ -0.8%
HMOs in A4 area	0	• 0.0%
BRRR & Flip	86	• 0.0%
1 to 2-bed conv.	16	▲+14.3 %
Short leases	6	• 0.0%
Lease options	50	▲ +8.7%
Block of flats	1	▼ -50.0%
R2R	47	▲ +2.2%
Com. To Resi.	29	▲ +7.4%

PROPERTY FILT REPORT REPORT FIND GREAT DEALS FASTER

Motivated Sellers & Strategies

For Sale

Last 30 Days

New listings	164	▼ -22.6%
Fallen through	42	▲ +38.5%
Price reduced	62	▼ -10.1%
New listings > 90 day	22	▼ -8.3%
STC > 90 day	68	▲+33.3 %
STC	162	▼ -38.3%
Sold	84	▲+90.9%

To Rent

Last 30 Days

New listings	82	▼ -16.3%
Let	171	▲+62.9 %

Strategies Stock

Buy to let	197 ▼ -2.5 %
HMO PD Conversion	271 • +2.3%
HMOs in A4 area	0 • 0.0%
BRRR & Flip	108 ▼ -1.8 %
1 to 2-bed conv.	5 ▼-28.6%
Short leases	4 ▼-33.3%
Lease options	37 ▼ -2.6 %
Block of flats	1 • 0.0%
R2R	7 ▼ -12.5%
Com. To Resi.	5 ▼ -16.7%

Motivated Sellers & Strategies



For Sale

Last 30 Days

New listings	224	▼ -10.4%
Fallen through	61	▲ +73.6%
Price reduced	81	▲+30.6 %
New listings > 90 day	59	▲ +11.3%
STC > 90 day	102	▲+37.8 %
STC	244	▲+46.0 %
Sold	126	▲ +61.5%

П	Rent
	KEIIL

Last 30 Days

New listings	62	▼ -27.1%
Let	190	▲ +12.4%

Strategies Stock

Buy to let	216 ▼ -3.6%
HMO PD Conversion	368 ▲ +8.6%
HMOs in A4 area	0 • 0.0%
BRRR & Flip	151 ▲ +8.6%
1 to 2-bed conv.	13 ▼ -7.1%
Short leases	23 A +15.0%
Lease options	35 ▲+16.7%
Block of flats	0 • 0.0%
R2R	11 ▼ -21.4%
Com. To Resi.	12 • 0.0%

MARKET DATA - Surrey Property Exchange

Deal of the month

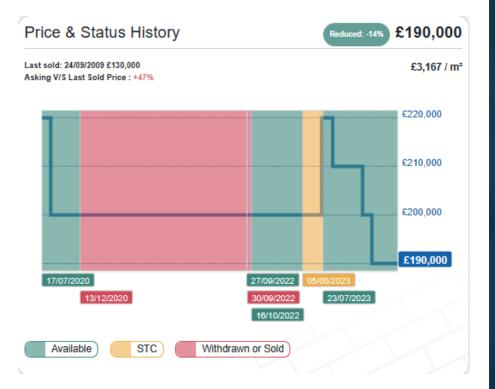
Adverts found for this property Fo

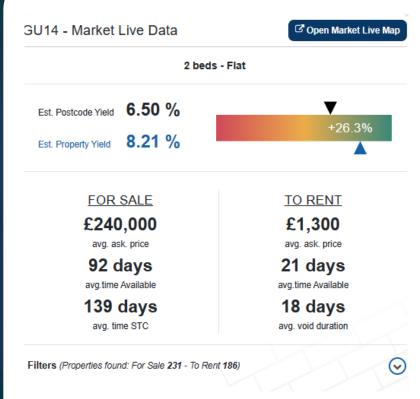


To Rent:















First OFF month



SCAN ME NOW https://register.property-filter.co.uk/richards