

### Tulsa Garden Club

gardening · community · education

#### Beautifying Tulsa since 1929!

PO Box 521003 Tulsa OK 74152-1003

Member: National Garden Clubs and Oklahoma Garden Clubs





## Tulsa Garden Club 2022-2023 Officers

Plant Oklahoma: Let's Think Global and Plant Local

President, Kathi Blazer 1<sup>st</sup> Vice President, Phyllis Ogilvie Recording Secretary, Cathy Covington Corresponding Secretary,

**Susan Henderson** 

Treasurer, Nancy Gleeson
Assistant Treasurer, Judy Carter
Historian, Judy Weaver & Linda Smith

TulsaGardenClub@gmail.com



### **Table of Contents**

Page 3 President's Perspective

Page 4 Passport to Paradise

Page 5 History Bites

Page 6 Gardening for Birds

Page 7 Gardening with Nature

Page 8 Why Flower Shows?



### Rose Fund

April 2023

www.TulsaGardenClub.org/Rose-Fund

**DONORS** 

**HONOREES**Linda Cooper

Cathy, Drs. Carletti

Maxwell, Stevens &

Staff

Drs. Carletti, Maxwell

\_

Stevens & Staff

Jerry Clark

Jerry Deason

Cindy & Bill Davis Teresa Hughes

Ms. June—loving Mom

of Kay Huddleston

Linda & Larry Kester

Ardell Maack

Rachel and Jane won FREE
tickets for 72nd Annual
Garden Tour during
Springfest 2023! Get \$15
Advance Tickets at Tulsa
Garden Center OR

Eventbrite!

EIN 73-1359566 Tulsa Garden Club is a not-for-profit educational organization subordinate to Oklahoma Garden Clubs. Charitable gifts are deductible to the extent allowed by current tax law.



Order bulbs and perennials! Click the Bloomin' Buck\$ image/link, choose Tulsa Garden Club.



## **President's Perspective**

by Kathi Blazer, Member since 2018



What does it feel like to be a Member of a long-established Tulsa tradition?



- Proud
- Knowledgeable
- An active community member and participant
- A supporter of environmental groups outside of the club
- A lover of all growing green things
- · A student, always learning
- A benefactor of OSU horticulture and landscape architecture, TCC's Second Chance program with Conner Correctional Center inmates, OSU's Oklahoma

Gardening
program aired on
OETA and
YouTube, Tulsa
Garden Center
and various
Woodward Park
programs.

- Pleased when others recognize your outstanding club and seek your input
- Pleased to reach out to Youth
- Happy to work with all of our Members and Partners



Kathi Raun Hromas Blazer President, 2022-2024

I continue to be amazed at what we do as an everchanging club. I'm certain other groups have similar pride. However, ours is longstanding and devoted to gardening, community and education. In just six brief years I personally feel like I'm a Tulsan because of the activism of 94-year-old Tulsa Garden Club.

Thank you.

Here's to you having the same grand experience!

Kathi

Join us during National Garden Week, especially on <u>Monday, June 5</u>, and <u>Wednesday, June 7</u>!







## 72nd Annual Garden Tour

10am—4pm Saturday, May 20, 2023

### Special thanks to our generous garden/homeowners!

- Alice Rodgers
- **Shana and Trase Mahan**
- **Chris Murphy and Ben Stewart**
- **Cindy and Bill Davis**



## **Rodgers** 1519 East 26th Place

\*\$5 RAFFLE **TICKET** \*\$20 5-TICKET **BUNDLE** 

**TEXAS LIMESTONE BENCH COURTESY** 

**HARDSCAPE MATERIALS** 



\$300 value!

All Garden Tour Proceeds benefit gardening education. Questions? TulsaGardenClub@gmail.com

### Mahan

### 2120 East 30th Place


Patrons help present "Passport to Paradise" to fund the Club's formal and informal gardening education projects. Click for more about the Tour and our giving Patrons.





## **Passport to Paradise**

Four Midtown Tulsa Private Gardens









# MurphyStewart 4636 South Wheeling Avenue

\$15 Advance\* Tickets until 3pm, Friday, May 19: Tulsa Garden Center and Eventbrite.

\$20 Tour Day tickets at first garden visited.

\*Redeem Advance Tickets for Tour Guide at first garden visited.

Present Tour Guide at each garden for self-guided strolling.



## Davis 4323 Oak Road

Stop at the Club's Garden Kiosk when you visit 4323 Oak Road. Get garden tools and raffle tickets to



be eligible to win the limestone bench donated by Hardscape Materials!





## **History Bites**


by Linda Smith, Member since 2017 and Judith Weaver, Member since 2016




### **YESTERDAY**

This article came from the Tulsa Garden Club's archives. It was published in 1960 by the *Tulsa Daily World* newspaper. Photos are from the 10th Garden Tour brochure, April 23 - 24, 1960.









### **TODAY**

How did Tulsa Garden Club archives end up on thumb drives? Josie Driskill, President of the Tulsa Garden Club, 2018-2020, saw the need



to digitize our records due to a flood in the basement. Members Nancy Moerer and Marillyn Lay volunteered for this project and copied every single page of yearbooks at the Tulsa Historical Society. Working 3-4 hours a day, the tedious process took a month.

President Driskill presented the Historical Society with \$1000 from the Club in appreciation for providing supplies and assistance. How thankful we are to have the history of Tulsa Garden Club available at our fingertips!



## **Gardening for Birds**

by Joanna Potts, Member since 2018

Spring is in the air as we hear the early morning song of the American Robin, *Turdus migratorius*. They have returned to us from their winter stay, probably in some moist woods where berry trees were more common. Now they are back in our lawns, fields, city parks, woodlands and forests, too. Males vie for breeding territories where their new families will be raised. Maybe you will be lucky and get a front row seat to watch the magic.

Robins are found through out most of North America, Alaska and Canada to Florida and Mexico, and can be found on both coasts. The term "robin"

Photo courtesy *Song and Garden Birds of North America* by Alexander Wetmore A volume in the Natural Science Library prepared by National Geographic Book Service Merle Severy, Chief

A member of the Thrush family, robins are a medium-size bird and used as the yardstick in estimating other medium-sized birds. They have brown backs and reddish-orange breasts, the female is duller in color. The male has a black to grey round head with white eye arcs and a white throat with black streaks. The belly and under tail coverts are also white, the bill is yellow mainly with a black tip. Their legs and feet are brown. The juvenal is paler in color and has dark spots on his chest like other birds in the thrush family. His spots are lost after his first molt.

for this species has been recorded since at least 1703.

Robins are a very familiar sight, early in the morning, running and hopping on our lawns in an upright stance, foraging for worms. They actually hunt earthworms by sight and not by hearing them under ground. Due to their habit of ground feeding, robins are vulnerable to pesticide poisoning and can be an indicator of pollution.

They normally raise two or three broods, April to July in nests from 5 to 15 feet above ground in a dense bush or fork in a tree. You might also see them in a sheltered recess or shelf on a building to keep out of the rain. The female alone builds the nest from grasses and mud making a neat deep cup with her feet and

wing, with softer grasses lining the inside. She will lay one blue egg a day till her clutch of three to five are complete. She alone incubates them for 12 to 14 days. Both parents feed chicks earthworms, insects and berries before the babies leave two weeks after hatching. All babies leave the nest with-in two days of each other while father oversees care until they can fly two weeks later. This allows mom to return to nest building for the next brood. Interesting fact for us in Oklahoma, the American robin is suspected to be the key host and carrier for the West Nile Virus.

Crows and Blue Jays are the first to succumb to the virus and die earlier so we know it's around. The robins' living a longer time with the virus, gives it more time to infect the mosquitos, which then transmit the virus to humans.

Resources: Audubon Land Bird Guide by Richard H Pough, Wikipedia, Backyard Birds & Blooms Pocket Guide, All About Robin Nests and Robin Eggs By Kenn and Kimberly Kaufman, Guide to North American Birds text by Kenn Kaufman, adapted from Lives of North American Birds, The Cornell Lab, All About Birds.





## Why Flower Shows?

By Linda Smith, Member since 2017



### **EXHIBITING HORTICULTURE**

When you exhibit horticulture in a flower show all exhibits must be fresh and grown by the exhibitor. The plant must have been in the possession of the exhibitor the appropriate num-



ber of days as stated in the flower show schedule. If you plan to purchase a plant, plan well ahead of the show. Annuals, perennials, house plants, vegetables and fruit must have been in your possession 90 days. Troughs and arboreals for six months.

Plant material must be in its natural state. Only foliage or flowers naturally grown and still attached to the specimen can be entered. Unattached foliage is never included. Trimming foliage and flowers to remove damage is permitted.

You may not alter the plant in any way. No shine products may be applied to the plant. Specimens and pots entered should be clean with all debris, dirt and damage removed by the exhibitor. It is permissible to cover soil with unobtrusive coverings such as coarse sand, poultry grit, pea gravel, etc.

### Watch for the Horticulture-Specialty Show Schedule, October 2023.

### Tulsa Garden Club

Members and guests take gardening education "on the road" for the third year during National Garden Week. 8am leaving Tulsa Garden Center.

**\$60** includes bus, lunch, snacks, fees for the day.

### May 26 deadline:

check payable to Tulsa Garden Club: PO Box 521003 Tulsa OK 74152-1003 OR

register via **Eventbrite**.



