
MAIN STREET (State Route 29) CORRIDOR STREETSCAPE IMPROVEMENT

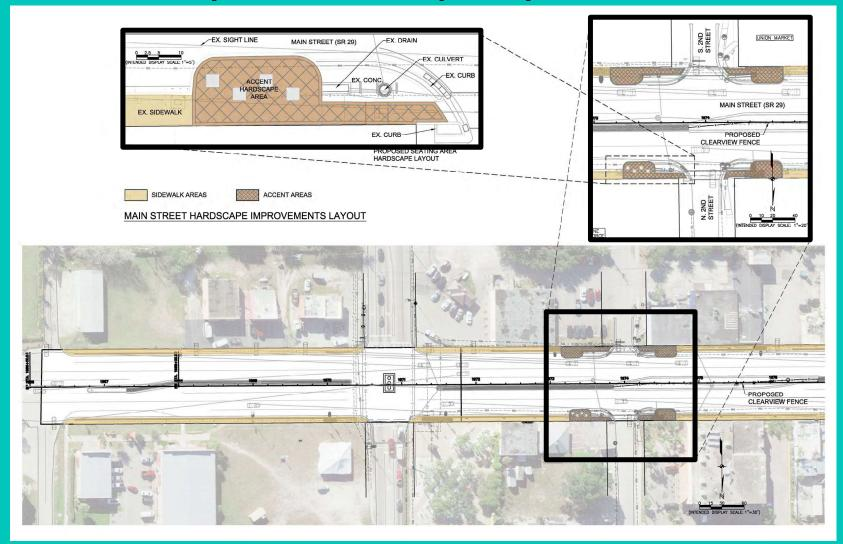
Preference Survey



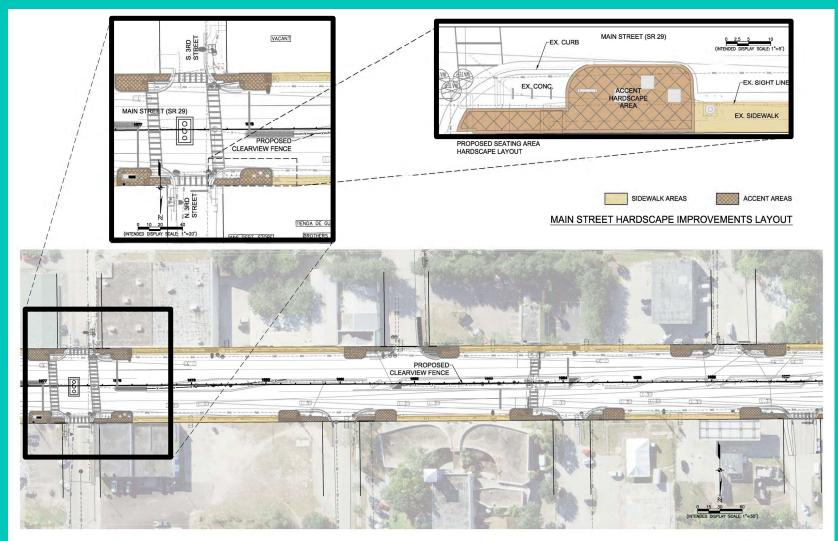




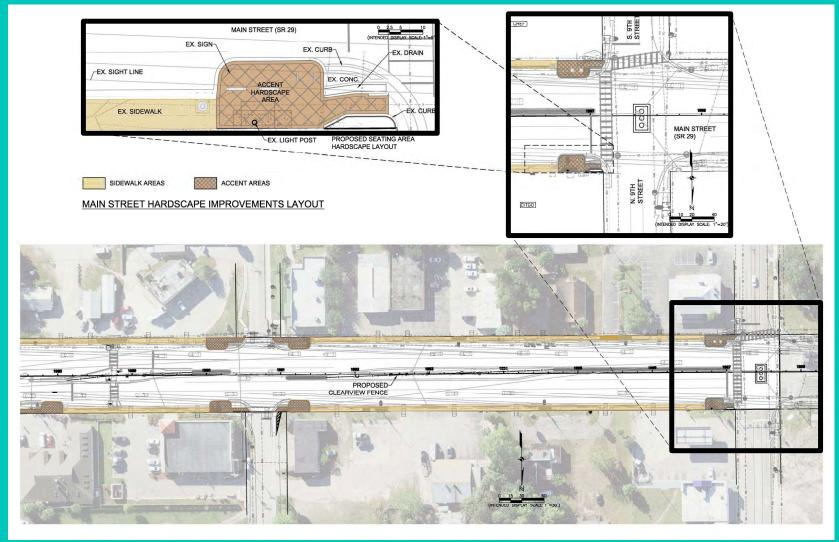
Proposed Hardscape Improvements



Proposed Hardscape Improvements



Proposed Hardscape Improvements



Concrete Sidewalk Accents Select ONLY 1 (Option A or B)



COST: ± \$4.5/\$6.5 SF TOTAL: ± \$274,625



COST: ± \$20 SF TOTAL: ± \$1,152,500









Option B Epoxy Finish

Concrete Sidewalk Surface Paint Selection Palette

Option A Surface Paint



Estimated Surface Paint Cost:

Sidewalk (28,600 SF x \$4.5 SF) = \$128,700

Sitting Area Accent (14,000 SF x \$6.5 SF) = \$91,000

Total Sidewalk & Accent Surface Painting (\$219,700 [25%]) = <u>\$274,625</u>


<u>Color:</u>

Option A - Preference 1 Select 3 color preferences for blended color or 1 for general sidewalks. (example: Smoke, Sahara, Carmel)


Option A - Preference 2 Select 2 color preferences for blended color or 1 for <u>sitting area accents</u>. (example: Peach, Coral)



Sitting Area Accent:



Concrete Sidewalk Epoxy Surfacing Selection Palette



Estimated Epoxy Surfacing Cost:

Sidewalk (28,600 SF x \$20 SF) = \$572,000

Sitting Area Accent (14,000 SF x \$25 SF) = \$350,000

Total Sidewalk & Accent Epoxy Surfacing (\$922,000 [25%]) = <u>\$1,152,500</u>

<u>Color:</u>

Option B - Preference 1 Select 3 color preferences for blended color or 1 for general sidewalks. (example: Smoke, Sahara, Carmel)

Option B - Preference 2

Select 2 color preferences for blended color or 1 for sitting area accents. (example: Peach, Coral) Brick Red Walnut Grove Brown Terra Cotta Dark Lagoon Salmon Bayou Teal Sonora Sea Peach Dcean Wave Forest Shade Biscayne Herhal Garden Carmel Калда Bristol Beige Fawn Beige Mexicana Champagne Smoke inch Silver Screen Eggshell Parisienne Bamboo Sahara

Sitting Area Accent:

Option B - Preference 3

Select 1 pattern preference (example: herringbone)

		BA	
Cobble Circle	Large Circle	Flagstone	Fish scale
Ashlar Slate	Basket weave	Diamond Tile	Old English Cobbleatone
Square Tile	Herringbone	Regal Tile	Mock Herringbone
Random Blue Stone	Jumbo Brick	Running Bond	Rustic Brick
Face Brick	Stacked Bond		

Hardscape Options Roadway Accents

Roadway Accents Select ONLY 1 (Option C or D)



COST: ± \$11.5 SF TOTAL: ± \$90,562





COST: ± \$20 SF TOTAL: ± \$126,000







Option D Concrete Pavers



Estimated Crosswalk Stamp/Colored Asphalt Cost:

(6,300 SF x \$11.5 SF) = \$72,450

Total Crosswalk Concrete (\$72,450 [25%]) = <u>\$90,562</u>



1st Street Crosswalk Concrete Pavers Selection Palette



(6,300 SF x \$20 SF) = \$126,000

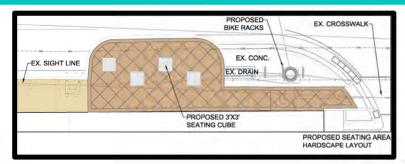
Total Crosswalk Concrete Pavers (\$126,000 [25%]) = \$325,000

Crosswalk Color: Option D – Preference 1 Select 1 color preference for field color. **Crosswalk Pattern:** (example: Coffee) **Option D – Preference 2 Option D – Preference 3** Select 1 pattern preference for field. Select 1 color preference for banding color. (example: label B) (example: Herringbone) STANDARD COLORS INSTALLATION PATTERNS AUTUMN BLEND GLACIER SAND DUNE SIERRA OFFERED COLORS RANDOM RUNNING BOND HERRINGBONE CAPPUCCINO COFFEE DRIFTWOOD GRANITE HERITAGE OLD CHICAGO LION'S BRIDGE SANTA FE

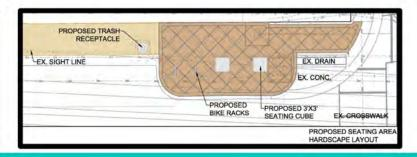
Proposed Site Furnishing Improvements

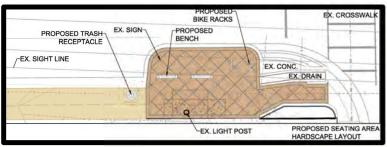


SPLAY SCALE: 1"=5"











Furnishing Options

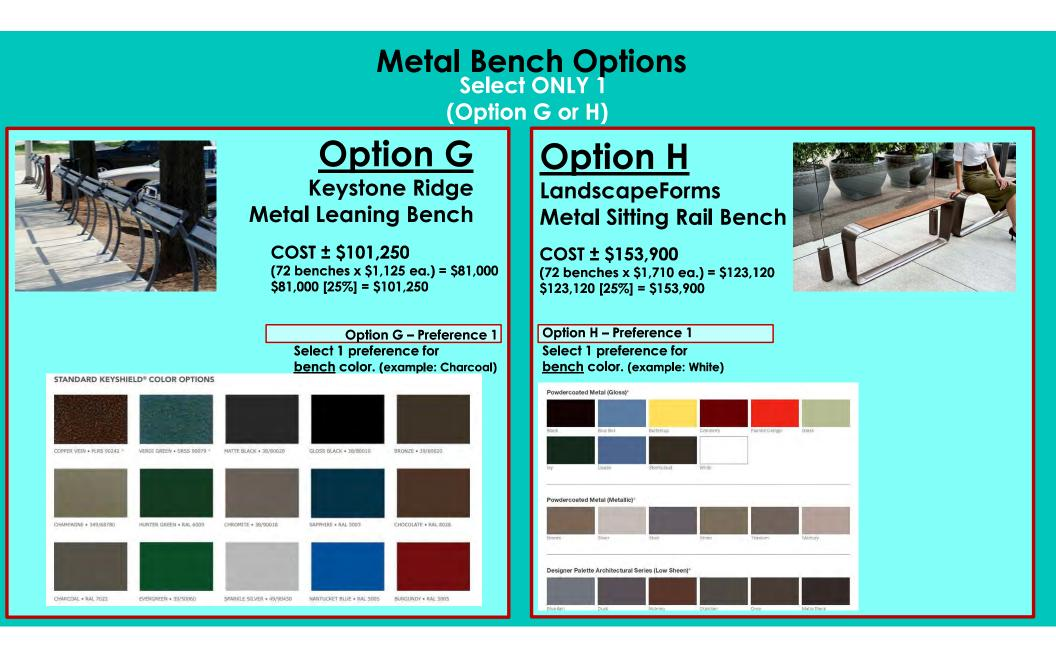


Concrete Options

Metal Options

Concrete Bench Options Select ONLY 1 (Option E or F)





Trash Receptacle Options Select Preferred Option

Recommendation is 10 Compacting & 14 Concrete Trash Receptacles

COST ± \$43,200 (24 Trash x \$1,140 ea.) = \$34,560 \$34,560 [25%] = \$43,200



Option I Wausau Tile **Concrete Trash** Receptacle (53 gal)

Option I – Preference 1

Select 1 finish preference for trash receptacle color. (example: Finish 21)

Option I – Preference 2

Select 1 color preference for <u>lid</u> color. (example: Lid color 14)



Option J Ecube Lab Compacting Trash Receptacle (64 gal)

COST ± \$101,250 (24 Trash x \$6,000 ea.) = \$144,000\$144,000 [25%] = \$180,000

Option J – Under 20 units color is black.

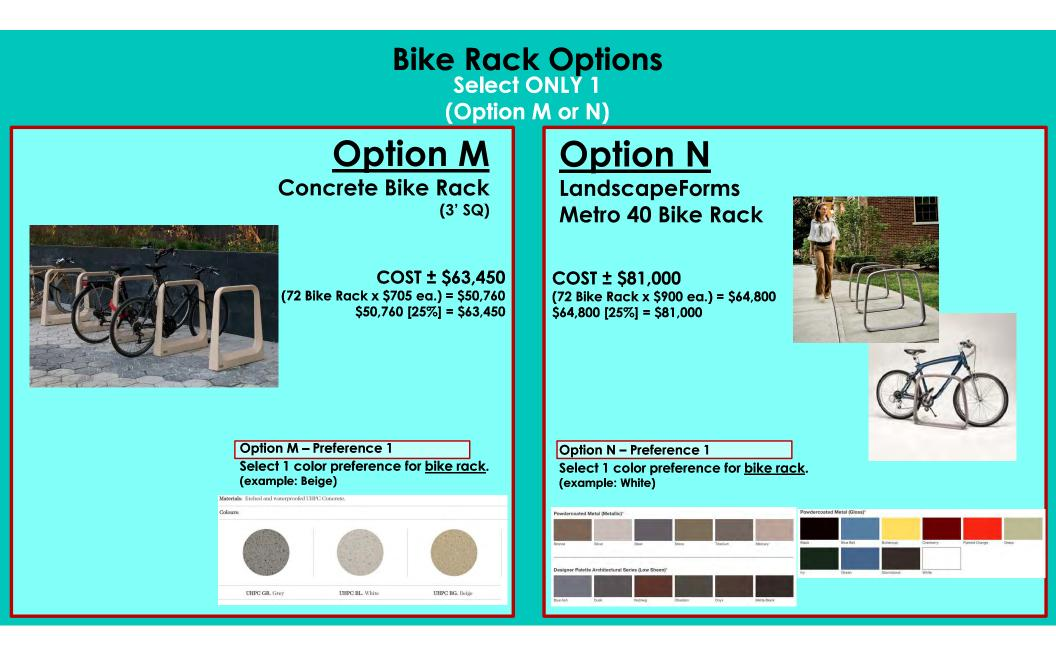
Option J – Preference 2

Manufacture does offer customized Trash receptacle wraps for additional fee if preferred. (example: 14)

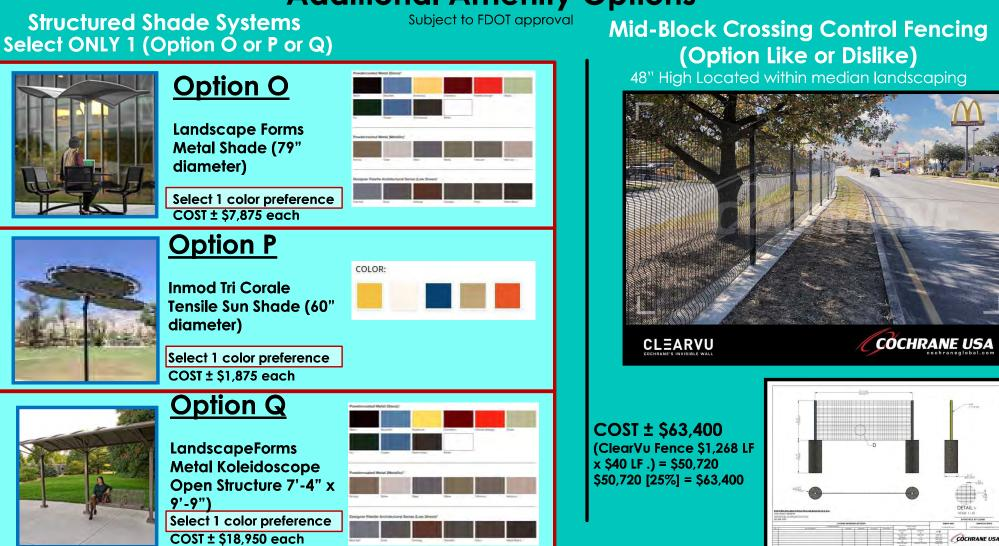


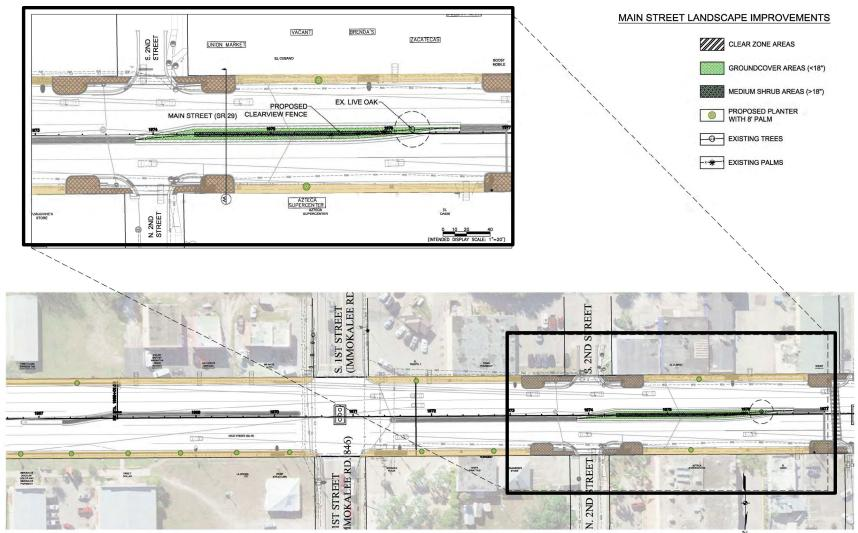


Planter Options Select ONLY 1 (Option K or L)									
Option K – Preference 1 Select 1 color preference for <u>concrete planter</u> . (example: Charcoal)	Option K Crowd Control Square Concrete Planter (3' SQ) COST ± \$23,600		Option L Tournesol Square Metal Planter (3' SQ) COST ± \$54,300	Sele <u>met</u> (exc	t <mark>al plaı</mark> ımple: 2	olor pr <u>nter</u> . 24)		1 ice for	
STANDARD ACID WASH 1 2 3 4 5 AD WINS ATELER AZE Sand AZE Sand AZE Sand 6 7 AD WINS ATELER AD WINS	(16 Planters x \$1,180 ea.) = \$18,880 \$18,880 [25%] = \$23,600		(16 Planters x \$2,715 ea.) = \$43,440 \$43,440 [25%] = \$54,300	Standa 1 6	ard Cold 2 7 12	ors 3 8 13	4 9 14	5	
STANDARD WEATHERSTONE Image: Standard weatherstone				16 21	17 22	18 23	19 24	20	
Image: Delta Winder Image: Delta Winder Image: Delta Winder Image: Delta Winder Image: Delta Winder Image: Delta Winder Image: Delta Winder Image: Delta Winder Image: Delta Winder Image: Delta Winder Image: Delta Winder Image: Delta Winder Image: Delta Winder Image: Delta Winder Image: Delta Winder Image: Delta Winder					theri		leei		

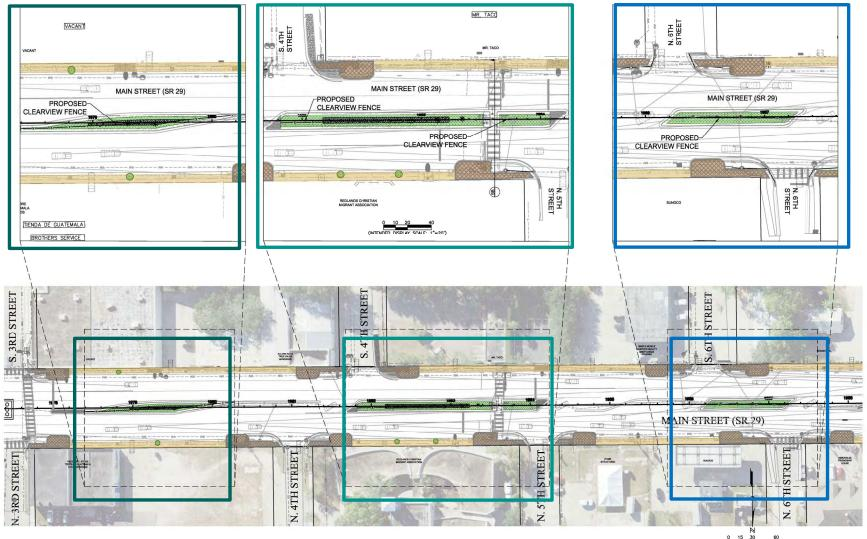


Additional Amenity Options

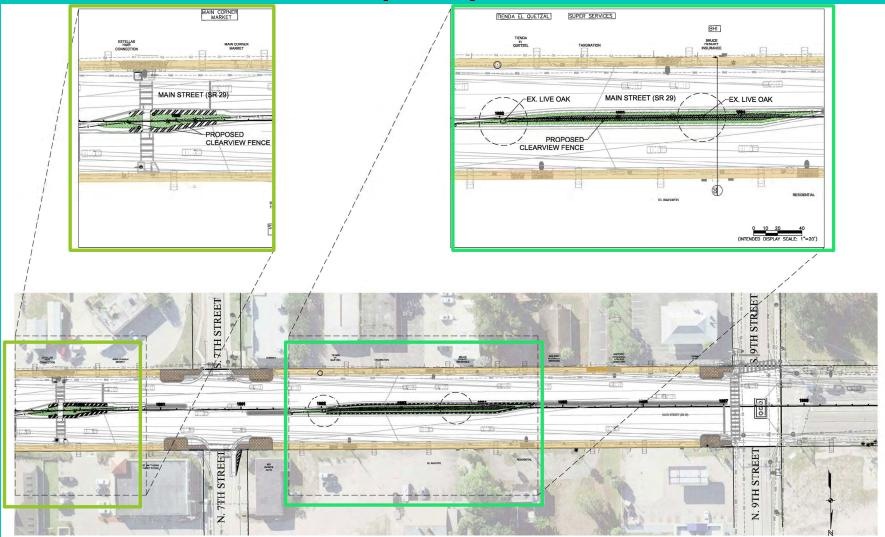




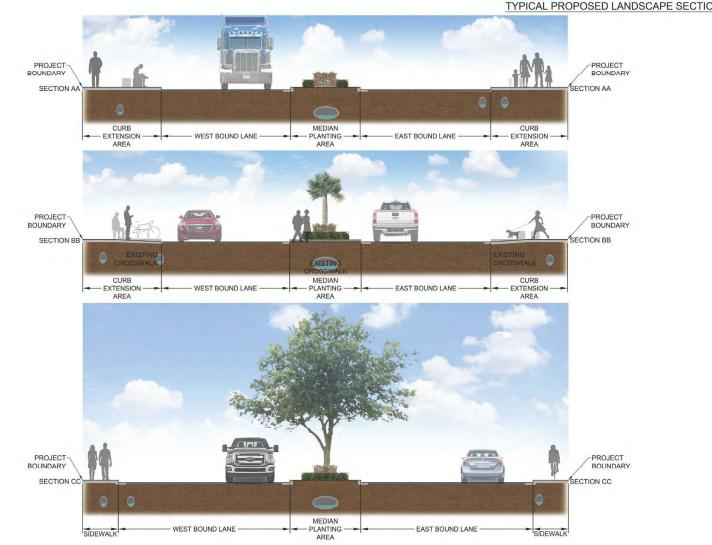
0 15 30



0 15 30 60 (INTENDED DISPLAY SCALE: 1"=30")



0 15 30 60 (INTENDED DISPLAY SCALE: 1"=30')




TYPICAL PROPOSED LANDSCAPE SECTIONS

Plant Palette Selection



Plant Palette Selection



COMMENTS:

Thank You for Your Participation!



