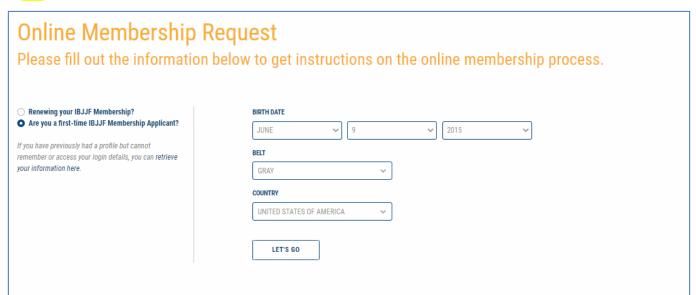


TO BECOME ELIGIBLE TO REGISTER FOR AN IBJJF EVENT YOU MUST HAVE AN ACTIVE MEMBERSHIP CARD (\$25YR)

1

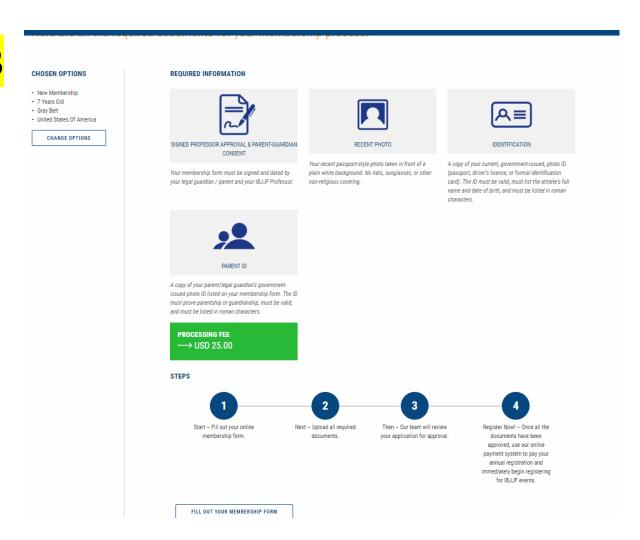
https://ibjjf.com/athletes/become-a-member







3



#### **STEPS**



Start – Fill out your online membership form. Next – Upload all required documents.

Then – Our team will review your application for approval. Register Now! – Once all the documents have been approved, use our online payment system to pay your annual registration and immediately begin registering for IBJJF events.





Step "1"



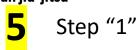
ENTER EMAIL AND PASSWORD FOR THE ONLINE ACCESS TO MEMBERSHIP ACCOUNT



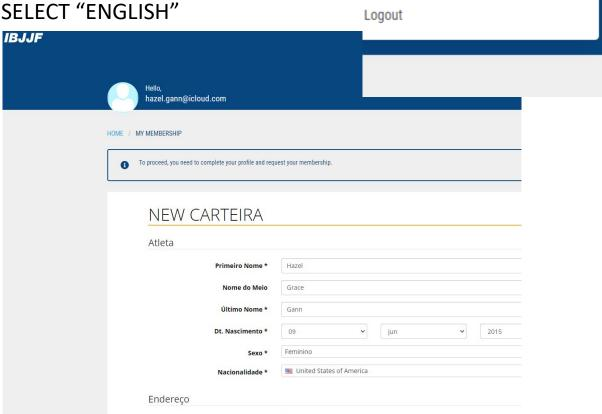
English

My Information

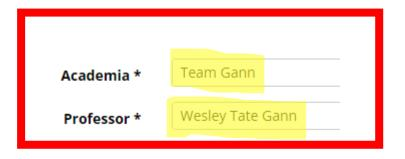
Português



- ENTER INFO... IF YOU DON'T SPEAK 1. BRAZILIAN PORTUGUESE, CHANGE THE LANGUAGE BY
  - RIGHT CLICKING THE ICON IN THE TOP RIGHT CORNER
  - SELECT "ENGLISH"



ACADEMY: TEAM GANN



\*\*NOW \*\* **MESSAGE COACH** THIS STEP IS **COMPLETE!** 

Other bookmark



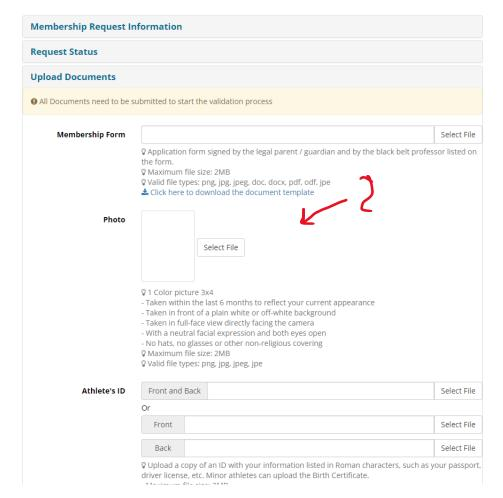


Step "2" !!!!

1. MESSAGE COACH AND ALL THE APPLICATION INFORMATION CAN APPROVED ONLINE.

-OR-

- CLICK TO DOWNLOAD THE FORM TEMPLATE
- 3. PRINT THE FORM
- 4. COACH WES & APPLICANT TO SIGN THE FORM
- 5. UPLOAD TO THE MEMBERSHIP FORM SECTION









Step "2" !!!!

- 1. GET A PASSPORT PHOTO OR EQUIVALENT THEY WILL REJECT YOUR PHOTO IF IT DOES NOT FOLLOW THE GUIDELINES (\*\*PRO-TIP: IT WASTES 3-7 DAYS TO TEST ME HERE!!! LOL)
- 2. UPLOAD THE PHOTO

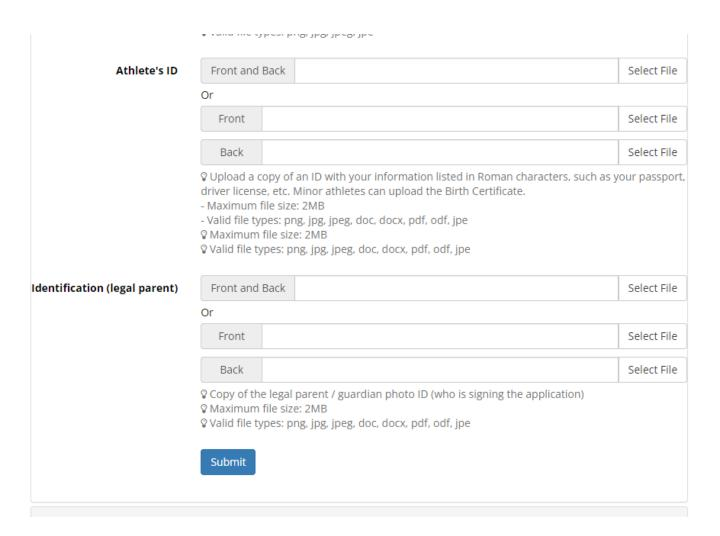
□ 1 Color picture 3x4

- Taken within the last 6 months to reflect your current appearance
- Taken in front of a plain white or off-white background
- Taken in full-face view directly facing the camera
- With a neutral facial expression and both eyes open
- No hats, no glasses or other non-religious covering
- Maximum file size: 2MB
- Valid file types: png, jpg, jpeg, jpe



# 8 Step "2" !!!!

- ADULTS: UPLOAD FRONT & BACK OF ID
- 2. KIDS:
  - BIRTH CERTIFICATE
  - PARENT ID







Step "2" !!!!

**SUBMIT** 

- Copy of the legal paren
- Maximum file size: 2ME

Submit



# **10** Step "3" !!!!

1. IBJJF WILL REVIEW (APPROVE) THE FORMS/ITEMS SUBMITTED – THIS CAN BE A FEW DAYS OR MINUTES

## **11** Step "4"!!!!

- 1. LOOK FOR IBJJF APPROVAL EMAIL WITHIN 1-4 DAYS. \*\*\* IF MORE THAN 4 BUSINESS DAYS TEXT COACH WES 817.709.4744\*\*\*
- 2. ONCE APPROVED PAY YOUR FEE!
- 3. YOU CAN IMMEDIATELY REGISTER FOR AN EVENT

   YOU WILL RECEIVE YOUR ID CARD IN THE MAIL

  WITHIN A FEW WEEKS... YOU MUST HAVE THE

  CARD WITH YOU TO COMPETE!!

# COMPLETE!!!!!!