Faith Expressions A Devotion-Writing Workshop





Access Slides:





Why do I want to write a Devotion?

- →>>> I have a gift with words.
- Solution State God's love in Christ.
- I enjoy writing from personal experience.
- ➡I've been asked to write one for...



Where to Start?


When staring at a blank sheet of paper, begin with prayer. "What truth do You want me to share?"



Who is your audience?




- Age
- Gender
- Maturity
- Area of interest
- Meeting a need



What is your purpose?

- Share truth
- Comfort, encourage . . .
- Share the Gospel
- Elicit a response
 - -opportunity for application
- Excite, exhort . . .




The Power of Christ

Point to Christ as the Source of power for change. He provides the ability to apply God's Word to life, by the Holy Spirit.


It's not about selfmotivation or trying harder, but seeking His strength, confident of His grace and His work in our lives.

Go to God's Word

- Seek direction
- Study
- Look at context
- Unpack . . .



• A life experience, story, illustration, or observation come to mind . . .



Life Experiences ~ Stories ~ Illustrations

- A day in your life
- Family or friends
- Everyday mishaps
- Memories
- Impactful words
- Holidays

- Unique experiences
- Mistakes/learning
- Struggles; suffering
- Milestone events
- Things observed

g ing

Devotion Starters:

Talking Starter

Create a line of dialogue that pulls the reader into the devotion's topic.



Open with a description of a setting, important to the devotion's theme.

Describe a person/ circumstance important to the devotion's topic.

<u>Character Starter</u>

Life Experiences ~ Stories ~ Illustrations

The language of devotional writing uses illustrations, as Jesus did in His parables. Not separately straining attention to themselves, but shedding light on the subject at hand.

-From "General Guidelines for All Devotional Writers"

CPH Writing for the Church Workshop

What makes a good devotion?



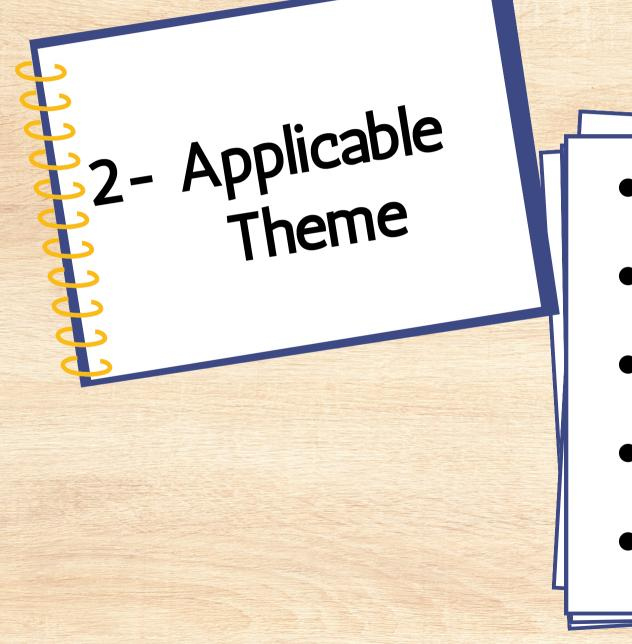
• Use real language




- Let the reader hear your voice
- Write what you know . . .



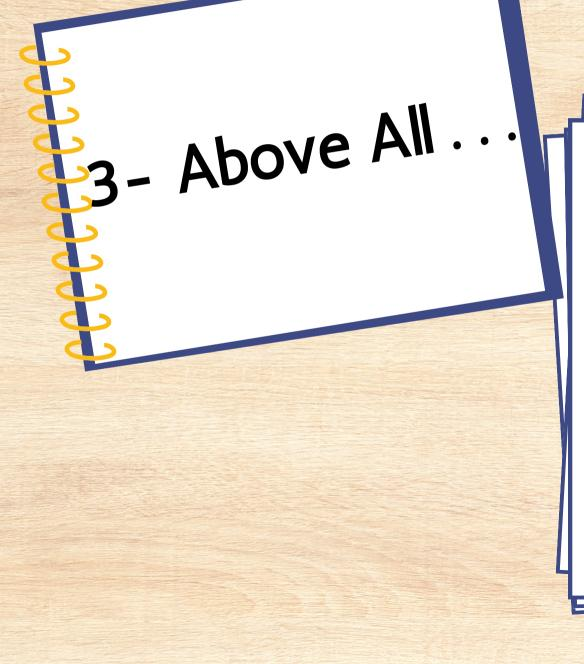
What makes a good devotion?



- Understands it
- Engages with it
- Relates to it
- Applies it to life
- Sees something in a new way

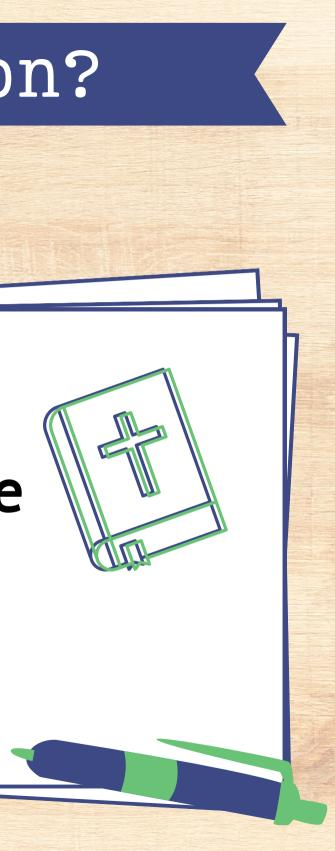


What makes a good devotion?



- Christ-centered
- Anchored in Scripture
- Relevant to Life

From Jane Fryar, editor/writers' school instructor



• Word Count

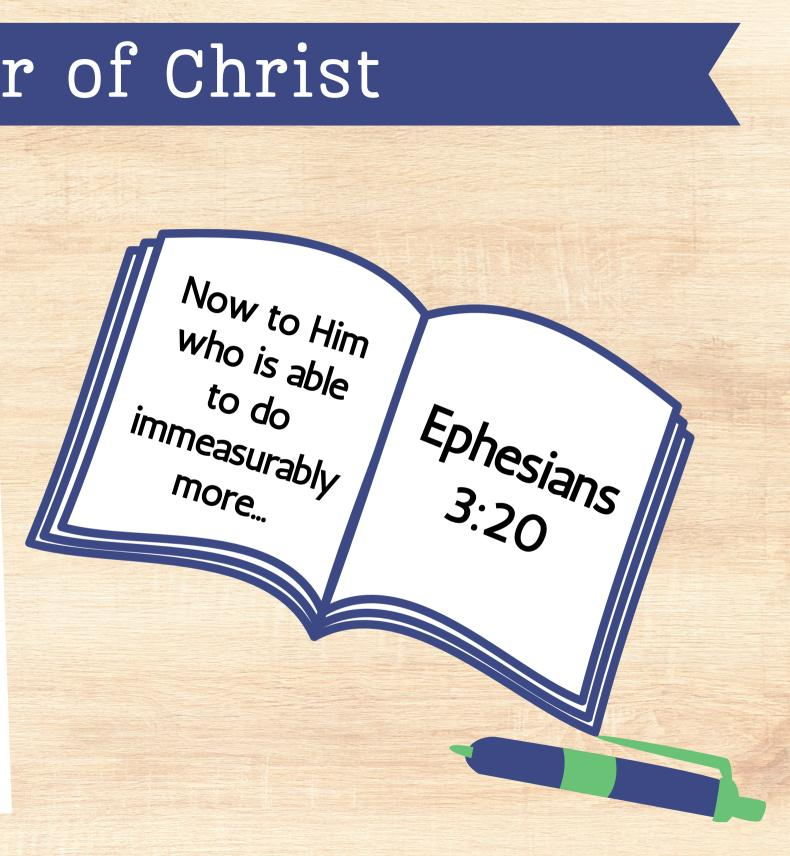
- Optional Question
 Opt. Journal Prompt
- Prayer
- Title

What about ...?

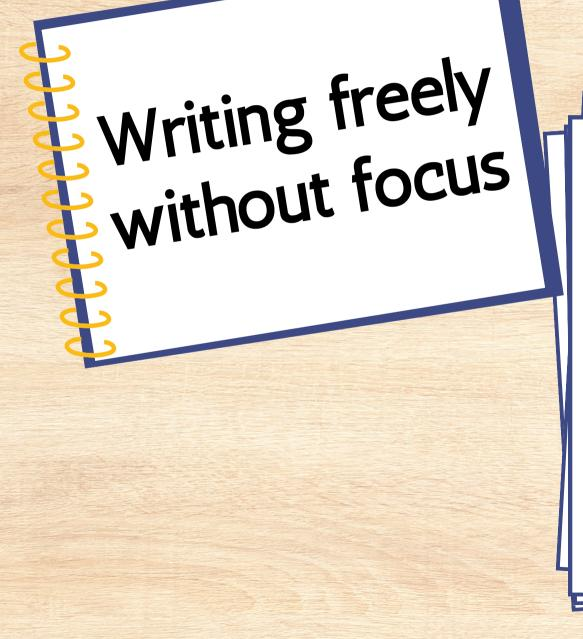


The Power of Christ

It's both heartening and humbling to share of yourself through your devotion; trust that God will take your simple words and use them to touch another life for Christ.



FREE WRITING



Free writing is an exercise that helps you set your writer's voice FREE



FREE WRITING

Writing freely WITH focus

- Write about what you know
- What are your sources of inspiration?
- "Fabulous Realities"



FREE WRITING

Keeping a Journal

- To record prayers
- To preserve memories, experiences . . .
- Because "writers write" Jane Fryar
 - *Try journal prompts Google: Journal writing prompts Christian journal writing prompts





1. Write as you would talk, using your voice.



Write as you would talk, using your voice. Avoid use of flowery "impressive" words.



Write as you would talk, using your voice.
 Avoid use of flowery "impressive" words.
 Focus on finding strong verbs.


 a fitting verb for the context
 b. active over passive verbs



1. Write as you would talk, using your voice. 2. Avoid use of flowery "impressive" words. 3. Focus on finding strong verbs. a. a fitting verb for the context b. active over passive verbs 4. Choose precise nouns.



STRONG VERBS Instead of "walk" –



Instead of "walk" –

shuffle, stride, float, saunter, stroll, amble, march, pace, hike, toddle...

Instead of "walk" –

shuffle, stride, float, saunter, stroll, amble, march, pace, hike, toddle...

<u>ACTIVE versus PASSIVE VERBS/VOICE</u> While we could be inspired by them, ...

Instead of "walk" –

shuffle, stride, float, saunter, stroll, amble, march, pace, hike, toddle. . .

<u>ACTIVE versus PASSIVE VERBS/VOICE</u>

While we could be inspired by them, . . . While they could inspire us, ...

Instead of "walk" –

shuffle, stride, float, saunter, stroll, amble, march, pace, hike, toddle. . .

<u>ACTIVE versus PASSIVE VERBS/VOICE</u>

While we could be inspired by them, . . . While they could inspire us, . . .

PRECISE NOUNS

More precise than "book" –

Instead of "walk" –

shuffle, stride, float, saunter, stroll, amble, march, pace, hike, toddle. . .

<u>ACTIVE versus PASSIVE VERBS/VOICE</u>

While we could be inspired by them, ... While they could inspire us, . . .

PRECISE NOUNS

More precise than "book" –

Novel, manuscript, paperback, volume, hardcover, fiction, biography

5. Avoid excessive adjectives and adverbs.



5. Avoid excessive adjectives and adverbs.

6. Write Tight.

- -The single most effective way to improve writing
- -Strong verbs and precise nouns help




<u>Compress to one word:</u>

A small amount of...

At the present time...

...went on to say...

...turned in his resignation





<u>Compress to one word:</u>

A small amount of...

At the present time...

...went on to say...

...turned in his resignation

<u>Remove redundancy:</u>

Shiny in appearance

Past memories

Cooperate together

During the course of the day

TIGHTENING

Before: In a <u>cautious</u> manner the car went <u>around</u> the corner. After: The car <u>negotiated</u> the corner.

Before: Does any of this sound familiar to you? After: Sound familiar?

Before: Develop a regularly-scheduled Family Night – a night set aside just for the family.

After: Develop a regularly-scheduled Family Night.

7. Logical progression from idea to idea.

- -Progression of story
- -Storytelling take the reader there
- -Flow into the "A-Ha" of God's truth, the heart of the devotion



7. Logical progression from idea to idea.Progression of story

-Storytelling - take the reader there . . .

-Flow into the "A-Ha" of God's truth, the heart of the devotion

8. Avoid "churchy" words or explain them.



9. Stay consistent with tense and person.

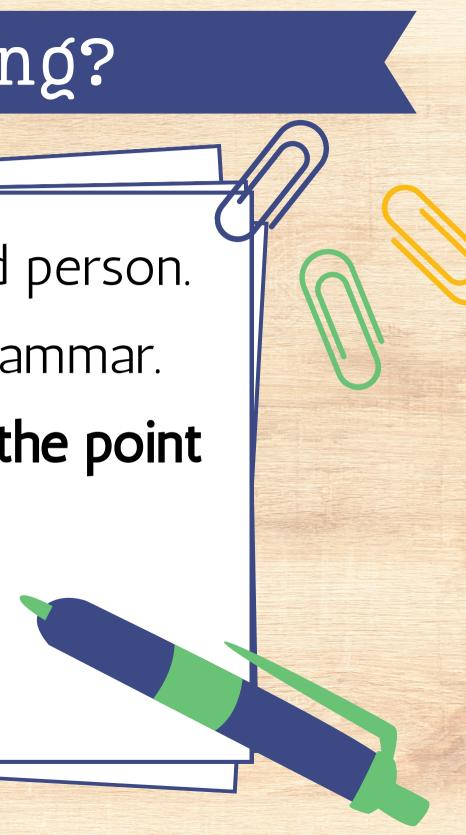


Stay consistent with tense and person. **10. Basics: spelling, punctuation, grammar.**



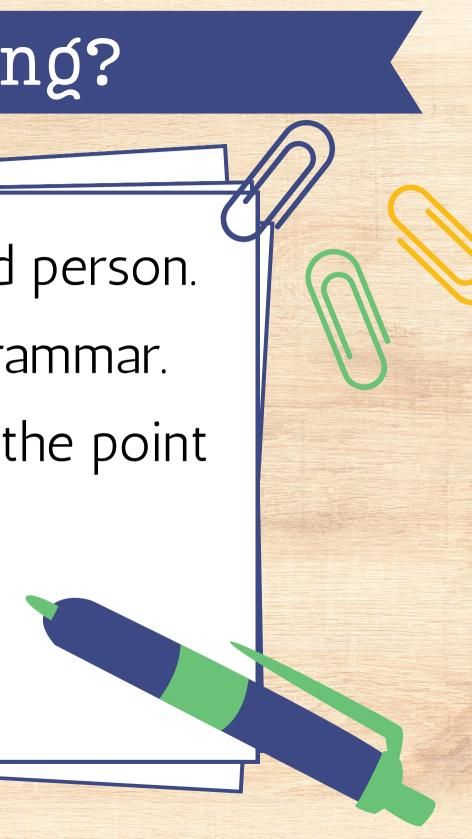
Stay consistent with tense and person.
 Basics: spelling, punctuation, grammar.

11. STOP when it's complete. Let the point make the point.



9. Stay consistent with tense and person.
10. Basics: spelling, punctuation, grammar.
11. STOP when it's complete. Let the point make the point.

12. Revisit. Review. Refine.



Writing Resources

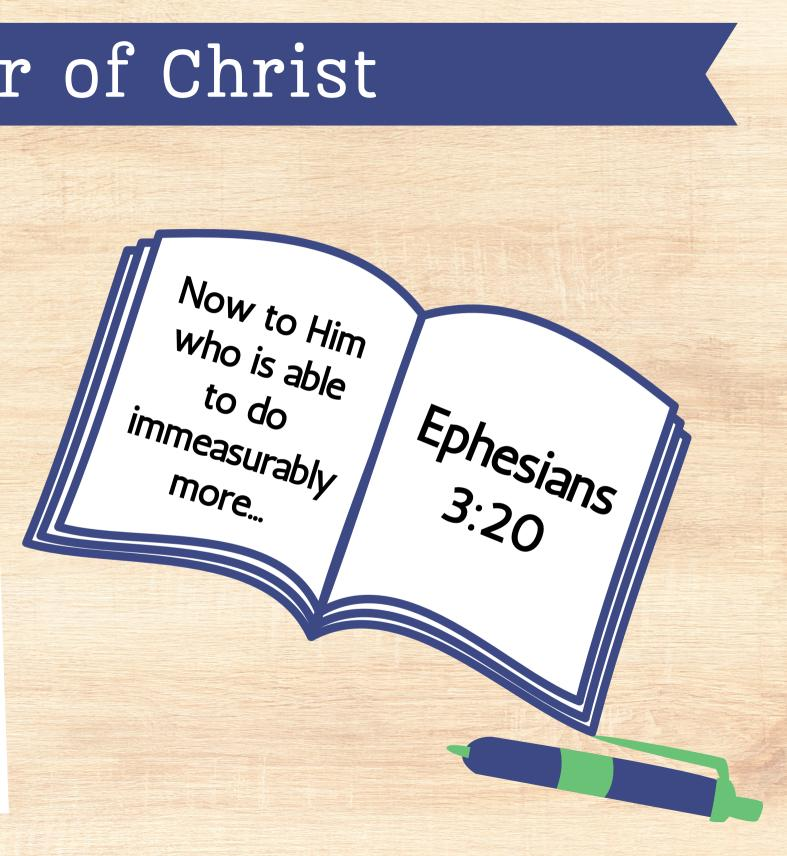
Telling Writing (4th ed.) by Ken Macrorie ISBN-13: 978-0867091533

Writing with Power: **Techniques for** Mastering the Writing Process (2nd ed.) by Peter Elbow ISBN: 978-0-19512018-9

Elements of Style (4th ed.) by Strunk & White ISBN-13: 978-0205309023

The Power of Christ

It's both heartening and humbling to share of yourself through your devotion; trust that God will take your simple words and use them to touch another life for Christ.



Contact Info:

deb@debburma.com www.debburma.com



Faith Expressions A Devotion-Writing Workshop



