

FAMILY SHOOTS



Index

- **01** | Meet the Photographer
- 02 | Professional Make up Services
- **03** | Planning of your shoot
- 04 | Standard Family Package
- 05 | Classic Family Package
- 06 | Luxury Family Package
- 07 | Extra Add ons
- 08 | Normal Photo Printing
- **09** | Calendar Printing
- **10** | Gift Printing
- 11 | Diary Printing
- 12 | Album Printing
- 13 | Canvas Printing
- 14 | Payment Plans
- 15 | Details & Preparation
- 16 | After your shoot
- 17 | Outfit guideline



"First of all a bit more about my experience...

After being a part time model for a few years, I decided to try the other side of the lens because I know exactly what us as women look at when we see a photo of ourselves. I've been a Professional Photographer and Make up artist for the past 10+ years, I have been trained to do Make up Professionally by the owner of Halouw Make Up Academy, Louise Volschenk, I've done a styling course with Werner Wessels and I have a passion to do hair - I basically love everything to do with beauty.

I have photographed hundreds of Women and I have worked with many influential women in the beauty industry including Rolene Strauss, Melinda Bam, Liesl Laurie, Demi-Leigh Nel-Peters to name a few. I am also the Beauty Photographer for Mrs South Africa.

Your Experience...

Right now, where you are is the youngest you will ever be. Time goes by so quickly, kids grow up fast and we get older that is why it is important to do family shoots as often as possible. There is something special about capturing every stage of life and have memories to look back on.


Let us help you to capture memories that you will treasure forever!

The family packages apply for newborn and couple shoots.

- Amorie Pearson

At the Amorie Arts Studio, we provide professional make up and basic hair styling services. This gives us time to bond before your photoshoot while you are enjoying your glass of sparkling wine. With lots of laughs and chats, you will feel comfortable and relaxed by the time we start with your actual photoshoot.

Make up will enhance your beauty that is already there and it will help you to feel extra sexy and fabulous for you photoshoot.





"ALL YOU NEED TO DO IS SHOW UP FOR THE SHOOT WITH YOUR OUTFITS, I WILL TAKE CARE OF THE REST"- AMORIE

My passion is to bring what you envisioned to life. Share your ideas with me, and we will work on something that suits you.

If you include it in your package, your make up & hair will be done professionally.

We will decide on the final outfits and order in which we will do your shoot. I have different settings in my studio that will create unique looks within your photoshoot, we can also decide on a location if you want to do a lifestyle vibe.

For newborn family shoots I prefer shooting at your home where the baby feels safe. Please remember that traveling is charged extra.

There is nothing to worry about... you are in good hands!



R3000

✓ 1 hour Session

✓ 20 Retouched Pro Images on 100% Secure Online gallery

✓ Posing Guidance

✓ Personalised Mobile App





PACKAGE

R4500

✓ 2 hour Session

✓ 35 Retouched Pro Images on 100% Secure Online gallery

✓ Posing Guidance

✓ Personalised Mobile App





R6000

✓ 4 hour Session

✓ 50 Retouched Pro Images on 100% Secure Online gallery

✓ Posing Guidance

✓ Personalised Mobile App





- Basic Hair Styling - **R250**

- Professional Make up

- * Make up for 1 person: **R750**
- * Make up for 2-3 people per person: **R550**
- * Make up for 4 or more people per person: **R450**
- * Make up for kids (blush, mascara & gloss) Free
- Extra retouched Images cost **R150** each
- Photographer per hour extra R1500

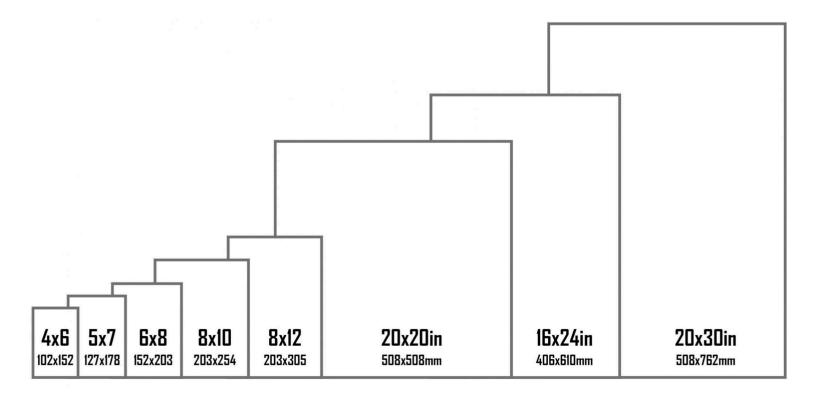
Traveling to any location from Centurion is R5,50 per km



Normal photos are always nice to have to fill up new photo frames or to give to family.

Normal Photo prints pricing:

4x6" Photo Print (101x152mm) R5 each 5x7" Photo Print (127x178mm) R10 each 6x8" Photo Print (152x203mm) R12 each 6x9" Photo Print (152x228mm) R15 each 8x10" Photo Print (203x254mm) R22 each R25 each 8x12" Photo Print (203x305mm) 12x12" Photo Print (305x305mm) R45 each 12x18" Photo Print (305x458mm) R60 each



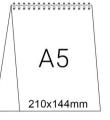
alendar PRINTING

SMALL A6 DESKTOP CALENDAR - R150 EACH



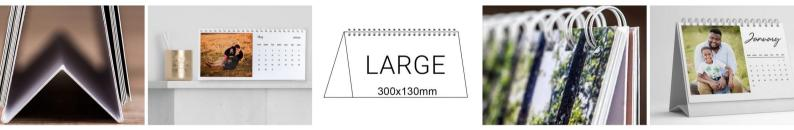
A5 DESKTOP CALENDAR - R200 EACH



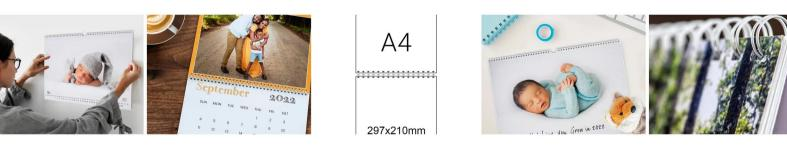




LARGE DESKTOP CALENDAR - R250 EACH



A4 WALL CALENDAR - R300 EACH



A3 WALL CALENDAR - R350 EACH





AЗ

320x455mm







COASTERS (HARDBOARD) - R85 EACH



MUG - R100 EACH



PLACE MATS 262 X 220MM - R200 EACH




GLASS CUTTING BOARD 285MM X 200MM - R350 EACH






HARDCOVER A5 DIARY - R250 EACH





A5 Portrait

HARDCOVER A4 DIARY - R350 EACH



A4 Portrait





SOFTCOVER MAGAZINE STYLE A4 PORTRAIT OR A5 LANDSCAPE BOOK 24 PAGES - R200 EACH









A5 Landscape

A5 HARDCOVER ALBUM 24 PAGES + GIFT BOX - R650



A4 HARDCOVER ALBUM 24 PAGES + GIFT BOX - R950



A4 Portrait

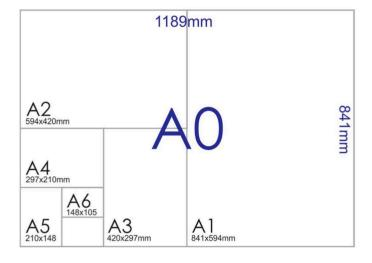


A5 Landscape



Print your photos on canvas and display in your home as beautiful wall-art. Canvas can be ordered without block mount for custom framing.

- A5 Blocked canvas R150
- A4 Blocked canvas R170
- A3 Blocked canvas R250
- A2 Blocked canvas R350
- A1 Blocked canvas R600
- A0 Blocked canvas R850













			2 MONTHS	3 MONTHS	4 MONTHS	5 MONTHS	6 MONTHS
PACKAGE		TOTAL	50% DEPOSIT + FULL PAYMENT 2 DAYS BEFORE THE SHOOT DATE	3 PAYMENTS - NO ADMIN FEES	4 PAYMENTS + R50 ADMIN FEES PER MONTH	5 PAYMENTS + R50 ADMIN FEES PER MONTH	6 PAYMENTS + R50 ADMIN FEES PER MONTH
1	STANDARD	R2700	2 payments of R1350	3 payments of R900pm	4 payments of R725pm	5 payments of R590pm	6 payments of R500pm
2	CLASSIC	R4050	2 payments of R2025	3 payments of R1350pm	4 payments of R1062.50 pm	5 payments of R860pm	6 payments of R725pm
3	LUXURY	R5400	2 payments of R2700	3 payments of R1800pm	4 payments of R1400pm	5 payments of R1130pm	6 payments of R950pm

TERMS AND CONDITIONS

1 WHEN YOU ARE BOOKING YOUR SESSION, YOUR FIRST PAYMENT WILL SERVE AS A DEPOSIT TO SECURE YOUR SHOOT.

2 YOUR DEPOSIT IS NON-REFUNDABLE WHEN YOU CANCEL YOUR SHOOT.

3 IF YOU REQUIRE A REFUND, THE ADMIN FEES AND YOUR FIRST PAYMENT WILL NOT BE PAID BACK.

4 THE PHOTOSHOOT MUST BE PAID IN FULL 2 DAYS BEFORE YOUR SHOOT.

5 IF 50% OF YOUR SHOOT IS PAID BY THE TIME OF THE SHOOT, THE SHOOT WILL PROCEED BUT THE PHOTOS AND ALBUM WILL ONLY BE RELEASED WHEN FULL PAYMENT IS MADE.

6 YOUR DATE AND TIME FOR YOUR SHOOT IS NOT 100% GUARANTEED UNTIL THE DEPOSIT IS RECEIVED.

7 IF YOU NEED TO MOVE YOUR SHOOT DATE, I WILL REQUIRE A NOTICE OF 7 DAYS PRIOR TO THE SHOOT DATE.

8 IF YOU MOVE YOUR SHOOT YOU MUST KNOW THAT I CAN ONLY HELP YOU AT THE NEXT AVAILABLE DATE THAT MY SCHEDULE ALLOWS.

9 IF YOU CANCEL YOUR SHOOT LESS THAN 7 DAYS PRIOR TO THE SHOOT YOU WILL FORFEIT ALL YOUR PAYMENTS.

10 BY THE TERMS AND CONDITIONS LISTED IN THE DREAM SHOOT PLANNER AMORIE ARTS WILL ACCEPT THAT YOU UNDERSTAND THE FULL TERMS AND CONDITIONS LISTED HERE WHEN BOOKING AND PAYING FOR YOUR FIRST AMOUNT AS AGREED UPON.

morie arts



THE SHOOT TIMELINE

- Arrival time is exactly the time slot booked please don't be too early.
- If you are late it will cut into your shooting time.
- The total time of the shoot is included in the breakdown of the packages, this includes the time for the Professional Make up and / or Basic Hair Styling.

PRESHOOT PREPARATION

To create the best experience for you, it is important that you do a little preparation beforehand. Here are a few tips:

- * If you added Professional Make up to your package, please arrive with no make up on, make sure your skin is clean and moisturized.
- * If you are taking the package with basic hair styling, please make sure your hair is clean and washed the night before.
- * Have your eyebrows shaped a few days before the shoot.
- * If you wax please do this a couple of days before the shoot.
- * If you shave, you can do this the morning of your photo shoot.
- * Make sure your skin is moisturized
- * Rest well the night before your photo shoot.

Relax and know that you are in good hands and I will guide you every step of the way.



PHOTO SHARING

We have a 100% secure & password protected sharing platform. Within 2 days of your shoot, we share your watermarked original photos via a link on email. We will give you instructions in the email we share with your link and password on how to choose your favourites. ****NB!!! Note that your photos will be available for download for 3 months after editing, you will be notified 7 days before your gallery expires. If you fail to download your photos and it needs to be uploaded again, there will be an additional charge of R500*****

THE ORIGINAL PHOTOS AND EDITS

I believe that the original photos are a part of your experience and I will make everything available for download. Extra photo edits can be ordered and the pricing are as follows:

1 - 15 extra edits - *R150 each* 16-49 extra edits - *R100 each* 50 extra edits and up - *R85 each*

WHEN WILL I RECEIVE MY FINAL PRODUCT?

The photos taken on the day of your photoshoot will be processed and uploaded to the 100% secure online folder. within 48 hours of your shoot. You will receive detailed instructions on how to choose your favourites. When you have chosen your favourite photos for editing, you will receive your final product in 3-4 weeks or less depending on the season (some seasons the studio are busier). If you need the album or edits for a specific date, let us know and we will plan accordingly. We will try our best to deliver in time.

THE FINAL PRODUCT

When we are done with your photo edits, we will upload them to your gallery. There will be a high quality and a smaller size file available for download in Color and Black & White. We will create a personal mobile application with all your edits, that you can download to as many smart phones as you like.

The courier costs of the album is not included in the price, you can pick it up from our studio or we can courier it at an additional cost.

We suggest you check our pinterest board and save the ideas that you love. From there I will guide you. Rather bring more outfits to your shoot, and then we sort it at the shoot.

Here are a few ideas:

***Colors** – Black or White are always classic and make beautiful images. Pastels is always a winner. Floral paterns always work. For men, plain colors are always the best.

***Flowy Dresses:** Always look amazing on photos, it is optional. There are a few places you can rent a dress for the shoot.

***Shoes:** Any shoes can work, remember ladies nude color heels always make your legs look longer.

For family shoots it is always nice if you all try to work on the same color scheme for every look.

I have some great ideas and inspiration on my Pinterest Page...its worth a look! My pinterest page is: **Amorie Arts Photography**