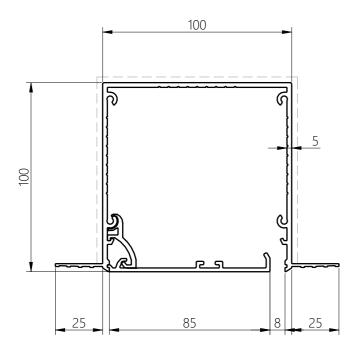
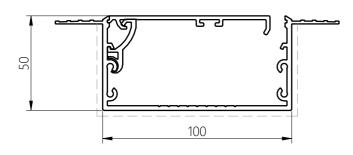
## Blindspace® S100x100SS

Future-proof with slot

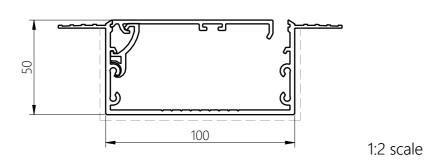
HEAD BOX S100x100SS



SIDE BOX S100x50SS (OPTIONAL)



HEM BAR BOX S100x50SS (OPTIONAL)



PRODUCT REFERENCE

S**100x100**SS

SERIES SIZE CORNERS

FRAME DESIGN OPTIONS



Head Box



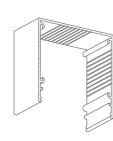


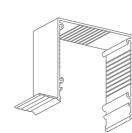
Head Box + Side Boxes

Head Box

- + Side Boxes
- + Hem Bar Box

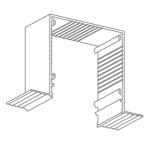
**BOX VARIATIONS** 





S100x100NN No Flanges

S100x100NS Skim Coat Flange on one side (reversible)





S100x100SS Skim Coat Flange on both sides

**COVER HINGE** to hold cover plate, installed on either side

Product	Blindspace S100x100SS, S100x50SS
Description	Recessed box with optional flanges and hinged cover to conceal blinds flush with wall or ceiling finished surface.
Blind sizes	Please see size chart and supplier details for blind sizes such as max. width, height and area.
Finishes	Provided in RAL 9016 (white) Optional powder coating to other RAL colours available.
Material	Powder Coated Aluminium, EN 6063 T6
Optional accessories	End cap Splice pin (to align boxes) Splice plate (to align covers) Chain guide (for manual blinds) Covers in various widths
Box length	6000mm Cut to size for shorter lengths. Spliced together for longer lengths.
Installation	Boxes to be fixed with countersunk screws every 200mm through back (and both flanges when available) into appropriate backing. Scrim tape to be used on flanges. Finished plaster level to be flush with cover. Allow 3mm recess space for ease of installation, shown in dash line around boxes
Print date	2022/06/03
Page size	ISO A3 420x297
Print file	blindspace s100x100ss future-proof with slot.dwg

**BL'ND**SPACE®