
Hearts & Hands Block of the Month – March 2023 Whirlwind



Fabric Requirements: Red, bright yellow and white on white

Cutting Instructions:

From red, cut one square $6 \frac{1}{4}$ " x $6 \frac{1}{4}$ "; cut twice on the diagonal From bright yellow, cut one square $6 \frac{1}{4}$ " x $6 \frac{1}{4}$ "; cut twice on the diagonal From white on white, cut two squares $5 \frac{7}{8}$ " x $5 \frac{7}{8}$ "; cut once on the diagonal

Sewing Instructions:

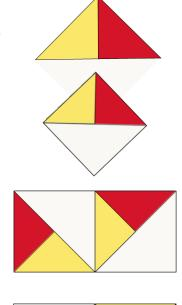
Sew a yellow triangle to a red triangle along one side, press to the red. Make 4 units.

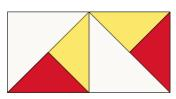
Sew a white triangle to the red and yellow units, Press to the white. Make 4 squares. They should measure 5 ½" square.

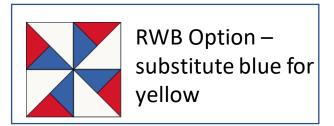
Sew the squares together; make 2 units (10 ½" x 5 ½")

Press row 1 to the left and row 2 to the right

Sew the rows together and spin the center seam. (Check the Quiltville Tips and Techniques page "Spin the Four Patch seams").







This is a 10" finished block; 10 ½" unfinished