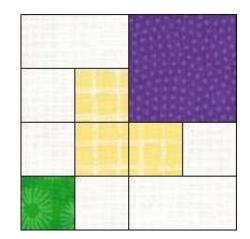
## Hearts and Hands Block of the Month - February 2023 Scrappy Irish Chain



Fabric Requirements: White on white, 3 colors of your choice

## **Cutting Instructions:**

From white – cut two rectangles 5 ½" x 3" and four squares 3" x 3"

From Color 1 – cut one square 5 ½" x 5 ½" (shown in purple)

From Color 2 – cut three squares 3" x 3"(shown in yellow)

From Color 3 – cut one square 3" x 3"(shown in green)

## **Sewing Instructions:**

Sew a white square to a Color 2 square; make 3; press 2 to the colored square and 1 to the white square



Placing the white rectangle above the unit made in Step 1, sew the rectangle to the unit that was pressed to the colored square; make 2 and press to the rectangle.



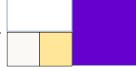
Sew a white square to a Color 3 square; press to the white square; make 1.



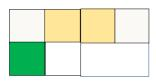
Sew the white/Color 3 rectangle to the remaining white/Color 2 rectangle, making a four patch. Press to the Color 2 unit.




Sew the Color 2 unit to the Color 1 square; press away from the large square.



Sew the remaining Color 2 unit to the Four Patch; press away from the Four Patch.



Assemble the block; press toward the top





RWB Option – Any combination of red and two shades of blue with a white background

This is a 10" block; 10 1/2" unfinished