
# STARFISH, JELLYFISH, SEA ANEMONE, CORALL, SEAWEED AND BUBBLES.




#### STARFISH.

CH 3, join n a ring with a SI St

CH 1, SC 10 in the ring, SI St

Tentacle: [CH CH 6, SI St in the  $2^{nd}$  from the hook stitch, SI St, SC, DC, DC , SI st in the  $2^{nd}$  stitch of the circle (skip one stitch)]

Make 5 tentacles.



### JELLYFISH.

**Body**: Make a half – circle:

- 1. CH 3, join in a ring with a SI St
- 2. CH 1, SC 3 in the ring
- 3. Turn, CH 1, [SC INC] 3 times, SC
- 4. Turn, CH 1, [SC, SC INC] 3 times, SC
- 5. Turn, CH 1, [SC 2, SC INC] 3 times, SC
- 6. Turn, CH 1, [SC 3, SC INC] 3 times, SC

Attach the yarn for the tentacles.








## **Tentacles:**

CH 1, SC all along the edge.

Turn, SI St 2 or 3.

Tentacle: [CH 12, SI St in the 2<sup>nd</sup> from the hook stitch, SI St till the end of the tentacle].

SI St till the next tentacle and repeat [ ] for 5-6 tentacles.



#### Circles.

CH 6 or 7, join in a ring with a SI St. Fast off leaving some yarn to sew the ring on. Make 2 rings and sew them to the Jellyfish.



Jellyfish is ready!

#### **CORALL.**

## Here is the example:

CH 10, SI St in the 2<sup>nd</sup> from the hook stitch, SI St,

CH 4, SI St in the 2<sup>nd</sup> from the hook stitch, SI St 5,

CH 5, SI St in the 2<sup>nd</sup> from the hook stitch, SI St 2,

CH 3, SI St in the 2<sup>nd</sup> from the hook stitch, SI St,

CH 5, SI St in the 2<sup>nd</sup> from the hook stitch, SI St 5,

CH 5, SI St in the 2<sup>nd</sup> from the hook stitch, SI St,

CH 4, SI St in the  $2^{nd}$  from the hook stitch, SI St 6


Ano so on 😊 You 've got the idea 😊



#### **SEA ANEMONE**.

#### **Body:**

CH 10, SC in the 3<sup>rd</sup> from the hook stitch, SC, HDC 2, DC 4, CH 2, SI St in the beginning. Fast off.



## **Tentacles:**

Attach different color yarn to the top.

Tentacle: [ CH 6, SI St in the 2<sup>nd</sup> from the hook stitch, SI St till the end, SI St in the top of the body].

Repeat [ ] for 5-6 tentacles, Fast off.




## SEAWEED.

CH 4, join in a ring with a SI St

Grass blade: [CH 6, SI St in the 2<sup>nd</sup> from the hook stitch, SI St 4, SI St in the ring]

Repeat [] for 5-6 blades, fast ff.



## **BUBBLES.**

Make CH 7, join in a ring with a SI St, Fast off.

For different sizes bubbles make CH 7, CH 9, CH 11 or more 😌

