Online Bidding Instructions and Tips

The following tips will help you this year with the online bidding process. We are exited to offer online bidding to our customers once again. We try our very best to make sure that each horse is represented accurately. Follow the instructions in the following photos to regiser to bid!

- 1. **RULE NUMBER ONE!!!** The time to ask questions about online bidding and the process of purchasing is **BEFORE THE SALE!**
- 2. **REGISTER EARLY!** Please take the time to go through Horse Auctions USA's App or Website to get registered and to familiarize yourself with the process of bidding. There is a help section and a phone number to call if you need help.
- 3. KNOW WHAT YOU ARE DOING! Do your homework. Research each horse that you are interested in. If you have specific questions, reach out to East Tennessee 4B through Facebook Messenger and ask. DO ALL THIS BEFORE THE DAY OF THE SALE! As much as we would like to answer questions the day of the sale, we are normally too busy to do so.
- 4. **THINK BEFORE YOU CLICK!** You are the only one responsible for your fingers, so click wisely. We understand that bidding can get exciting, but when you click the bid now button, be ready to back it up. If you are the winning bidder, that animal belongs to you! No excuses accepted (trust me, we've heard them all).
- 5. HAPPY BIDDING AND ENJOY THE SHOW! We wish you the best of luck. We hope you get the perfect horse for you!

There are **TWO WAYS** to bid online.

1.Sign up by phone using the APP.

2.Sign up using your internet browser.

To sign up using the APP. First search for the APP using the APP Store on your phone.

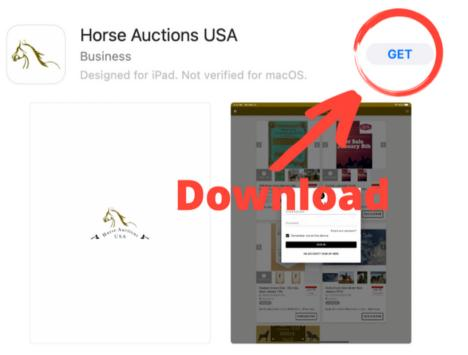
If you have an Android



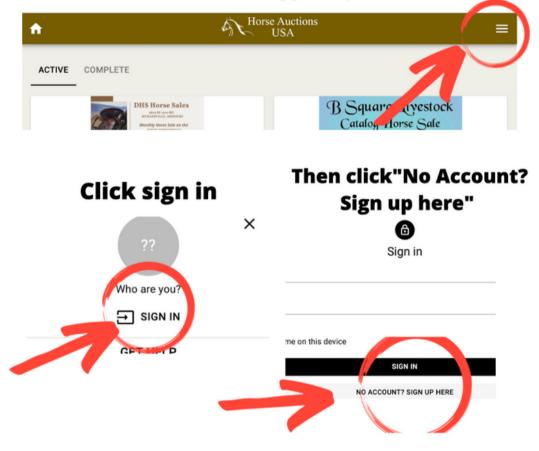
If you have an iPhone



Search for the following: "Horse Auctions USA " and download the App.



Once you have downloaded and opened the App, click on the three lines in the upper right hand corner.

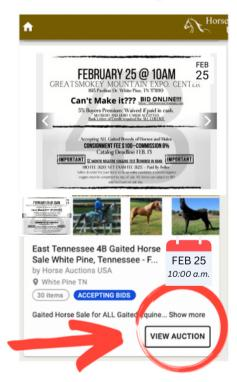


Follow the steps to sign up! ×

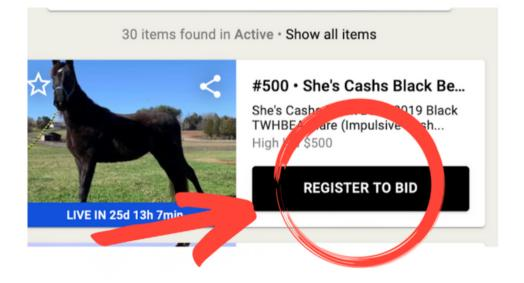
Sign up	
First name	
irst	
ast name	
ixample	
mail Address	
xampleemail@gmail.com	
assword	

Don't forget to agree to " Terms of Use"

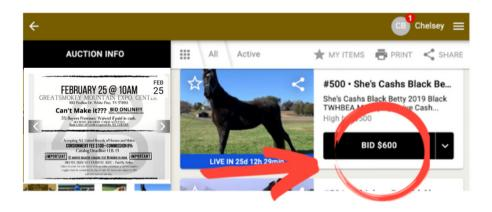
Once you have signed up: Go find the East Tennessee 4B Auction. Click on it to open it up.



Once in the Auction, you will see a button that says"Register to Bid" Click on that and follow the steps to register.



After Registering, you can now just CLICK TO BID!!!




For those wanting to bid using a computer and web browser use the following link : horseauctionsusa.com

Once on the page, scroll down until you locate the East Tennessee 4B Horse Sale



Click on the Auction Title to enter the Auction

After entering the auction, you will see "Register to Bid" to the left of your screen. Click that and use the steps in the first part of the presentation to sign up and register to bid.



lf you have any questions, please, just ask!

GET HELP

info@horseauctionsusa.com

(336) 904-8903

) https://www.horseauctions/__a.com

Happy Bidding and GOOD LUCK!