Preparation Guide - Groin Thermography Bring This Form With You - Do Not Email

Infrared Thermography Measures Your Body's Radiant Heat Emission Patterns.
Your Body Must Be as Neutral As Possible To Ensure Valid Results.

<u>NOTIFY US</u> if you have had any chemotherapy, laser treatments (tattoos), radiation, surgery or any other specialized procedures or therapies in the past three months, to reschedule your appointment.

5 days before Allow 1-2 weeks to heal sunburned areas.

AVOID natural or artificial tanning of any areas to be imaged. Allow 1-2 weeks to heal sunburned areas.

If You Get A Significant Fever (Over 101 °F) Please Call Us To Reschedule

24 hours before	DO NOT shave areas to be imaged within 24 hours. DO NOT use a sauna, jacuzzi, infrared therapy or steam room. DO NOT use hot/cold packs on the areas to be imaged. NO bleaching, henna tattoos, massage or waxing of any areas to be imaged. NO acupuncture, chiropractic, or physical therapy. NO compression or physical manipulation of any areas to be examined. NO ultrasound or tens therapy (electrical stimulation). NO CT, MRI, PET scans, Ultrasound or X-rays.	
--------------------	--	--


On The Day Of Your Appointment...


NO colognes/perfumes, lotions, powders or skin cream. WEAR loose-fitting garments on the day of your exam, no hats or head bands. REMOVE jewelry and or piercings specific to the areas being imaged. DO NOT BRING babies or children, as it will affect the outcome of your exam.					
6 hours before	NO energy drinks or protein bars. AVOID aspirin, balms, or mild pain medications. NOTIFY the staff if you have taken medications.				
2-3 hours before	AVOID exercise, hot bath/showers or swimming in the sun or heated pool. NO beverages or food (room temperature water only). NO candies, chewing gum, mints, smoking, vaping, or chewing tobacco.				

WE LOOK FORWARD TO PROVIDING YOUR THERMOGRAPHY SERVICER

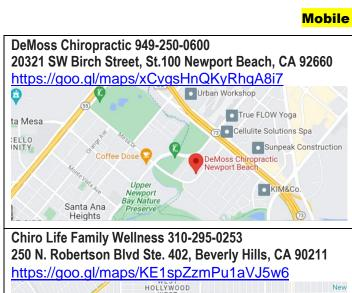
Please Plan on arriving early or contact us as soon as you can in case of an emergency. Allow enough time for traffic delays and to complete your paperwork at the office. Call at least 24 hours in advance for any schedule changes to avoid a missed appointment fee of \$81.


Thermography Wellness Centers

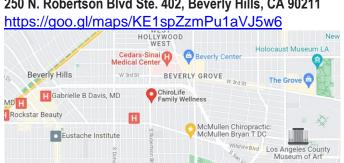





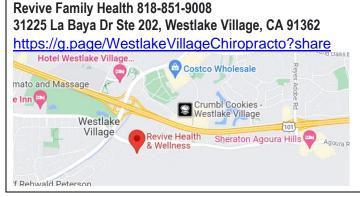
Mobile Locations














Patient Name:					Appointment Da	ite:		
Nickname:					Home Phone:			
Address:					Cell Phone:			
City/State/Zip:			1 1		Carrier (text alert	.)	Att· TMbl · V	/zn •
Gender	Female Ma		<u> </u>		Email:	,	7	
Date of Birth:	T CITICIC IVI	uic	Age	·	Referred By:			
Language:				"	Primary Doctor:			(DC, DO, MD, ND)
Race:					Occupation:			(00, 00, 100, 100)
Nace.					Occupation.	į		
OFFICE USE:					☐ EMAIL REPORT		PAPER REPORT	[BB] [BS] [HFT] [GC] [PC]
			6-9-12 1yr		☐ Email +Audio		Paper Copy \$35	
		Mon Mon	M J J A Wed	Fri	☐ Email Copy \$35 ☐ Ph Consult -20min		RUSH Audio +\$35/rgn	
		111011	1100		FYI:		rtaalo - poorigii	TOTAL \$
LIEAL TILLUSTORY	,	/ f -		()				
HEALTH HISTOR		(reason fo	r your visit	<i>:)</i>				Technicians Notes:
Concerns:								
Condition/Diagno	sis:							
LABS/TESTS:		please list	t type, <mark>resi</mark>	<mark>ults</mark> /attach	reports, month/ye	ar-tl	his condition	
Biopsy, Bone Scan	, EMG,							
AMAS, Blood, PSA	, Saliva							
CT, MRI, Ultrasoun	d, X-ray,							
Thermography, O	ther							
PROVIDERS/THE	RAPIES	plea	se list typ	e and last	date treated for th	is c	ondition:	
DC, Lac, ND		•						
DO, MD								
PROCEDURES:		please list	t reason a	nd month/y	ear if related to th	is c	ondition	
Implants, Root Can	al	•		,				
HOSPITALIZATIO	NS /SURGE	RIES:	olease list	reason an	d month/year if rei	ated	d to condition	
ALLERGIES:		if related t	o this con	dition				
FAMILY HISTORY	•							
Maternal		Arthritis	Cancer	. D	iabetes He	art l	Disease	
Paternal		Arthritis	Cancer	. D	iabetes He	art l	Disease	
SOCIAL HISTORY	:	smoker. a	lcohol. dru	ıas. home	environment			
	•	omenen, c.		.ge,ee				
OCCPATONAL HI	STORY	list daily a	ctivities, e	rgonomics,	., etc.			
		Í						
MEDICATIONS/HO	RMONES:	please inc	lude vacc	inations-ty	pe/series, location	and	d month/year	Technicians Notes:
				,				
SUPPLEMENTS:		multi_vitor	nine A D	B-12, C, D	FK			
SUFFLEINIEN 13:		muiti-vitar	IIIIIS A, D,	D-12, U, D	, L, N			

Patient Name:						Da	Date:		
Plea	se list syr	mptoms, Indicate X =	<u>F</u>requent , <u>I</u> nter	mittent or <u>O</u> ccas	sional and n	nark/# on dia	grams		
SYMPTOMS	Х		ANTERIOR	-GROIN		<u>X</u>	SYMPTOMS		
1 bleeding/bruising 2 infection 3 itching/rash 4 lump 5 numbness 6 pain 7 pressure 8 piercings(s) 9 tattoo (s) 10 11							1 bleeding/bruising 2 infection 3 itching/rash 4 lump 5 numbness 6 pain 7 pressure 8 piercings(s) 9 tattoo (s) 10		
Plea	se list syr	nptoms, Indicate X =	: <u>F</u> requent, <u>I</u> nter	mittent or <u></u> Occas	sional and n	nark/# on dia	grams		
SYMPTOMS	Х	RIGHT		<u>L</u>	<u>EFT</u>	X	SYMPTOMS		
1 bleeding/bruising 2 infection 3 itching/rash 4 lump 5 numbness 6 pain 7 pressure 8 piercings(s) 9 tattoo (s) 10 11							1 bleeding/bruising 2 infection 3 itching/rash 4 lump 5 numbness 6 pain 7 pressure 8 piercings(s) 9 tattoo (s) 10		
REGION	des	cribe symptoms/co	nditions and wh	at makes it wo	rse or bett	er?:	month/year		
							() () () ()		
None R/L Aut □ No changes R/L Che	o Accident	injuries throughout you mo/yr:/_ ssure mo/yr:/ mo/yr:/	ur life? (please circle R/L Parenting R/L Sports/Hobbie R/L Vaccines	mo/yr:/					
OF	FICE US	E:		VITALS			NOTES:		
Board Certified Clin			BP	(normal)				
Dr. Claire H. O'Neill			Pulse	Resp.					
CTT:			Ht.		٥F				
			Wt.	/	′ °C				



Thermography Wellness Center ... peace of mind through safe and early detection.

WHAT IS THERMOGRAPHY? ... Infrared thermal imaging shows subtle and dramatic temperature imaging with thermal and vascular patterns that correlate with various types of pathology.

Medical/Chiropractic Thermography is a diagnostic tool that measures the body's radiant heat emission patterns. The thermal scan provides a visual "heat map" of infrared radiation (IR) in the electromagnetic spectrum from 2-14 μ m

band width. Thermography is not a picture of pain but demonstrates thermal and physiological changes in complex tissues that will result from pain syndrome.

Thermography provides physiological information (what is happening right now) as compared to X-ray, MRI, CT scans which provide anatomical information (where or why it happened). Thermography and interpretation adds a third dimension to the clinical picture

Infrared Breast Thermography is non-invasive, no radiation, no injections, and no compression. It is safe for all ages and conditions: Men, Women, Babies, Teens, Breast Cancer Patients, Survivors, Pregnant-**Nursing Mothers, and Breast Implant Recipients.**

Please tell your families and friends of this "Life Saving Technology"!

HIPAA Notice of Privacy Practices

How We Collect Information About You: Thermography Wellness Center and its staff collect data through a variety of means including but not necessarily limited to letters, phone calls, emails, voice mails, the intake form and any medical information provided.

What We Do with Your Information: Your information is held in strictest confidence. We do not give out, disseminate any information about patients that is confidential, as restricted by law, or has been specifically restricted by a patient/client signed HIPAA consent form.

How We Use Your Information: Information is only used to provide you with health services which may require communication between us, other health care providers and insurance providers necessary to verify your medical information is accurate.

Limited Right to Use Non-Identifying Personal Information from Biographies, Letters, Notes, and Other Sources: Any pictures, stories, letters, biographies, correspondence, or thank you notes sent to us become the exclusive property of TWC. We reserve the right to use non-identifying information about our clients (those who

receive services or goods from us) for resemble will not be compensated for use of this infocontact information, last name, or uniquely	earch, education, training, informormation. Identifying information	ational and marketing purposes. Client (photos, address, phone numbers,	ts					
You may specifically request that NO infor but you must identify any requested restrict identifying information or images will ever	ctions in writing below. We respe	0	-					
☐ TWC <u>may use</u> my non-identifying images for research, education, training, or informational purposes. ☐ TWC <u>may use</u> my written, photo, video and/or audio testimonials for marketing purposes. ☐ TWC <u>may not</u> use my non-identifying images for research, education, or informational purposes.								
Clearly Print Your Name	Patient Signature	Date						
CI II + 077 4 THERMC I	.1 1 11 .	1 6 D: (103/007/0						